

# 8EST 8K H & HJ Function – Key Instructions

## **H** Function description

### Latch operated by:

- · inside knob
- outside key except when blocked by the push button
- · emergency key

# Key is blocked and visual indicator<sup>†</sup> is extended by:

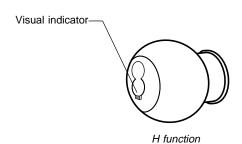
· inside push button

†The visual indicator feature is available on the H function only.

# Key block and push button released by:

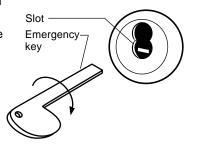
- inside knob
- closing the door

Outside knob is always locked

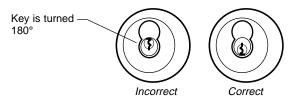


## To use the emergency key

- 1. Remove the core and throw member.
- Insert the blade of the emergency key into the slot.
- 3. Turn the key and retract the latch.



## If you cannot remove the operating key



- 1. Push the inside button.
- 2. Make sure the key is in the correct position.
- 3. Remove the key.

T56070/Rev - 1797182 ER7991-8 Dec 1999

**BEST ACCESS SYSTEMS** 

INDIANAPOLIS, INDIANA



## 8K H & HJ Function—Key Instructions

### **H** Function description

#### Latch operated by:

- · inside knob
- outside key except when blocked by the push button
- emergency key

# Key is blocked and visual indicator<sup>†</sup> is extended by:

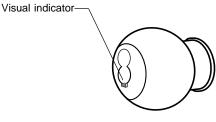
• inside push button

†The visual indicator feature is available on the H function only.

Key block and push button released by:

- · inside knob
- · closing the door

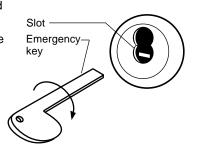
Outside knob is always locked



H function

### To use the emergency key

- 1. Remove the core and throw member.
- Insert the blade of the emergency key into the slot.
- 3. Turn the key and retract the latch.



### If you cannot remove the operating key

Key is turned

| Some of the content of the content

- 1. Push the inside button.
- 2. Make sure the key is in the correct position.
- 3. Remove the key.