Trim & Auxiliary

At Hager Companies, we know all about the importance of adding the finishing touches to your building projects. That's why we're proud to offer more than 200 different trim & auxiliary door hardware products in a variety of designs, sizes, and finishes that not only look great, but also provide long-lasting wear in any application. Whatever you need, from pulls to push plates, protection plates to door edgings, wall and floor stops to flush bolts, coordinators, signage, and much more - Hager trim & auxiliary products give you great looks and proven durability.

HAGER

Table of Contents

General Information	2
Pulls	. 5
Flush Cap Pulls	22
Pull Plates	26
Push Plates	28
Push Bars	32
Push & Pull Bar Sets	35
Door Edgings & Corner Guards	40
Door Protection Plates	42
Wall Stops & Holders	
Roller Stops	48
Floor Stops & Holders	49
Kick Down Door Stops	56
Surface Bolts	57
Flush Bolts & Coordinating Devices	58
Latches & Protection Plates	65
Coat Hooks	69
Pulls - Closet/Pocket/Sliding Door	71
Filler Plates	74
Signage	76
Miscellaneous	81
Residential	85





GENERAL INFORMATION

MANUFACTURING OPTIONS

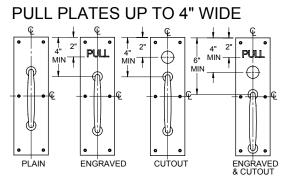
Hager Companies can deliver custom door pulls made to your specifications, or choose from our collection of pull designs. Hager's comprehensive selection of door pull hardware includes standard push/pull bars or multiple push bar combinations with center-to-centers made to order.

PUSH/PULL PLATE DETAILS Standard Grip Positions

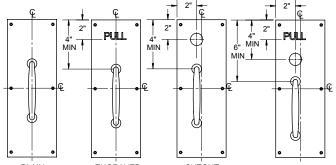
Pulls are centered vertically or lowered when necessary to meet minimum top spacing requirement. Be certain the pull selected will fit on specified plate under these conditions.

Special Pull Positions

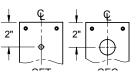
Where pairs of doors are involved and active leaf pull plate is lettered or has a cutout, order pull plate for inactive leaf Grip To Align (WOC). This will ensure horizontal alignment of pull on both plates. Always furnish complete details when ordering non-standard pull positions.







Cut Outs



Standard cutout sizes: Cut for Cylinder (CFC) – 1 1/4'' (32 mm) diameter; Cut for Thumbturn (CFT) – 3/8'' (10 mm) diameter.

cutout option by adding the appropriate suffix (i.e., 30S-CFC).

Standard cutouts are positioned 2" (51 mm) from top of plate where this option has been ordered. Cutouts are centered

on plates up to 4" (102 mm) wide or 2" (51 mm) from edge of plates over 4" (102 mm) wide. The latter are handed with cutouts. Furnish hand of door when ordering. Provide complete details for all non-standard cutouts.

Flush Back Mounting



Pull plates using #3, 4, or 10 pull types can be furnished with a flush back (no projections). Specify code FB, (i.e., 33E-FB). Note: Use thru bolts supplied with mountings for best security.

Back To Back Mounting

Many pulls may be ordered back to back (BTB) and availability will be noted on each particular product page (refer to product page). Specify the correct part number and center-to-center unless already specified.

Handicap Option

Pulls that must meet the 2-1/2'' (64 mm) clearance for ADA requirements are available. Must specify part number with prefix "H" (i.e., H2E). Please refer to each individual part number for availability.

Engraving

Typical engraved lettering is in Helvetica style and colored black. On push or pull plates, standard position is horizontal on a line 2'' (51 mm) from top of plate.





PUSH

CONE

GENERAL INFORMATION

Fasteners

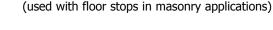
Illustrated below are various types of fasteners that can be furnished by Hager Companies. Please specify type of fastening desired. All types of fastening cannot be used with all items of hardware. If specified method is not possible, we reserve the right to furnish whatever type we feel is best suited for the installation. When used with tempered glass doors, specify thickness of glass and hole diameter. Fasteners are standard for 1-3/4'' doors. Other door thicknesses are optional.



Sex bolt and machine screws (various sizes)



Lead anchor

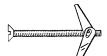




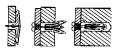
Plastic anchor and full threaded screw (used in drywall or masonry applications)



Lag screw and shield



Toggle bolt (ideal for drywall applications)



Plastic toggle anchor (used with wall stops in drywall applications)

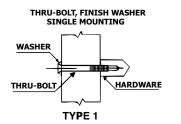


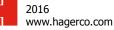
Thru-bolt and finish washer (flat or oval head; size as required)

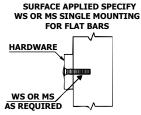
Spanner head machine screws (various sizes furnished at extra charge)

\$

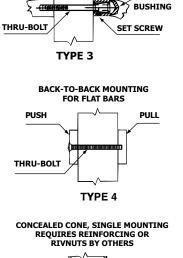
Security torx head machine screws (various sizes furnished at extra charge)







TYPE 2



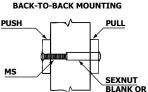
CONCEALED CONE WITH BOLT

BACK-TO-BACK MOUNTING

AND SET SCREW

PULL

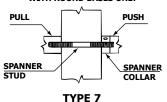
REINFORCING REQUIRED FOR DOOR FACE LESS THAN 1/8" THICK FOR ALUMINUM DOORS, RIVNUTS MAY BE USED WITHOUT REINFORCING TYPE 5 SET SCREW



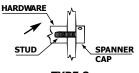
SEX BOLT SETS

TYPE 6 HEAD

CONCEALED SPANNER, COLLAR & STUD BACK-TO-BACK MOUNTING SETS WITH ROUND BASES ONLY







TYPE 8

GENERAL INFORMATION

METAL FINISH SYMBOLS

US & Hager	Description	Base Material	BHMA Symbol
2C	Zinc Plated Steel	Steel	603
3	Bright Brass	Brass	605
4	Satin Brass	Brass	606
5	Satin Brass, Oxidized	Brass/Bronze	609
9	Bright Bronze	Brass/Bronze	611
10	Satin Bronze	Brass/Bronze	612
10B	Antique Bronze, Oiled	Brass/Bronze	613
10R	Matte Lacquer Antique Bronze	Brass/Bronze	-
15	Satin Nickel	Brass/Bronze	619
15A	Satin Nickel Oxidized	Brass/Bronze	620
19	Flat Black Coated	Brass	622
26	Bright Chromium Plated	Brass/Bronze	625
26D	Satin Chromium Plated	Brass/Bronze	626
28	Satin Anodized Aluminum	Aluminum	628
32	Stainless Steel Metal, Bright	300 Series	629
32D	Stainless Steel Metal, Satin	300 Series	630
L2	Duro	-	-
PC	Clear Plastic	-	-
РК	Plastic Laminate - Black	-	-
СО	Plastic Laminate - Chocolate	-	-
PG	Plastic Laminate - Grey	-	-
S1	Sprayed Aluminum	Cast Iron	-
S2	Sprayed Brass	Cast Iron	-
S3	Sprayed Bronze	Cast Iron	-

Note: For any finish not listed in this catalog, or explained above, availability on request.

ANTIMICROBIAL PROTECTION

Hager Companies' full line of US32D stainless steel door pulls, push bars, push plates, and pull plates are available with AgION antimicrobial protection.

Hager uses a powder coat process to apply the antimicrobial treated coating to guarantee durability and protection. Antimicrobial resistance on products is affected by moisture in the air. Silver ions interact with humidity and are released creating a cleaner surface. The suppression of bacteria, mold and fungi is as easy as adding antimicrobial treated coating to your Hager products.

Antimicrobial Vital Stats

- US32D stainless steel
- EPA registered
- NSF approved
- FDA listed for food contact
- Designate your product with: MV3 for Trim & Auxiliary





2G

8

203

2J

10

254


2L

12

305

1L 12 305

PULLS



1		CTC Length	1E	1G	1J	
Modified Half Ro	und Wrought Door Pull	Inches	6	8	10	Γ
Certification:	Meets ANSI A156.6 for J401 Pulls	Millimeters	152	203	254	╀
Base:	1/2" x 1" (13 mm x 25 mm)	Minimeters	152	203	254	L
Projection:	2″ (51 mm)					
Clearance:	1-1/2" (38 mm)					
Door Thickness:	1-3/4" (45 mm) - Standard					
Materials:	Aluminum, brass, bronze, stainless steel					
Finishes:	US3, US4, US10, US10B, US26, US26D, U	US28, US32, US32	D			
Fasteners:	Two (2) 1/4-20 x 2-1/4" FPHMS with finis	sh washers				
Handicap:	• 2-1/2" (64 mm) clearance available on	special orders				
-	 Add prefix "H" to number (i.e., H1E) 					
Options:	 May be combined with a plate to make 	e a pull plate				
	 Other centers on special order 					
Notes:	• For sizes or finishes not listed in this ca	atalog, contact Hag	ger Cus	tomer	Service	2

2		CTC Length	2E	
Rectangular Wro	5	Inches	6	
Certification: Base:	Meets ANSI A156.6 for J401 Pulls 3/8" x 1-1/4" (10 mm x 32 mm)	Millimeters	152	
Projection:	2″ (51 mm)			
Clearance:	1-5/8″ (41 mm)			
Door Thickness:	1-3/4" (45 mm) - Standard			
Materials:	Aluminum, brass, bronze, stainless steel			
Finishes:	US3, US4, US10, US10B, US26, US26D, U	JS28, US32, US32[)	
Fasteners:	Two (2) 1/4-20 x 2-1/4" FPHMS with finis	sh washers		
Handicap:	• 2-1/2" (64 mm) clearance available on	special orders		
	 Add prefix "H" to number (i.e., H2E) 			
Options:	 May be combined with a plate to make 	a pull plate		
	 Other centers on special order 			
Notes:	• For sizes or finishes not listed in this ca	italog, contact Hag	er Cus	to

• Not suitable for back to back mounting

for availability

• For sizes or finishes not listed in this catalog, contact Hager Customer Service for availability

• Not suitable for back to back mounting

(-	1	
			ľ
à	-		

-						
3		CTC Length	3E	3G	3J	3L
Round Wrought		Inches	6	8	10	12
Certification:	Meets ANSI A156.6 for J401 Pulls	Millimeters	152	203	254	305
Base Diameter:	3/4″ (19 mm)	Philineters	152	205	254	505
Projection:	2-1/4" (57 mm)					
Clearance:	1-1/2" (38 mm)					
Door Thickness:	1-3/4" (45 mm) - Standard					
Materials:	Aluminum, brass, bronze, stainless steel					
Finishes:	US3, US4, US10, US10B, US26, US26D, U	JS28, US32, US32I	D			
Fasteners:	Two (2) 1/4-20 x 2-1/4" FPHMS with finis	sh washers				
Handicap:	 2-1/2" (64 mm) clearance available on 	special orders				
	 Add prefix "H" to number (i.e., H3E) 					
Notes:	 For sizes or finishes not listed in this ca for availability 	talog, contact Hag	ger Cus	stomer	Service	2
	 May be combined with a plate to make 	a pull plate				
	 Other centers on special order 					
	 If ordered with tempered glass, specify 	glass thickness a	nd hole	e size		

• Back to back - see model 13

PULLS



4 R

Round Wrought Do	or Pull
Certification:	Meets ANSI A156.6 for J401 Pulls
Base Diameter:	1″ (25 mm)
Projection:	2-3/4" (70 mm)
Clearance:	1-3/4" (45 mm)
Door Thickness:	1-3/4" (45 mm) - Standard
Materials:	Aluminum, brass, bronze, stainless
Finishes:	US3, US4, US10, US10B, US26, US
Fasteners:	Two (2) 1/4-20 x 2-1/4" FPHMS w
Handicap:	 2-1/2" (64 mm) clearance availa
	 Add prefix "H" to number (i.e., H
Notes:	• For sizes or finishes not listed in

CTC Length	4G	4H	4J	4L
Inches	8	9	10	12
Millimeters	203	229	254	305

	2-3/4 (70 mm)
	1-3/4" (45 mm)
ss:	1-3/4" (45 mm) - Standard
	Aluminum, brass, bronze, stainless steel
	US3, US4, US10, US10B, US26, US26D, US28, US32, US32D
	Two (2) 1/4-20 x 2-1/4" FPHMS with finish washers
	 2-1/2" (64 mm) clearance available on special orders
	 Add prefix "H" to number (i.e., H4E)
	• For sizes or finishes not listed in this catalog, contact Hager Customer Service for availability
	 May be combined with a plate to make a pull plate

- Other centers on special order
- If ordered with tempered glass, specify glass thickness and hole size
- Back to back see model 13

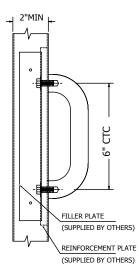


P4E

Security Pull Certification: Base: Projection: Clearance: CTC Length: Material: Finish: Fasteners: Notes:

Meets ANSI A156.6 for J401 Pulls 1" (25 mm) diameter 2-1/4" (57 mm) 1-1/4" (32 mm) 6" (152 mm) Stainless steel US32D Two (2) 3/8-16 x 1-1/4" "NYLOC" hex head cap screws • For metal doors

• Requires reinforcing plate with an access plate and Torx screws for door edge





T4E Security Pull

Base:

Certification:

Projection:

Clearance:

Material: Finish:

Fasteners:

Door Thickness: CTC Length:

Meets ANSI A156.6 for J401 Pulls 1" (25 mm) diameter 2-1/4" (57 mm) 1-1/4" (32 mm) 1-3/4" (45 mm) - Standard 6" (152 mm) Stainless steel US32D Two (2) 1/4-20 x 2-1/4" FTXMS with finish washers







5D

Round Wrought Door Pull Certifi

Certification:	Meets ANSI A156.6 for J401 Pulls
Base Diameter:	5/8″ (16 mm)
Projection:	2-1/8" (54 mm)
Clearance:	1-1/2" (38 mm)
CTC Length:	5-1/2" (140 mm)
Door Thickness:	1-3/4" (45 mm) - Standard
Materials:	Aluminum, brass, bronze, stainless steel
Finishes:	US3, US4, US10, US10B, US26, US26D, US28, US32, US32D
Fasteners:	Two (2) 1/4-20 x 2-1/4" FPHMS with finish washers
Handicap:	 2-1/2" (64 mm) clearance available on special orders
	 Add prefix "H" to number (i.e., H5D)
Notes:	• For sizes or finishes not listed in this catalog, contact Hager Customer Service for availability
	a May be combined with a plate to make a pull plate

- May be combined with a plate to make a pull plate
- If ordered with tempered glass, specify glass thickness and hole size
- Not suitable for back to back mounting



5N Cast Pull

Certification: O/A Height: Base: Projection: Clearance: CTC Length: Door Thickness: Materials: Finishes: Fasteners: Options: Notes:

Meets ANSI A156.6 for J401 Pulls 6-1/8" (156 mm)
5/8" x 1-3/16" (16 mm x 30 mm)
2" (51 mm)
1-1/2" (38 mm)
5-1/2" (140 mm)
1-3/4" (45 mm) - Standard
Aluminum, brass, bronze, stainless steel
US3, US4, US10, US10B, US26, US26D, US28, US32D
Two (2) 1/4-20 x 2-1/4" FPHMS with finish washers
May be combined with a plate to make a pull plate
Not suitable for back to back mounting



6N Cast Pull

Certification: O/A Height: Base Diameter: Projection: Clearance: CTC Length: Door Thickness: Materials: Finishes: Fasteners: Options: Notes:

Meets ANSI A156.6 for J401 Pulls 6-1/2" (165 mm) 1" (25 mm) 1-7/8" (48 mm) 1-3/8" (35 mm) 5-1/2" (140 mm) 1-3/4" (45 mm) - Standard Aluminum, brass, bronze, stainless steel US3, US4, US10, US10B, US26, US26D, US28, US32D Two (2) 1/4-20 x 2-1/4" FPHMS with finish washers May be combined with a plate to make a pull plate Not suitable for back to back mounting







7N Cast Pull

Certification: O/A Height: Base Diameter: Projection: Clearance: CTC Length: Door Thickness: Materials: Finishes: Fasteners: Options: Notes: Meets ANSI A156.6 for J401 Pulls 7-1/2" (190 mm) 2" (51 mm) 1-7/8" (48 mm) 1-3/8" (35 mm) 5-1/2" (140 mm) 1-3/4" (45 mm) - Standard Aluminum, brass, bronze US3, US4, US10, US10B, US26, US26D, US28 Two (2) 1/4-20 x 2-1/4" FPHMS with finish washers May be combined with a plate to make a pull plate Not suitable for back to back mounting



8N Cast Pull

Cast Pull Certification: O/A Height: Base Diameter: Projection: Clearance: CTC Length: Materials: Finishes: Fasteners: Notes:

Meets ANSI A156.6 for J401 Pulls 7-1/2" (190 mm) 2" (51 mm) 1-7/8" (48 mm) 1-3/8" (35 mm) 5-1/2" (140 mm) Aluminum, brass, bronze US3, US4, US10, US10B, US26, US26D, US28 Six (6) #8 x 1" OPHWS Not suitable for back to back mounting

(00	
(

P8N Cast Pull

Certification: O/A Height: Base: Projection: Clearance: CTC Length: Materials: Finishes: Fasteners: Options: Notes:

Meets ANSI A156.6 for J401 Pulls 8 - 3/4" (222 mm) 1-1/2" x 1-5/8" (38 mm x 41 mm) 2-1/4" (57 mm) 1-9/16" (40 mm) 7-3/4" (197 mm) Brass US4, US26D Two (2) 3/8-16 x 3/4" FPHMS Security Torx screws available Not suitable for back to back mounting







9		CTC Length	9E	9G	9]	9L
Oval Wrought D	oor Pull	Inches	6	8	10	12
Certification:	Meets ANSI A156.6 for J401 Pulls					
Base:	1/2" x 3/4" (13 mm x 19 mm)	Millimeters	152	203	254	305
Projection:	2" (51 mm)					
Clearance:	1-1/2" (38 mm)					
Door Thickness:	1-3/4" (45 mm) - Standard					
Materials:	ls: Brass, bronze, stainless steel					
Finishes:	US3, US4, US10, US10B, US26, US26D, US32, US32D					
Fasteners:	Two (2) 1/4-20 x 2-1/4" FPHMS with finish washers					
Handicap:	Handicap: • 2-1/2" (64 mm) clearance available on special orders					
·	• Add prefix "H" to number (i.e., H9E)					
Options:						
•	Other centers on special order					
Notes:	• For sizes or finishes not listed in this for availability	catalog, contact H	lager Cus	stomer	Service	ż

Not suitable for back to back mounting

Service for availability • Back to back - see model 20

10				
Round Pull		CTC Length	10L	10Q
Certification:	Meets ANSI A156.6 for J401 Pulls	Inches	12	18
Base Diameter:	1-1/4″ (32 mm)	Millimeters	305	457
Projection:	3″ (76 mm)			
Clearance:	1-3/4" (45 mm)			
Door Thickness:	1-3/4" (45 mm) - Standard			
Materials:	Aluminum, brass, bronze, stainless steel			
Finishes:	US3, US4, US10, US10B, US26, US26D, US28, US32	2, US32D		
Fasteners:	Two (2) 5/16-18 FPHMS with finish washers			
Handicap:	 2-1/2" (64 mm) clearance available on special or 	lers		
	 Add prefix "H" to number (i.e., H10L) 			
Options:	 May be combined with a plate to make a pull plat 	e		
	Other centers on special order			
	• If ordered with tempered glass, specify glass thic	kness and hole size	2	
Notes:	• For sizes or finishes not listed in this catalog, con	tact Hager Custom	er	



11	
Roi	ın/

		CIC Length IIE IIG IIJ	11L							
	Round Offset Pu	Inches 6 8 10 1	12							
	Certification:	Meets ANSI A156.6 for J402 Pulls	305							
	Base Diameter:	3/4" (19 mm)								
	Projection:	2-1/2″ (64 mm)								
	Offset:	2-1/2" (64 mm); 90° Standard								
	Clearance:	1-3/4" (45 mm)								
	Door Thickness:	1-3/4" (45 mm) - Standard								
	Materials:	s: Aluminum, brass, bronze, stainless steel								
	Finishes:	US3, US4, US10, US10B, US26, US26D, US28, US32, US32D								
	Fasteners:	Two (2) 5/16-18 x 2-1/4" FPHMS with finish washers								
	Handicap:	 2-1/2" (64 mm) clearance available on special orders 								
		 Add prefix "H" to number (i.e., H11E) 								
	Options:	 For 45° offset, add prefix "X" to number (i.e., X11E) 								
		Other centers available on special orders								
		 If ordered with tempered glass, specify glass thickness and hole size 								
	Notes:	• For sizes or finishes not listed in this catalog, contact Hager Customer Service								
2016		for availability								
2016 www.hager	co. com	Back to back - see model 21								
www.nayer										

PULLS



12

Round Offset Pull		Inches	8	10	12
Certification:	Meets ANSI A156.6 for J402 Pulls		-	-	305
Base Diameter:	1″ (25 mm)	Millimeters	203	254	305
Projection:	2-3/4″ (70 mm)				
Offset:	3" (76 mm); 90° Standard				
Clearance:	1-3/4" (45 mm)				
Door Thickness:	1-3/4" (45 mm) - Standard				
Materials:	Aluminum, brass, bronze, stainless steel				
Finishes:	US3, US4, US10, US10B, US26, US26D, US28, US32, US32D				
Fasteners:	Two (2) 5/16-18 x 2-1/4" FPHMS with finish washers				
Handicap: • 2-1/2" (64 mm) clearance available on special orders					
·	• Add prefix "H" to number (i.e., H12G)				
Options:	• For 45° offset, add prefix "X" to number (i.e.,)	(12G)			
·	Other centers available on special orders	7			
	• If ordered with tempered glass, specify glass the	ickness and hole s	size		
Notes: For sizes or finishes not listed in this catalog, contact Hager Cu				vice	
	for availability				



13

		CTC Lengui	
Round Wrought Door Push/Pull Set		Inches	
Certification:	Meets ANSI A156.6 for J401 Pulls		•
Base Diameter:	3/4″ (19 mm)	Millimeters	
Projection:	2-1/4" (57 mm)		
Clearance:	1-1/2" (38 mm)		
Door Thickness: 1-3/4" (45 mm) - 2-1/8" (54 mm) Standard			
Materials:	Aluminum, brass, bronze, stainless steel		
Finishes:	US3, US4, US10, US10B, US26, US26D, US	28, US32, US32D	
Notes:	 Type 7 mounting - Standard 		
	 Consists of two (2) pulls back to back 		

CTC Length	13E	13G	13J	13L
Inches	6	8	10	12
Millimeters	152	203	254	305

14G

203

8

14H

9

229

14J

10

254

14L

12

305

CTC Length

12G

12J

12L

for availability

• For sizes or finishes not listed in this catalog, contact Hager Customer Service

• Supplied with two (2) 1/4" dia. threaded studs, spanner collar, and spanner wrench

CTC Length

Inches



14

Round Wrought Do	or Push/Pull Set
Certification:	Meets ANSI A156.6
Base Diameter:	1″ (25 mm)
Projection:	2-3/4" (70 mm)
Clearance:	1-3/4" (45 mm)
Door Thickness:	1-3/4" (45 mm) - 2
Materials:	Aluminum, brass, b
Finishes:	US3, US4, US10, U
Notes:	Type 7 mounting

Meets ANSI A156.6 for J401 Pulls Millimeters 1" (25 mm) 2-3/4" (70 mm) 1-3/4" (45 mm) 1-3/4" (45 mm) - 2-1/8" (54 mm) Standard Aluminum, brass, bronze, stainless steel US3, US4, US10, US10B, US26, US26D, US28, US32, US32D • Type 7 mounting - Standard

- Consists of two (2) pulls back to back
- For sizes or finishes not listed in this catalog, contact Hager Customer Service for availability
- Supplied with two (2) 1/4" dia. threaded studs, spanner collar, and spanner wrench







19N Cast Pull

Certification: O/A Height: Base Diameter: Projection: CTC Length: Materials: Finishes: Fasteners: Notes: Clearance: Meets ANSI A156.6 for J401 Pulls 9" (229 mm) 1-1/2" (38 mm) 3-1/8" (79 mm) 6-3/16" (132 mm) Brass US3, US10, US10B, US26, US26D Four (4) #8 x 1" OPHWS Suitable for back to back mounting with sex nuts by special quotation 1-11/16" (43 mm)

20

Round Push/Pu	CTC Length	20L	20Q		
Certification:	Meets ANSI A156.6 for J401 Pulls	Inches	12	18	
Base Diameter:	1-1/4" (32 mm)				
Projection:	3″ (76 mm)	Millimeters	305	457	
Clearance:	1-3/4" (45 mm)				
Door Thickness:	1-3/4" (45 mm) - 2-1/8" (54 mm) Standard				
Materials:	Materials: Brass, bronze, stainless steel				
Finishes:	US3, US4, US10, US10B, US26, US26D, US28, US3	32, US32D			
Notes:	• Type 7 mounting - Standard				
	• Consists of two (2) pulls back to back				

- Consists of two (2) pulls back to back
 For sizes or finishes not listed in this catalog, contact Hager Customer Service for availability
- Supplied with two (2) 5/16" dia. threaded studs, spanner collar, and spanner wrench

9

20N Cast Pull

Certification: O/A Height: Base Diameter: Projection: CTC Length: Door Thickness: Material: Finishes: Fasteners: Clearance: Meets ANSI A156.6 for J401 Pulls 9" (229 mm) 1-1/2" (38 mm) 3-1/8" (79 mm) 5-7/32" (132.5 mm) 1-3/4" - Standard Brass US3, US10, US10B, US26, US26D Two (2) 1/4 - 20 x 2-3/16" undercut FPHMS with finish washers 1-11/16" (43 mm)



21 Round Offset Push/Pull Set

Certification: Base Diameter: Projection: Clearance: Offset: Door Thickness: Materials: Finishes: Notes:

CTC Length	21E	21G	21J	21L
Inches	6	8	10	12
Millimeters	152	203	254	305

3/4″ (19 mm)	Millimeters	
2-1/2" (64 mm)		
1-3/4" (45 mm)		
2-1/2" (64); 90° - Standard		
1-3/4" (45 mm) - 2-1/8" (54 mm) Standa	rd	
Aluminum, brass, bronze, stainless steel		
US3, US4, US10, US10B, US26, US26D, U	IS28, US32, US32[)
 Type 7 mounting - Standard 		
 Consists of two (2) pulls back to back 		
 Available with 45 degree offset 		

Meets ANSI A156.6 for J402 Pulls

- For sizes or finishes not listed in this catalog, contact Hager Customer Service for availability
- Supplied with two (2) 1/4" dia.threaded studs, spanner collar, and spanner wrench







22

Round Offset Push/Pull Set Certification: Base Diameter: Projection: Clearance: Door Thickness: Offset: Materials: Finishes: Notes:

Inches Meets ANSI A156.6 for J402 Pulls Millimeters 1" (25 mm) 2-3/4" (70 mm) 1-3/4" (45 mm) 1-3/4" (45 mm) - 2-1/18" (54 mm) Standard 3" (76 mm); 90° standard Aluminum, brass, bronze, stainless steel US3, US4, US10, US10B, US26, US26D, US28, US32, US32D • Type 7 mounting - Standard • Consists of two (2) pulls back to back

- Available with 45 degree offset
- For sizes or finishes not listed in this catalog, contact Hager Customer Service for availability
- Supplied with two (2) 1/4" dia. threaded studs, spanner collar, and spanner wrench

CTC Length

22G

203

8

22J

10

254

22L


12

305



23Q Round Offset Pull Certification: Meets ANSI A156.6 for J402 Offset Pulls Base Diameter: 1-1/4" (32 mm) 3" (76 mm) Projection: Clearance: 1-3/4" (45 mm) Offset: 3-3/4" (96 mm); 90° Standard Door Thickness: 1-3/4" (45 mm) - Standard CTC Length: 18" (457 mm) Materials: Aluminum, brass, bronze, stainless steel Finishes: US3, US4, US10, US10B, US26, US26D, US28, US32, US32D Fasteners: 5/16-18 x 2-1/4" FPHMS with finish washers • 2-1/2" (64 mm) clearance available on special orders Handicap: • Add prefix "H" to number (i.e., H23Q) For 45° offset, substitute "X" for first digit (i.e., X23Q) Options: Notes: • If ordered with tempered glass, specify glass thickness and hole size

• For sizes or finishes not listed in this catalog, contact Hager Customer Service for availability



240

Round Offset Push/Pull Set

Certification:	Meets ANSI A156.6 for J402 Offset Pulls
Base Diameter:	1-1/4" (32 mm)
Projection:	3" (76 mm)
Clearance:	1-3/4" (45 mm)
Offset:	3-3/4" (95 mm); 90° standard
Door Thickness:	1-3/4" (45 mm) - 2-1/18" (54 mm) Standard
CTC Length:	18" (457 mm)
Materials:	Aluminum, brass, bronze, stainless steel
Finishes:	US3, US4, US10, US10B, US26, US26D, US28, US32, US32D
Notes:	• Type 7 mounting - Standard
	Consists of two (2) pulls back to back
	Available with 45 degree offset
	• For sizes or finishes not listed in this catalog, contact Hager Customer Service
	for availability

• Supplied with two (2) 5/16" dia. threaded studs, spanner collar, and spanner wrench







910P | 910B Offset Mounting Vertical Pull

Unset Mounting Vertical Pull	
Pull Diameter:	1-1/4″ (32 mm)
O/A Length:	36″ (914 mm), 72″ (1829 mm)
CTC Lengths:	20″ (508 mm), 56″ (1422 mm)
Materials:	Aluminum, brass, bronze, stainless steel tubing
Finishes:	US3, US4, US10, US10B, US15A, US26, US26D, US28, US32D
Fasteners:	Two (2) 3/8-16 FPHMS with finish washers
Notes:	 910B is same as 910P with fasteners for back to back mounting
	• For sizes or finishes not listed in this catalog, contact Hager Customer Service
	for availability
Clearance:	1-1/2" (38 mm)
Projection:	2-3/4″ (70 mm)
Offset:	1-5/8" (41 mm)

915P | 915B Straight Mounting Vertical Pull P

Pull Diameter: O/A Length: CTC Lengths:	1-1/4" (32 mm) 36" (914 mm), 72" (1829 mm) 20" (508 mm), 56" (1422 mm)
Materials:	Aluminum, brass, bronze, stainless steel tubing
Finishes: Fasteners:	US3, US4, US10, US10B, US15A, US26, US26D, US28, US32D Two (2) 3/8-16 FPHMS w/ finish washers
Notes:	 915B is same as 915P with fasteners for back to back mounting For sizes or finishes not listed in this catalog, contact Hager Customer Service for availability
36" and 20"	
Clearance:	2″ (51 mm)
Projection:	3-1/4" (83 mm)
72" and 56" Clearance:	1-1/2" (38 mm)
Projection:	2-3/4" (70 mm)







920P | 920B C-Shaped Pull

C-Shapeu Pull	
Base Diameter:	1″ (25 mm)
Clearance:	1-3/4" (45 mm)
Projection:	2-1/4″ (57 mm)
CTC Length:	8-1/2″ (217 mm)
Materials:	Aluminum, brass, bronze, stainless steel
Finishes:	US3, US4, US10, US10B, US15A, US26, US26D, US28, US32D
Fasteners:	Two (2) 3/8-16 FPHMS with finish washers
Notes:	 920B is pair of 920P with fasteners for back to back mounting
	 For sizes or finishes not listed in this catalog, contact Hager Customer Service for availability



921P | 921B C-Shaped Pull

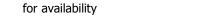
Clearance: Offset: Projection: CTC Length: Materials: Finishes: Fasteners: Notes:

Pull Diameter: Projection: CTC Lengths: Clearance: Materials: Finishes: Fasteners: Notes:

1-1/2" (38 mm) 8-1/2" (216 mm) 2-1/8" (54 mm) 17-1/2" (446 mm) Brass, bronze, stainless steel US3, US4, US10, US10B, US15A, US26, US26D, US32D Two (2) 3/8-16 FPHMS with finish washers • 921B is pair of 921P with fasteners for back to back mounting • For sizes or finishes not listed in this catalog, contact Hager Customer Service for availability

922P | 922B **C-Shaped Pull - Continuous**

0	ontinuous		
	1″ (25 mm)		
	2-1/2″ (64 mm)		
	10" (254 mm), 12" (305 mm)		
	1-1/2" (38 mm)		
	Aluminum, brass, bronze, stainless steel		
	US3, US4, US10, US10B, US15A, US26, US26D, US28, US32D		
	Two (2) 3/8-16 FPHMS with finish washers		
	 922B is pair of 922P with fasteners for back to back mounting 		
	• For sizes or finishes not listed in this catalog, contact Hager Customer Service		





923P | 923B

Notes:

C-Shaped Pull - Flanged Pull Diameter: 1" (25 mm) Projection: 2-3/4" (70 mm) CTC Lengths: 10" (254 mm), 12" (305 mm) 1-3/4" (44 mm) 3/4" (19 mm) Clearance: Base Diameter: Aluminum, brass, bronze, stainless steel Materials: Finishes: US3, US4, US10, US10B, US15A, US26, US26D, US28, US32D Fasteners: Two (2) 3/8-16 FPHMS with finish washers • 923B is pair of 923P with fasteners for back to back mounting • For sizes or finishes not listed in this catalog, contact Hager Customer Service for availability







924P | 924B

C-Shaped Pull	
Projection:	2-1/2" (64 mm)
CTC Length:	14″ (356 mm)
Clearance:	1-1/2" (38 mm)
Offset:	6-1/2" (165 mm)
Materials:	Brass, bronze, stainless steel
Finishes:	US3, US4, US10B, US15A, US26, US26D, US32D
Fasteners:	Two (2) 3/8-16 FPHMS with finish washers
Notes:	 924B is pair of 924P with fasteners for back to back mounting
	• For sizes or finishes not listed in this catalog, contact Hager Customer Service
	for availability



925P | 925B C-Shaped Pull

c Shapeu Full	
Pull Diameter:	1-1/4″ (32 mm)
CTC Lengths:	6-1/2" (165 mm), 8-1/2" (217 mm), 12-1/2" (318 mm)
Materials:	Aluminum, brass, bronze, stainless steel
Finishes:	US3, US4, US10B, US15A, US26, US26D, US28, US32D
Fasteners:	Two (2) 3/8-16 FPHMS with finish washers
Notes:	 925B is pair of 925P with fasteners for back to back mounting
	 For sizes or finishes not listed in this catalog, contact Hager Customer Service for availability



926P | 926B Curved Pull

Base Diameter:	1-1/4" (32 mm)
Projection:	3″ (76 mm)
Clearance:	1-13/16" (46 mm)
Offset:	5-9/32" (134 mm)
Pull Diameter:	1-3/16" (30 mm)
CTC Length:	12" (305 mm)
Materials:	Brass, bronze
Finishes:	US3, US4, US10, US10B
Fasteners:	Two (2) 3/8-16 FPHMS with finish washers
Notes:	 926B is pair of 926P with fasteners for back to back mounting
	• For sizes or finishes not listed in this catalog, contact Hager Customer Service

for availability



930P | 930B 90° Pull

90° Pull	
Projection:	3″ (76 mm)
Clearance:	1-3/4" (45 mm)
CTC Lengths:	14-5/32" - 16-31/32" (360 mm - 431 mm)
Materials:	Aluminum, brass, bronze, stainless steel
Finishes:	US3, US4, US10B, US15A, US26, US26D, US28, US32D
Fasteners:	Two (2) 3/8-16 FPHMS with finish washers
Notes:	 930B is pair of 930P with fasteners for back to back mounting
	 For sizes or finishes not listed in this catalog, contact Hager Customer Service for availability







932P	9326
S-Shano	d Dull

5-Snapeu Pull
Projection:
Clearance:
Pull Diameter:
Fasteners:
CTC Length:
Materials:
Finishes:
Fasteners:
Notes:

3″ (76 mm)
2" (51 mm)
1″ (25 mm)
Two (2) 3/8-16 FPHMS w/ finish washers
30″ (762 mm)
Aluminum, brass, bronze, stainless steel
US3, US4, US10B, US15A, US26, US26D, US28, US32D
Two (2) 3/8-16 FPHMS with finish washers
 932B is pair of 932P with fasteners for back to back mounting
 Specify handing when ordering
• For sizes or finishes not listed in this catalog, contact Hager Customer S

Service for availability



933P | 933B Colonial St

Colonial Style Pull	
Projection:	2-3/16" (56 mm)
Clearance:	1-3/16" (30 mm)
Pull Diameter:	1″ (25 mm)
Base Diameter:	15/16″ (24 mm)
CTC Length:	6" (152 mm)
Materials:	Brass and bronze
Finishes:	US3, US4, US10B, US26
Fasteners:	Two (2) 3/8-16 FPHMS with finish washers
Notes:	933B is pair of 933P with fasteners for back to back mounting



934P | 934B **Offset Pull**

Projection:

Clearance:

CTC Lengths:

Materials:

Finishes: Fasteners:

Notes:

3-1/8" (80 mm) 1-7/8" (48 mm) 1-1/4" (32 mm) Pull Diameter: Base Diameter: 1″ (25 mm) 12" (305 mm), 16" (406 mm), 18" (457 mm) Aluminum, brass, bronze, stainless steel US3, US4, US10B, US15A, US26, US26D, US28, US32D Two (2) 3/8-16 FPHMS with finish washers 934B is pair of 934P with fasteners for back to back mounting



960P | 960B Square Tip Pull

O/A Height:

Clearance: Projection: CTC Length:

Materials:

Fasteners:

Finishes:

Notes:

Base Diameter:

Pull Diameter:

16" (406 mm) 1-1/4" (32 mm) 1" (25 mm) 1-3/4" (45 mm) 3-1/4" (83 mm) 12" (305 mm) Brass, bronze US3, US4, US10B, US15A, US26, US26D Two (2) 3/8-16 FPHMS w/ finish washers • 960B is pair of 960P with fasteners for back to back mounting • For sizes or finishes not listed in this catalog, contact Hager Customer Service for availability







961P | 961B Steeple Tip Pull

O/A Height: Base Diameter: Pull Diameter: Clearance: Projection: CTC Length: Materials: Finishes: Fasteners: Notes:

16-5/16" (414 mm)
2" (51 mm)
1″ (25 mm)
1-3/4" (45 mm)
3″ (76 mm)
12" (305 mm)
Brass, bronze
US3, US4, US10B, US15A, US26, US26D
Two (2) 3/8-16 FPHMS with finish washers
 961B is pair of 961P with fasteners for back to back mounting
• For sizes or finishes not listed in this catalog, contact Hager Customer Service

for availability



962P

Acorn Tip Pull	
O/A Height	16-5/1
Base Diameter:	2″ (51
Pull Diameter:	1″ (25
Projection:	3″ (76
Clearance:	1-7/8″
CTC Length:	12" (3
Materials:	Brass,
Finishes:	US3, L
Fasteners:	Two (2
Notes:	For siz
	for ava

16" (414 mm) mm) mm) mm) (48 mm) 805 mm) bronze US4, US10B, US15A, US26, US26D 2) 3/8-16 FPHMS with finish washers zes or finishes not listed in this catalog, contact Hager Customer Service ailability



963P

Acorn Pull - Offset O/A Height: 16-5/16" (414 mm) Pull Diameter: 1" (25 mm) Projection: 2-3/4" (70 mm) 12" (304 mm), 16" (406 mm), 18" (457 mm), 24" (610 mm), 30" (762 mm) CTC Lengths: Materials: Cast brass, bronze Finishes: US3, US4, US10B, US15A, US26, US26D Two (2) 3/8-16 FPHMS with finish washers Fasteners: Notes: For sizes or finishes not listed in this catalog, contact Hager Customer Service for availability



967P **Curved Pull** O/A Height:

Projection: Clearance: CTC Length:

Materials:

Fasteners:

Finishes:

Notes:

20-1/2" (520 mm) 5-9/16" (141 mm) 3-9/16" (90 mm) 16" (406 mm) Brass, bronze US3, US4, US10B, US15A, US26, US26D Two (2) 3/8-16 FPHMS with finish washers For sizes or finishes not listed in this catalog, contact Hager Customer Service for availability

PULLS



970P Custom Push/Pull Set

•••••••••••••••••••••••••••••••••••••••	
Base Diameter:	1″ (25 mm)
Pull Projection:	3″ (76 mm)
Pull Clearance:	2″ (51 mm)
CTC Length:	13-1/4″ (337 mm)
Push Projection:	2-3/4" (70 mm)
Push Clearance:	1-3/4" (45 mm)
CTC Length:	34" (864 mm) or to suit door dimension
Materials:	Brass, bronze, stainless steel
Finishes:	US3, US4, US10, US10B, US15A, US26, US26D, US32D
Fasteners:	3/8 x 16 Type 3 mounting, concealed cone with 3/8 x 16
	Type 2 thru bolts and finish washer
Notes:	• Pull or push bar can be ordered separately by quotation only
	• Push bar radius can be custom made so the radius points in the
	downward direction

• For sizes or finishes not listed in this catalog, contact Hager Customer Service for availability

974P | 974B Door Pull

Projection: CTC Length:

Materials:

Finishes:

Notes:

Fasteners:

2-1/2" (64 mm)
12" (304 mm), 18" (457 mm), 24" (610 mm), 30" (762 mm),
36" (914 mm), 48" (1219 mm)
Brass, bronze, stainless steel
US3, US4, US10B, US26, US26D, US32D
Two (2) 3/8-16 FPHMS with finish washers
974B is pair of 974P with fasteners for back to back mounting
For sizes or finishes not listed in this catalog, contact Hager

Customer Service for availability

975P | 975B Vertical Pull

Projection:	2-3/4″ (70 mm)
O/A Length:	36" (914 mm), 72" (1829 mm)
CTC Length:	20" (508 mm), 56" (1422 mm)
Pull Diameter:	1″ (25 mm)
Materials:	Brass, bronze, stainless steel
Finishes:	US3, US4, US10, US10B, US15A, US26, US26D, US32D
Fasteners:	Two (2) 3/8-16 FPHMS with finish washers
Notes:	• 975B is pair of 975P with fasteners for back to back mounting
	• For sizes or finishes not listed in this catalog, contact Hager
	Customer Consider for any lightlike

 For sizes or finishes not listed in this catalog, co Customer Service for availability







976P | 976B Door P

Door Pull - Offset	
O/A Height:	29-1/2" (750 mm)
Base Diameter:	1-1/4″ (32 mm)
Pull Diameter:	1-1/4″ (32 mm)
Projection:	5-3/8" (137 mm)
Clearance:	4-1/8" (105 mm)
Offset:	1-3/4" (45 mm)
CTC Length:	19-13/16" (503 mm)
Materials:	Stainless steel
Finish:	US32D
Fasteners:	Two (2) 3/8-16 FPHMS with finish washers
Notes:	 976B is pair of 976P with fasteners for back to back mounting
	• For sizes or finishes not listed in this catalog, contact Hager Customer Service for availability

980P | 980B

Segment Shape - Straight		
CTC Length:	9" (229 mm), 12" (305 mm), 18" (457 mm), 24" (610 mm)	
Materials:	Brass, bronze, stainless steel	
Finishes:	US3, US4, US10B, US15A, US26, US26D, US32D	
Fasteners:	Two (2) 3/8-16 FPHMS with finish washers	
Notes:	 980B is pair of 980P with fasteners for back to back mounting 	
	• For sizes or finishes not listed in this catalog, contact Hager Customer Service	

for availability

1-5/16" (33 mm) 3-1/8" (79 mm)

1-13/16" (46 mm)

981P | 981B

Segment Shape - Off	set

Projection:	2-3/8" (60 mm)
CTC Length:	9" (229 mm), 12" (305 mm), 18" (457 mm), 24" (610 mm)
Materials:	Brass, bronze, stainless steel
Finishes:	US3, US4, US10B, US15A, US26, US26D, US32D
Fasteners:	Two (2) 3/8-16 FPHMS with finish washers
Notes:	 981B is pair of 981P with fasteners for back to back mounting
	• For sizes or finishes not listed in this catalog, contact Hager Customer Service for availability



Base Diameter: Projection: Clearance: CTC Length: Materials: Finishes: Fasteners: Notes:

Straight Pull

- 20" (508 mm) Brass, bronze, stainless steel US3, US4, US10B, US15A, US26, US26D, US32D Two (2) 3/8-16 FPHMS with finish washers • 982B is pair of 982P with fasteners for back to back mounting • For sizes or finishes not listed in this catalog, contact Hager Customer Service for availability







983P | 983B Curved Pull

O/A Height: Base Diameter: Projection: Clearance: CTC Length: Materials: Finishes: Fasteners: Notes:

21-1/4" (540 mm)
1-1/4" (32 mm)
3-1/8" (79 mm)
1-7/8″ (48 mm)
20″ (508 mm)
Brass, bronze, stainless steel
US3, US4, US10B, US15A, US26, US26D, US32D
Two (2) 3/8-16 FPHMS with finish washers
 983B is pair of 983P with fasteners for back to back mounting
 Specify handing when ordering
• For sizes or finishes not listed in this catalog, contact Hager Customer Service

for availability

1	ľ			
	1	1	6	
	1	þ		
1	ſ			

984P | 984B **Curved Pull**

Projection: CTC Lengths: Materials: Finishes: Fasteners: Notes:

	3″ (76 mm)
:	12" (305 mm), 20" (508 mm)
	Brass, bronze, stainless steel
	US3, US4, US10B, US15A, US26, US32, US32D
	Two (2) 3/8-16 FPHMS with finish washers
	 984B is pair of 984P with fasteners for back to back mounting
	• For sizes or finishes not listed in this catalog, contact Hager Customer Service
	for availability

985P | 985B Curved Pull

Curved Pull	
O/A Height:	14″ (356 mm)
Base Diameter:	2″ (51 mm)
Projection:	3" (76 mm)
Clearance:	1-9/16″ (40 mm)
Offset:	1-5/8″ (41 mm)
CTC Length:	12″ (305 mm)
Materials:	Brass, bronze, stainless steel
Finishes:	US3, US4, US10B, US15A, US26, US26D, US32D
Fasteners:	Two (2) 3/8-16 FPHMS with finish washers
Notes:	 985B is pair of 985P with fasteners for back to back mounting
	• For sizes or finishes not listed in this catalog, contact Hager Customer Service

for availability

for availability



986P | 986B **Curved Pull**

O/A Height: Pull Diameter: Base Diameter: Projection: Clearance: Offset: CTC Length: Materials: Finishes: Fasteners: Notes:

22" (559 mm) 1-1/4" (32 mm) 2" (51 mm) 2 (31 mm) 3-7/8" (99 mm) 2-5/8" (67 mm) 3" (76 mm) 20" (508 mm) Brass, bronze, stainless steel US3, US4, US10B, US15A, US26, US26D, US32 Two (2) 3/8-16 FPHMS with finish washers • 986B is pair of 986P with fasteners for back to back mounting • For sizes or finishes not listed in this catalog, contact Hager Customer Service







987P | 987B Do

Double Curved Pu	
Base Diameter:	1-1/4" (32 mm)
Projection:	3″ (76 mm)
Clearance:	2″ (51 mm)
CTC Length:	20″ (508 mm)
Materials:	Brass, bronze, stainless steel
Finishes:	US3, US4, US10B, US15A, US26, US26D, US32D
Fasteners:	Two (2) 3/8-16 FPHMS with finish washers
Notes:	 987B is pair of 987P with fasteners for back to back mounting
	• For sizes or finishes not listed in this catalog, contact Hager Customer Service
	for availability



988P | 988B Offset Pull

Oliset Full	
Projection:	3″ (76 mm)
CTC Length:	24″ (610 mm)
Materials:	Brass, bronze, stainless steel
Finishes:	US3, US26, US32D
Fasteners:	Two (2) 3/8-16 FPHMS with finish washers
Notes:	 988B is pair of 988P with fasteners for back to back mounting
	 For sizes or finishes not listed in this catalog, contact Hager Customer Service for availability



990P | 990B

18º Pull

18º Pull	
Pull Diameter:	1″ (25 mm)
Projection:	2-3/4″ (70 mm)
Clearance:	1-3/4″ (45 mm)
CTC Length:	24" (610 mm)
Materials:	Brass, bronze, stainless steel
Finishes:	US3, US4, US10B, US15A, US26, US26D, US32D
Fasteners:	Two (2) 3/8-16 FPHMS with finish washers
Notes:	 990B is pair of 990P with fasteners for back to back mounting
	 Specify handing when ordering

• For sizes or finishes not listed in this catalog, contact Hager Customer Service for availability



FLUSH CUP PULLS



15C

Heavy Duty Flush Cup Pull

Certification: Description: Face: Projection: Opening: Cup Clearance: Materials: Finishes: Fasteners:

Meets ANSI A156.6 for J403 Pulls Cup welded to face plate 3-1/2" x 5" (89 mm x 127 mm) 1/8" (3.2 mm) 1-3/4" x 3-1/16" (44 mm x 78 mm) 3/4" (19 mm) Stainless steel US32D Four (4) #6 x 5/8" OPHWS



15N **Flush Cup Pull**

Certification: Description: Face: Projection: Opening: Cup Clearance: Materials: Finishes: Fasteners:

Meets ANSI A156.6 for J403 Pulls Cup welded to face plate 3-1/2" x 5" (89 mm x 127 mm) 1/8" (3.2 mm) 1-3/4" x 3-1/16" (44 mm x 78 mm) 3/4" (19 mm) Aluminum, brass, bronze, stainless steel US3, US4, US10, US10B, US26, US26D, US28, US32D Four (4) #6 x 5/8" OPHWS



15P

Face:

Notes:

Heavy Duty Security Flush Cup Pull

Certification: Description: Face: Projection: Opening: Cup Clearance: Materials: Finishes: Fasteners: Notes:

Meets ANSI A156.6 for J403 Pulls Cup welded to face plate and welded studs for security torx thru-bolt mounting 3-1/2" x 5" (89 mm x 127 mm) 1/8" (3.2 mm) 1-3/4" x 3-1/16" (44 mm x 78 mm) 3/4" (19 mm) Stainless steel US32D Two (2) 6-32 x 1-1/2" FPHMS (Security Torx) For use on 1-3/4" (44 mm) doors



15S Light Duty Flush Cup Pull

Certification: Meets ANSI A156.6 for J403 Pulls Description: Concealed mounting by screws within the recessed cup (similar to 16N or 17N) 3-1/2" x 5" (89 mm x 127 mm) Projection: 1/8" (3.2 mm) 1-3/4" x 3-1/16" (44 mm x 78 mm) Opening: Cup Clearance: 3/4" (19 mm) Materials: Aluminum, brass, bronze, stainless steel Finishes: US3, US4, US10, US10B, US26, US26D, US28, US32D Fasteners: Two (2) #6 x 5/8" PPHWS Fasteners concealed in cup





FLUSH CUP PULLS



Light Duty Flush Cup Pull

Certification: Face: Projection: Opening: Cup Clearance: Materials: Finishes: Fasteners: Notes:

16N

Meets ANSI A156.6 for J403 Pulls 1-15/16" x 3" (49 mm x 76 mm) 1/16" (1.5 mm) 27/32" x 2-3/8" (22 mm x 60 mm) 5/8" (16 mm) Brass US3, US4, US10, US10B, US26, US26D Two (2) #8 x 3/4" OPHWS Fasteners concealed in cup



16R

Finger Pull Plate Certification: Face: Projection: Opening: Cup Clearance: Materials: Finishes: Fasteners:

Meets ANSI A156.6 for combination J301 Pull Plate and J403 Pulls 4" x 16" (102 mm x 406 mm) .050" (1.3 mm) 1-3/4" x 3-1/16" (44 x 78 mm) 13/16" (21 mm) Aluminum, brass, bronze, stainless steel US3, US4, US10, US10B, US26, US26D, US28, US32, US32D Ten (10) #6 x 5/8" OPHWS



17N **Light Duty Flush Cup Pull**

Meets ANSI A156.6 for J403 Pulls Certification: 2-1/2" x 3-31/32" (64 mm x 101 mm) 3/32" (2.4 mm) Projection: 1-11/32" x 3-13/32" (34 mm x 87 mm) Openina: Cup Clearance: 5/8" (16 mm) Materials: Brass Finishes: US3, US4, US10, US10B, US26, US26D Two (2) #8 x 13/16" OPHWS Fasteners: Fasteners concealed in cup



25B

Notes:

Face:

Security Flush Pull Set

Certification: Face: Opening: Projection: Cup Clearance: Door Thickness: Materials: Finishes: Fasteners: Notes:

Meets ANSI A156.6 for J403 Pulls 3-1/2" x 5" (89 mm x 127 mm) 1-3/4" x 3-1/16" (45 mm x 78 mm) 3/16" (5 mm) 3/4" (19 mm) 1-3/4" (45 mm) - Standard Stainless steel US32D Two (2) 6-32 x 1-1/2" FPHMS (Security Torx) Security pull thru-bolted to a 15P pull



FLUSH CUP PULLS



25C

Heavy Duty Flush Pull Set

Certification:Meets ANFace: $3-1/2" \times 12$ Opening: $1-3/4" \times 12$ Projection:1/8" (3 mCup Clearance:3/4" (19Door Thickness:1-3/4" (4Materials:StainlessFinishes:US32DFasteners:Two (2) 6Notes:Consists 6

Meets ANSI A156.6 for J403 Pulls 3-1/2" x 5" (89 mm x 127 mm) 1-3/4" x 3-1/16" (45 mm x 78 mm) 1/8" (3 mm) 3/4" (19 mm) 1-3/4" (45 mm) - Standard Stainless steel US32D Two (2) 6-32 OPHMS sex nuts and bolts Consists of two (2) 15C pulls mounted back to back



25N Flush Pull Set

Certification: Face: Opening: Projection: Cup clearance: Door Thickness: Materials: Finishes: Fasteners: Notes:

Meets ANSI A156.6 for J403 Pulls 3-1/2" x 5" (89 mm x 127 mm) 1-3/4" x 3-1/16" (45 mm x 78 mm) 1/8" (3 mm) 3/4" (19 mm) 1-3/4" (45 mm) - Standard Aluminum, brass, bronze, stainless steel US3, US4, US10, US10B, US26, US26D, US28, US32D Two (2) 6-32 OPHMS sex nuts and bolts Consists of two (2) 15N pulls mounted back to back



25P Security Finger Push/Pull Plate Set

Certification: Face: Projection: Opening: Cup Clearance: Materials: Finishes: Fasteners: Notes:

Meets ANSI A156.6 for combination J301 Push Plate and J403 Flush Pull 4" x 16" (102 mm x 406 mm) 1/8" (3.2 mm) 1-3/4" x 3-1/16" (44 mm x 78 mm) 13/16" (21 mm) Stainless steel US32D Six (6) 8-32 x 3/4" FPHMS (Security Torx) with sex nuts and bolts Consists of a 15 pull cup welded to a 100T push plate (Mounted in back to back fashion)



26N Security Finger Pull Certification:

Face:

Projection:

Cup Clearance:

Opening:

Materials:

Finishes:

Notes:

Fasteners:

Meets ANSI A156.6 for J403 Pulls 4" x 5" (102 mm x 127 mm) 1/8" (3.2 mm) 1-5/8" x 3" (41 mm x 76 mm) 13/16" (21 mm) Brass, stainless steel US4, US26D, US32D Four (4) 1/4-20 x 3/4" Undercut FPHMS (Security Torx) Cup welded to face





FLUSH CUP PULLS



27N **Security Flush Cup Pull**

Meets ANSI A156.6 for J403 Pulls
5″ x 5″ (127 mm x 127 mm)
3/8″ (9.5 mm)
3" x 3-1/2" (76 mm x 89 mm)
7/8″ (22 mm)
Stainless steel
US32D
Four (4) 10-24 FPHMS (Security Torx) sex nuts and bolts
(compatible with 1-3/4" doors only)
ADA Compliant
 Not available for back to back mounting



27P **Security Flush Cup Pull**

Security Hush Cu	5 Full
Certification:	Meets ANSI A156.6 for J403 Pulls
Face:	5″ x 5″ (127 mm x 127 mm)
Projection:	3/8″ (9.5 mm)
Opening:	3" x 3-1/2" (76 mm x 89 mm)
Cup Clearance:	7/8″ (22 mm)
Materials:	Stainless steel
Finishes:	US32D
Fasteners:	Four (4) 1/4-20 x 3/4" Undercut FPHMS (Security Torx)
Notes:	ADA Compliant
	 Not available for back to back mounting



PULL PLATES



30, 40, 50 Series Pull Plate

Gauge: 0.050" (1 Certification: Meets AN

0.050" (1.3 mm) Meets ANSI A156.6 for J405 Pull Plate



Materials:

Standard Sizes:

Pull Plate Gauge: Certification:

80, 90, 100 Series

0.125" (3.2 mm) Meets ANSI A156.6 for J407 Pull Plate



A30, A40, A50 Series Pull Plate Gauge: 0.062" (1.6 m

0.062" (1.6 mm) Meets ANSI A156.6 for J405 Pull Plate

Fasteners: Finishes:

Notes:

3" x 12" (76 mm x 305 mm), 3-1/2" x 15" (89 mm x 381 mm), 4" x 16" (102 mm x 406 mm), 6" x 16" (152 mm x 406 mm)*, 8" x 16" (203 mm x 406 mm)* - *(size not available for 50 and A50 Series) Six (6) #6 x 5/8 OPH tapping screws US3, US4, US10, US10B, US26, US26D, US28, US32, US32D and diamond tread – available for the A30 in US26 only

Aluminum, brass, bronze, stainless steel

• For sizes or finishes not listed in this catalog, contact Hager Customer Service for availability

• Plate only - does not include pull

How To Order: 1) Identifiy plate (ex: 30 Series)

2) Add pull (ex.: 3G)3) Add to order (ex: 33G)

	Pull Plate Chart									
		30, 40, 50 Serie	S	A3	A30, A40, A50 Series			80, 90, 100 Series		
Pull	Square Corner	Radius Corner	Rounded Corner	Square Corner	Radius Corner	Rounded Corner	Square Corner	Radius Corner	Rounded Bevel	
				Pull	Plate Part Nur	nber				
1E	31E	41E	51E	A31E	A41E	A51E	81E	91E	101E	
1G	31G	41G	51G	A31G	A41G	A51G	81G	91G	101G	
1J	31J	41J	51J	A31J	A41J	A51J	81J	91J	101J	
1L	31L	41L	51L	A31L	A41L	A51L	81L	91L	101L	
2E	32E	42E	52E	A32E	A42E	A52E	82E	92E	102E	
2G	32G	42G	52G	A32G	A42G	A52G	82G	92G	102G	
2J	32J	42J	52J	A32J	A42J	A52J	82J	92J	102J	
2L	32L	42L	52L	A32L	A42L	A52L	82L	92L	102L	
3E	33E	43E	53E	A33E	A43E	A53E	83E	93E	103E	
3G	33G	43G	53G	A33G	A43G	A53G	83G	93G	103G	
3J	33J	43J	53J	A33J	A43J	A53J	83J	93J	103J	
3L	33L	43L	53L	A33L	A43L	A53L	83L	93L	103L	
4G	34G	44G	54G	A34G	A44G	A54G	84G	94G	104G	
4]	34J	44J	54J	A34J	A44J	A54J	84J	94J	104J	
4L	34L	44L	54L	A34L	A44L	A54L	84L	94L	104L	
5D	35D	45D	55D	A35D	A45D	A55D	85D	95D	105D	
5N	35N	45N	55N	A35N	A45N	A55N	85N	95N	105N	
6N	36N	46N	56N	A36N	A46N	A56N	86N	96N	106N	
9E	39E	49E	59E	A39E	A49E	A59E	89E	99E	109E	
9G	39G	49G	59G	A39G	A49G	A59G	89G	99G	109G	
9]	39J	49J	59J	A39J	A49J	A59J	89J	99J	109J	
9L	39L	49L	59L	A39L	A49L	A59L	89L	99L	109L	





PULL PLATES



313L

Antivandal Trim with Latchguard

Certification:	Meets ANSI A156.6 for J401 Pull and ANSI A156.6 for J407 Pull Plate
Size:	7-13/32" x 11" (188 mm x 280 mm)
Height:	11″ (280 mm)
Projection:	1-7/8" (48 mm)
Clearance:	1-5/8" (41 mm)
Door Thickness:	1-3/4" – 2" (45 mm - 51 mm)
Materials:	11 gauge stainless steel
Finishes:	US32D
Fasteners:	1/4-20 FPHMS with finish washers - Standard
Options:	• Cylinder cutout available - 1-1/4" (32 mm) diameter standard for exit device use
·	and 1-1/2" (38 mm) diameter standard for mortise lock use
	Plastisol grip available
Notes:	 For use with most mortise locks on out-swinging doors
	 For use with many exit devices (thru bolts directly to device)
	Cylinders must be ordered separately
	• When mounting trim to a Hager exit device, cylinder collar (2-649-0137) must
	be purchased to ensure proper installation (see instructions for more detail)


• When mounting trim to a Hager exit device, a 7/16" (11 mm) tall cylinder collar must be purchased when using a 1-1/4" - 1-3/8" (32 mm - 35 mm) long rim cylinder (see instructions for more detail)



313S

3133	
Antivandal Trim	
Certification:	Meets ANSI A156.6 for J401 Pull and ANSI A156.6 for J407 Pull Plate
Size:	6-11/32" x 11" (161 mm x 280 mm)
Height:	11″ (280 mm)
Projection:	1-7/8" (48 mm)
Clearance:	1-5/8" (41 mm)
Door Thickness:	1-3/4" – 2" (45 mm - 51 mm)
Materials:	11 gauge stainless steel
Finishes:	US32D
Fasteners:	1/4-20 FPHMS with finish washers - Standard
Options:	• Cylinder cutout available - 1-1/4" (32 mm) diameter standard for exit device use
	and 1-1/2" (38 mm) diameter standard for mortise lock use
	Plastisol grip available
Notes:	 For use with most mortise locks on in-swinging and out-swinging doors
	 For use with many exit devices (thru bolts directly to device)
	 Cylinders must be ordered separately
	• When mounting trim to a Hager exit device, cylinder collar (2-649-0137) must

- When mounting trim to a Hager exit device, cylinder collar (2-649-0137) must be purchased to ensure proper installation (see instructions for more detail)
- When mounting trim to a Hager exit device, a 7/16" (11 mm) tall cylinder collar must be purchased when using a 1-1/4" - 1-3/8" (32 mm - 35 mm) long rim cylinder (see instructions for more detail)



PUSH PLATES



30S | A30S

303 A303	
Square Corner - I	Aquare Corner - Beveled Push Plateiertification:Meets ANSI A156.6 for J301 Push Plateiauge:• 30S - 0.050" (1.3 mm)• A30S - 0.062" (1.6 mm)Iaterials:Aluminum, brass, bronze, stainless steelinishes:US3, US4, US10, US10B, US26, US26D, US28, US32, US32Dasteners:Six (6) #6 x 5/8" OPH tapping screws
Certification:	Meets ANSI A156.6 for J301 Push Plate
Gauge:	• 30S - 0.050" (1.3 mm)
	• A30S - 0.062" (1.6 mm)
Materials:	Aluminum, brass, bronze, stainless steel
Finishes:	US3, US4, US10, US10B, US26, US26D, US28, US32, US32D
Fasteners:	Six (6) #6 x 5/8" OPH tapping screws
Options:	May be ordered cut for cylinder (CFC) or engraved "PUSH"
Notes:	For sizes or finishes not listed in this catalog, contact Hager Customer Service
	for availability

Available in Size	S				
Inches	3 x 12	3-1/2 x 15	4 x 16	6 x 16	8 x 16
Millimeters	76 x 305	89 x 38	102 x 406	152 x 406	203 x 406



40R | A40R

Radius Corner - No	on-Beveled Push Plate
Certification:	Meets ANSI A156.6 for J301 Push Plate
Gauge:	• 40R - 0.050" (1.3 mm)
	• A40R - 0.062" (1.6 mm)
Materials:	Aluminum, brass, bronze, stainless steel
Finishes:	US3, US4, US10, US10B, US26, US26D, US28, US32, US32D
Fasteners:	Six (6) #6 x 5/8" OPH tapping screws
Options:	May be ordered cut for cylinder (CFC) or engraved "PUSH"
Notes:	For sizes or finishes not listed in this catalog, contact Hager Customer Service for availability

	Available in Size	in Sizes				
	Inches	3 x 12	3-1/2 x 15	4 x 16	6 x 16	8 x 16
[Millimeters	76 x 305	89 x 38	102 x 406	152 x 406	203 x 406



50T A50T Round Corner - No	n-Beveled Push Plate
Certification:	Meets ANSI A156.6 for J301 Push Plate
Gauge:	• 50T - 0.050" (1.3 mm)
	• A50T - 0.062" (1.6 mm)
Materials:	Aluminum, brass, bronze, stainless steel
Finishes:	US3, US4, US10, US10B, US26, US26D, US28, US32, US32D
Fasteners:	Six (6) #6 x 5/8" OPH tapping screws
Options:	May be ordered cut for cylinder (CFC) or engraved "PUSH"
Notes:	For sizes or finishes not listed in this catalog, contact Hager Customer Service for availability

Available in Sizes					
Inches	3 x 12	3-1/2 x 15	4 x 16		
Millimeters	76 x 305	89 x 38	102 x 406		





PUSH PLATES



60S Square Corner - Beveled Push Plate Meets ANSI A156.6 for J304 Push Plate Certification: 0.125" (3.2 mm) Gauge: Plastic laminate Materials: Finishes: PG - Grey, PK - Black, CO - Brown Fasteners: Six (6) #6 x 5/8" OPH tapping screws May be ordered cut for cylinder (CFC) or engraved "PUSH" Options: For sizes or finishes not listed in this catalog, contact Hager Customer Service Notes: for availability

Available in Sizes					
Inches	3 x 12	3-1/2 x 15	4 x 16	6 x 16	8 x 16
Millimeters	76 x 305	89 x 38	102 x 406	152 x 406	203 x 406



70S

Square Corner - Beveled Push Plate

Square corner	Develed Fush Flate
Certification:	Meets ANSI A156.6 for J304 Push Plate
Gauge:	0.125″ (3.2 mm)
Materials:	Clear plastic laminate
Finishes:	PC - Clear
Fasteners:	Six (6) #6 x 5/8" OPH tapping screws
Options:	May be ordered cut for cylinder (CFC) or engraved "PUSH"
Notes:	For sizes or finishes not listed in this catalog, contact Hager Customer Service for availability

Available in Sizes						
	Inches	3 x 12	3-1/2 x 15	4 x 16	6 x 16	8 x 16
	Millimeters	76 x 305	89 x 38	102 x 406	152 x 406	203 x 406



80S

Square Corner - Beveled Push Plate

Square corner	
Certification:	Meets ANSI A156.6 for J304 Push Plate
Gauge:	0.125″ (3.2 mm)
Materials:	Aluminum, brass, bronze, stainless steel
Finishes:	US3, US4, US10, US10B, US26, US26D, US28, US32, US32D
Fasteners:	Six (6) #6 x 5/8" OPH tapping screws
Options:	May be ordered cut for cylinder (CFC) or engraved "PUSH"
Notes:	For sizes or finishes not listed in this catalog, contact Hager Customer Service for availability
	for availability

Available in Sizes					
Inches	3 x 12	3-1/2 x 15	4 x 16	6 x 16	8 x 16
Millimeters	76 x 305	89 x 38	102 x 406	152 x 406	203 x 406



PUSH PLATES



90R Radius Corner - Non-Beveled Push Plate

Radius corner	
Certification:	Meets ANSI A156.6 for J304 Push Plate
Gauge:	0.125″ (3.2 mm)
Materials:	Aluminum, brass, bronze, stainless steel
Finishes:	US3, US4, US10, US10B, US26, US26D, US28, US32, US32D
Fasteners:	Six (6) #6 x 5/8" OPH tapping screws
Options:	May be ordered cut for cylinder (CFC) or engraved "PUSH"
Notes:	For sizes or finishes not listed in this catalog, contact Hager Customer Service
	for availability

Available in Sizes						
	Inches	3 x 12	3-1/2 x 15	4 x 16	6 x 16	8 x 16
	Millimeters	76 x 305	89 x 38	102 x 406	152 x 406	203 x 406



100T Square Corner - Rounded Bevel Top and Bottom Push Plate Meets ANSI A156.6 for J304 Push Plate Certification: Gauge: 0.125" (3.2 mm) Materials: Aluminum, brass, bronze, stainless steel Finishes: US3, US4, US10, US10B, US26, US26D, US28, US32, US32D Six (6) #6 x 5/8" OPH tapping screws Fasteners: May be ordered cut for cylinder (CFC) or engraved "PUSH" Options: For sizes or finishes not listed in this catalog, contact Hager Customer Service Notes: for availability

Available in Sizes					
Inches	3 x 12	3-1/2 x 15	4 x 16	6 x 16	8 x 16
Millimeters	76 x 305	89 x 38	102 x 406	152 x 406	203 x 406



110S

Half	Circle	Push	Plate
	- ·		

Certification:	Meets ANSI A156.6 for J301 Push Plate
Plate:	8" x 16" (203 mm x 406 mm)
Gauge:	0.050″ (1.3 mm)
Materials:	Aluminum, brass, bronze, stainless steel
Finishes:	US3, US4, US10B, US26, US26D, US28, US32, US32D
Fasteners:	Six (6) #6 x 5/8" OPH tapping screws
Options:	May be ordered cut for cylinder (CFC) or engraved "PUSH"
Notes:	For sizes or finishes not listed in this catalog, contact Hager Customer Service
	for availability





PUSH PLATES



120L Pull Plate with Lip - Non-Beveled

Certification:	Meets ANSI A156.6 for J303 Plate
Plate:	3-1/2" x 16" (89 mm x 406 mm)
Lip Projection:	1-1/8" (29 mm)
Gauge:	0.125″ (3.2 mm)
Materials:	Aluminum, brass, bronze, stainless steel
Finishes:	US3, US4, US10, US10B, US26, US26D, US28, US32, US32D
Fasteners:	Six (6) #6 x 5/8" OPH tapping screws
Options:	Other sizes available, please specify
	 May be ordered cut for cylinder (CFC) or engraved
Notes:	For sizes or finishes not listed in this catalog, contact Hager Customer Service
	for availability



121L Cylind

Cylinder Pull - Beveled		
Plate:	2" x 3-3/4" (51 mm x 95 mm)	
Lip Projection:	1-1/8" (29 mm)	
Cylinder Cutout:	1-1/4" (32 mm) diameter	
Gauge:	0.125″ (3.2 mm)	
Materials:	Aluminum, brass, bronze, stainless steel	
Finishes:	US3, US4, US10, US10B, US26, US26D, US28, US32, US32D	
Fasteners:	Attached by lock cylinder	
Notes:	 1/4"-20 x 3/8" stud installed on reverse side to eliminate twisting 	
	 For sizes or finishes not listed in this catalog, contact Hager Customer Service for availability 	



122L

Security Pull/Push Plate Set - Beveled

Certification:	Meets ANSI A156.6 for combination J304 Push Plate and J303 Flush Pull
Push Plate:	4″ x 16″ (102 mm x 406 mm)
Pull Plate:	4" x 9-1/4" (102 mm x 235 mm)
Lip Projection:	2-1/8″ (54 mm)
Gauge:	0.125" (3.2 mm)
Materials:	Stainless steel
Finishes:	US32D
Fasteners:	Four (4) 8-32 FPHMS (Security Torx) sex nuts and bolts
	Two (2) 8-32 x 1/2" FPHMS (Security Torx)
Notes:	For sizes or finishes not listed in this catalog, contact Hager Customer Service
	for availability



PUSH BARS



125S Bent Push Bar

Certification: Bar Size: Projection: Base Plate: Materials: Finishes: Fasteners:

Meets ANSI A156.6 for J501 Push Bar 3/8" x 1-1/4" (10 mm x 32 mm) 2-1/8" (54 mm) 1" x 3" (25 mm x 76 mm) Aluminum, brass, bronze, stainless steel US3, US4, US10, US10B, US28, US32, US32D Two (2) #8 x 3/4" FPH tapping screws and one (1) 1/4 - 20 OPHMS May be ordered with thru bolts in place of surface screws



126S Push Bar

Options:

Certification: Bar Size: Projection: Base Plate: Materials: Finishes: Fasteners: Options:

Meets ANSI A156.6 for J501 Push Bar 3/8" x 1-1/4" (10 mm x 32 mm) 2-1/8" (54 mm) 1" x 3" (25 mm x 76 mm) Aluminum, brass, bronze, stainless steel US3, US4, US10, US10B, US28, US32, US32D Four (4) #8 x 3/4" FPH tapping screws May be ordered with thru bolts in place of surface screws



127S

Push Bar Certification: Bar Size:

Finishes:

Options:

Meets ANSI A156.6 for J501 Push Bar 3/8" x 1-1/4" (10 mm x 32 mm) Projection: 3/4" (19 mm) Base Plate: 1-1/4" x 1-1/4" (32 mm x 32 mm) Materials: Aluminum, brass, bronze, stainless steel US3, US4, US10, US10B, US28, US32, US32D Fasteners: Two (2) 1/4-20 FPHMS May be ordered with thru bolts in place of surface screws



128P Wide Push Bar

Certification:

Bar Size: Projection: Base Plate: Materials: Finishes: Fasteners:

Meets ANSI A156.6 for J501 Push Bar 3/8" x 3" (10 mm x 76 mm) 2-1/8" (54 mm) 1-1/2" x 4-1/2" (38 mm x 114 mm) Aluminum, brass, bronze, stainless steel US3, US4, US10, US10B, US26, US26D, US28, US32, US32D Eight (8) #8 x 3/4" FPH tapping screws





PUSH BARS



128S Wide Push Bar

Certification: Bar Size: Projection: Base Plate: Door Thickness: Materials: Finishes: Fasteners: Notes: Meets ANSI A156.6 for J501 Push Bar 3/8" x 3" (10 mm x 76 mm) 2" (51 mm) 1-1/2" x 4-1/2" (38 mm x 114 mm) 1-3/4" (45 mm) - Standard Aluminum, brass, bronze, stainless steel US3, US4, US10, US10B, US26, US26D, US28, US32, US32D Two (2) 1/4 - 20 x 2-1/4" FPHMS with finish washers 128S is same as 128P, but without base plates



129P

Wide Push Bar Certification: Bar Size: Projection: Base Plate: Materials: Finishes: Fasteners: Options:

Meets ANSI A156.6 for J501 Push Bar 3/8" x 3" (10 mm x 76 mm) 3/4" (19 mm) 1" x 3" (25 mm x 76 mm) Aluminum, brass, bronze, stainless steel US3, US4, US10, US10B, US28, US32, US32D Two (2) 1/4-20 x 1-1/4" FPHMS • May be ordered with thru bolts in place of surface screws • #14 Flat head wood screws available on special order



130S

Round Push Bar

Certification: Bar Stock: Projection: Door Thickness: Materials: Finishes: Fasteners: Options: Meets ANSI A156.6 for J501 Push Bar 1" (25 mm) 2-1/2" (64 mm) 1-3/4" (45 mm) - Standard Aluminum, brass, bronze, stainless steel US3, US4, US10, US10B, US28, US32, US32D Two (2) 1/4-20 x 20 x 2-1/4" FPHMS with finish washers May be ordered with Type 5 concealed mountings at extra charge



131S Round Push Bar

Certification: Bar Stock: Projection: Base Diameter: Door Thickness: Materials: Finishes: Fasteners: Options:

Meets ANSI A156.6 for J501 Push Bar 1" (25 mm) 2-5/8" (67 mm) 2" (51 mm) 1-3/4" (45 mm) - Standard Aluminum, brass, bronze, stainless steel US3, US4, US10, US10B, US28, US32, US32D Two (2) 1/4-20 x 2-1/4" FPHMS with finish washers May be ordered with Type 5 concealed mountings at extra charge



PUSH BARS



133S Round Push Bar

Certification:Meets ANSI A156.6 for J501 Push BarBar Stock:3/4" (19 mm)Projection:2-1/4" (57 mm)Door Thickness:1-3/4" (45 mm) - StandardMaterials:Aluminum, brass, bronze, stainless steelFinishes:US3, US4, US10, US10B, US28, US32, US32DFasteners:Two (2) 1/4 - 20 x 2-1/4" FPHMS with finish washers



Round Push Bar

134S

Certification: Meets ANSI A156.6 for J501 Push Bar Bar Stock: 3/4" (19 mm) Projection: 2-3/8" (60 mm) 1-1/4" (32 mm) Base Diameter: 1-3/4" (45 mm) - Standard Door Thickness: Aluminum, brass, bronze, stainless steel Materials: Finishes: US3, US4, US10, US10B, US28, US32, US32D Two (2) 1/4 - 20 x 2-1/4" FPHMS with finish washers Fasteners: Options: May be ordered with Type 5 concealed mountings at extra charge



136S

Round Push BarCertification:Meets ANSI A156.6 for J501 Push BarBar Stock:1-1/4" (32 mm)Projection:3" (76 mm)Door Thickness:1-3/4" (45 mm) - StandardMaterials:Aluminum, brass, bronze, stainless steelFinishes:US3, US4, US10, US10B, US28, US32, US32DFastenersTwo (2) 5/16 - 18 x 2-1/4" FPHMS with finish washers

May be ordered with Type 5 concealed mountings at extra charge



137S Round Push Bar

Options:

Certification: Meets ANSI A156.6 for J501 Push Bar 1-1/4" (32 mm) Bar Stock: 3-1/8" (79 mm) Projection: 2" (51 mm) Base Diameter: 1-3/4" (45 mm) - Standard Door Thickness: Aluminum, brass, bronze, stainless steel Materials: Finishes: US3, US4, US10, US10B, US28, US32, US32D Fasteners: Two (2) 5/16 - 18 x 2-1/4" FPHMS with finish washers Options: May be ordered with Type 5 concealed mountings at extra charge





PUSH & PULL BAR SETS



138P

Round Push/Pull Set

Certification: Bar Stock: Projection: Materials: Finishes: Fasteners: Meets ANSI A156.6 for J504 Bar Sets 1" (25 mm) 2-1/2" (64 mm) Aluminum, brass, bronze, stainless steel US3, US4, US10, US10B, US28, US32, US32D Two (2) 1/4-20 Type 3 concealed cone



139P Round Push/Pull Set

Certification: Bar Stock: Projection: Materials: Finishes: Fasteners: Meets ANSI A156.6 for J504 Bar Sets 3/4" (19 mm) 2-1/4" (60 mm) Aluminum, brass, bronze, stainless steel US3, US4, US10, US10B, US28, US32, US32D Two (2) 1/4-20 Type 3 concealed cone



140P

Round Push/Pull Set

Certification: Bar Stock: Projection: Materials: Finishes: Fasteners: Meets ANSI A156.6 for J504 Bar Sets 1-1/4" (32 mm) 3" (76 mm) Aluminum, brass, bronze, stainless steel US3, US4, US10, US10B, US28, US32, US32D Two (2) 5/16-18 Type 3 concealed cone



150D | 150V | 150B Round Push/Pull Set*

Round Push/Pull Set*		
Certification:	Meets ANSI A156.6 for J504 Bar Sets	
Bar Stock:	3/4″ (19 mm)	
Projection:	2-1/4″ (57 mm)	
Pull CTC:	8″ (203 mm)	
Materials:	Aluminum, brass, bronze, stainless steel	
Finishes:	US3, US4, US10, US10B, US28, US32, US32D	

*

D = **Standard Fastening** - One (1) 3/8-16 Type 7 spanner collar connection between push bar and pull plus two (2) 1/4-20 Type 1 connections for other ends of push bar and pull.

V = Fully Concealed Fastening - One (1) 3/8-16 Type 7 spanner collar connection between push bar and pull plus two (2) 1/4-20 Type 5 connections for ends of push bar and pull.

B = **Tempered Glass Fastening** - One (1) 3/8-16 Type 7 spanner collar connection between push bar and pull plus two (2) 1/4-20 Type 8 connections for ends of push bar and pull plus gaskets that separate metal parts from glass.





PUSH & PULL BAR SETS



151D | 151V | 151B Round Push/Pull Set*

Round Push/Pull Set*		
Certification:	Meets ANSI A156.6 for J504 Bar Sets	
Bar Stock:	3/4″ (19 mm)	
Projection:	2-1/4″ (57 mm)	
Pull CTC:	10″ (254 mm)	
Materials:	Aluminum, brass, bronze, stainless steel	
Finishes:	US3, US4, US10, US10B, US28, US32, US32D	



152D | 152V | 152B

Round Push/Pull Set*

Certification:	Meets ANSI A156.6 for J504 Bar Sets
Bar Stock:	3/4″ (19 mm)
Projection:	2-1/4″ (57 mm)
Pull CTC:	12″ (305 mm)
Materials:	Aluminum, brass, bronze, stainless steel
Finishes:	US3, US4, US10, US10B, US28, US32, US32D



153D | 153V | 153B

Round Push/Pull Set* Certification: Me

Certification:	Meets ANSI A156.6 for J504 Bar Sets
Bar Stock:	1″ (25 mm)
Projection:	2-1/2" (64 mm)
Pull CTC:	10″ (254 mm)
Materials:	Aluminum, brass, bronze, stainless steel
Finishes:	US3, US4, US10, US10B, US28, US32, US32D



154D | 154V | 154B

Round Push/Pull Set*		
Meets ANSI A156.6 for J504 Bar Sets		
1″ (25 mm)		
2-1/2" (64 mm)		
12″ (305 mm)		
Aluminum, brass, bronze, stainless steel		
US3, US4, US10, US10B, US28, US32, US32D		

*

D = **Standard Fastening** - One (1) 3/8-16 Type 7 spanner collar connection between push bar and pull plus two (2) 1/4-20 Type 1 connections for other ends of push bar and pull.

V = Fully Concealed Fastening - One (1) 3/8-16 Type 7 spanner collar connection between push bar and pull plus two (2) 1/4-20 Type 5 connections for ends of push bar and pull.

B = **Tempered Glass Fastening** - One (1) 3/8-16 Type 7 spanner collar connection between push bar and pull plus two (2) 1/4-20 Type 8 connections for ends of push bar and pull plus gaskets that separate metal parts from glass.





PUSH & PULL BAR SETS



155D | 155V | 155B Rou

Bar Stock:

Pull CTC:

Finishes: Options:

Offset: Materials:

Notes:

Round Push/Pull Set*				
Certification:	Meets ANSI A156.6 for J504 Bar Sets			
Bar Stock:	1″ (25 mm)			
Projection:	2-1/2″ (64 mm)			
Pull CTC:	18" (457 mm)			
Materials:	Aluminum, brass, bronze, stainless steel			
Finishes:	US3, US4, US10, US10B, US28, US32, US32D			



156D | 156V | 156B

Round Push/Pull Set* Certification: Meets ANSI A156.6 for J505 Bar Sets 3/4" (19 mm) diameter 2-1/2" (64 mm) Pull Bar Projection: Push Bar Projection: 2-1/4" (57 mm) 8" (203 mm) 2-1/2" (64 mm), 90° Standard Aluminum, brass, bronze, stainless steel US3, US4, US10, US10B, US28, US32, US32D For 45° offset pull, add prefix "X" (i.e., X156D) to number Non-reversible; specify handing

157D | 157V | 157B

Round Push/Pull Set*

Certification: Meets ANSI A156.6 for J505 Bar Sets Bar Stock: 3/4" (19 mm) diameter 2-1/2" (64 mm) Pull Bar Projection: Push Bar Projection: 2-1/4" (57 mm) 10" (254 mm) Pull CTC: Offset: 2-1/2" (64 mm), 90° Standard Materials: Aluminum, brass, bronze, stainless steel US3, US4, US10, US10B, US28, US32, US32D Finishes: For 45° offset pull, add prefix "X" (i.e., X157D) to number Options: Notes: Non-reversible; specify handing

158D | 158V | 158B

Round Push/Pull Set*

Kouliu Pusii/Puli S	
Certification:	Meets ANSI A156.6 for J505 Bar Sets
Bar Stock:	3/4" (19 mm) diameter
Pull Bar Projection:	2-1/2" (64 mm)
Push Bar Projection:	2-1/4″ (57 mm)
Pull CTC:	12″ (305 mm)
Offset:	2-1/2" (64 mm), 90° Standard
Materials:	Aluminum, brass, bronze, stainless steel
Finishes:	US3, US4, US10, US10B, US28, US32, US32D
Options:	For 45° offset pull, add prefix "X" (i.e., X158D) to number
Notes:	Non-reversible; specify handing



D = Standard Fastening - One (1) 3/8-16 Type 7 spanner collar connection between push bar and pull plus two (2) 5/16-18 Type 1 connections for other ends of push bar and pull.

V = Fully Concealed Fastening - One (1) 3/8-16 Type 7 spanner collar connection between push bar and pull plus two (2) 5/16-18 Type 5 connections for ends of push bar and pull.

B = Tempered Glass Fastening - One (1) 3/8-16 Type 7 spanner collar connection between push bar and pull plus two (2) 5/16-18 Type 8 connections for ends of push bar and pull plus gaskets that separate metal parts from glass.







PUSH & PULL BAR SETS



159D | 159V | 159B

Round Push/Pull Set*				
Certification:	Meets ANSI A156.6 for J505 Bar Sets			
Bar Stock:	1″ (25 mm)			
Projection:	2-1/2" (64 mm)			
Pull CTC:	10″ (254 mm)			
Offset:	3" (76 mm), 90° Standard			
Materials:	Aluminum, brass, bronze, stainless steel			
Finishes:	US3, US4, US10, US10B, US28, US32, US32D			
Options:	For 45° offset pull, add prefix "X" to number (i.e., X159D)			
Notes:	Non-reversible; specify handing			





160D | 160V | 160B Round Push/Pull Set*

Kouliu Pusii/Puli S	
Certification:	Meets ANSI A156.6 for J505 Bar Sets
Bar Stock:	1" (25 mm)
Projection:	2-1/2″ (64 mm)
Pull CTC:	12" (305 mm)
Offset:	3" (76 mm), 90° Standard
Materials:	Aluminum, brass, bronze, stainless steel
Finishes:	US3, US4, US10, US10B, US28, US32, US32D
Options:	For 45° offset pull, add prefix "X" to number (i.e., X160D)
Notes:	Non-reversible; specify handing

161D | 161V | 161B

Round Push/Pull Set*

Round Fushi/F	
Certification:	Meets ANSI A156.6 for J505 Bar Sets
Bar Stock:	1″ (25 mm)
Projection:	2-1/2″ (64 mm)
Pull CTC:	18" (457 mm)
Offset:	3" (76 mm), 90° Standard
Materials:	Aluminum, brass, bronze, stainless steel
Finishes:	US3, US4, US10, US10B, US28, US32, US32D
Options:	For 45° offset pull, add prefix "X" to number (i.e., X161D)
Notes:	Non-reversible; specify handing



164D | 164V | 164B Round Push/Pull Set*

Round i usii/i un s	
Certification:	Meets ANSI A156.6 for J504 Bar Sets
Bar Stock:	1-1/4" (32 mm)
Projection:	3″ (76 mm)
Pull CTC:	12″ (305 mm)
Materials:	Aluminum, brass, bronze, stainless steel
Finishes:	US3, US4, US10, US10B, US28, US32, US32D

D = Standard Fastening - One (1) 3/8-16 Type 7 spanner collar connection between push bar and pull plus two (2) 5/16-18 Type 1 connections for other ends of push bar and pull.

V = Fully Concealed Fastening - One (1) 3/8-16 Type 7 spanner collar connection between push bar and pull plus two (2) 5/16-18 Type 5 connections for ends of push bar and pull.

B = **Tempered Glass Fastening** - One (1) 3/8-16 Type 7 spanner collar connection between push bar and pull plus two (2) 5/16-18 Type 8 connections for ends of push bar and pull plus gaskets that separate metal parts from glass.





PUSH & PULL BAR SETS



165D | 165V | 165B

Round Push/Pull Set*					
Certification:	Meets ANSI A156.6 for J504 Bar Sets				
Bar Stock:	1-1/4″ (32 mm)				
Projection:	3″ (76 mm)				
Pull CTC:	18″ (457 mm)				
Materials:	Aluminum, brass, bronze, stainless steel				
Finishes:	US3, US4, US10, US10B, US28, US32, US32D				



167D | 167V | 167B Round Push/Pull Set*

Round Push/Pull Set*				
Certification: Meets ANSI A156.6 for J505 Bar Sets				
Bar Stock:	1-1/4" (32 mm)			
Projection:	3″ (76 mm)			
Pull CTC:	18″ (457 mm)			
Offset:	3-3/4" (96 mm), 90° Standard			
Materials:	Aluminum, brass, bronze, stainless steel			
Finishes:	US3, US4, US10, US10B, US28, US32, US32D			
Notes:	Non-reversible; specify handing			



170D Pus

Push/Pull Set	
Certification:	Meets ANSI A156.6 for J502 Bar Sets
Bar Stock:	3/8" x 1-1/4" (10 mm x 32 mm)
Pull Bar Projection:	2-1/2" (64 mm)
Push Bar Projection:	3/4″ (19 mm)
Base:	1-1/4" x 1-1/4" (32 x 32 mm)
Horizontal Spacing CTC	: 8″ (203 mm)
Materials:	Aluminum, brass, bronze, stainless steel
Finishes:	US3, US4, US10, US10B, US28, US32, US32D
Notes:	• Bars are mounted back to back with 1/4"-20 thru bolt type 4 mounting
	 Non-reversible; specify handing

D = Standard Fastening - One (1) 3/8-16 Type 7 spanner collar connection between push bar and pull plus two (2) 5/16-18 Type 1 connections for other ends of push bar and pull.

V = Fully Concealed Fastening - One (1) 3/8-16 Type 7 spanner collar connection between push bar and pull plus two (2) 5/16-18 Type 5 connections for ends of push bar and pull.

B = Tempered Glass Fastening - One (1) 3/8-16 Type 7 spanner collar connection between push bar and pull plus two (2) 5/16-18 Type 8 connections for ends of push bar and pull plus gaskets that separate metal parts from glass.

All push bar units are made to order. Specify CTC lengths, fastening method unless standard, and type of door (WO, HM, AL, etc.).



*



DOOR EDGINGS & CORNER GUARDS

180H | 180K | 180M | 180P | 180Q

	jing			
Certification:	Meets ANSI A156.6 Door Edg		<u>)</u>	
Standard Length:	36" – 42" (914 mm – 1067 m	nm)		
Materials:	Aluminum, stainless steel			
Gauge:	0.045" - 0.050" (1.1 mm - 1.1	3 mm)		
Finishes:	US28, US32D			
Fasteners:	#6 x 3/4" FPH tapping screw	'S		
Options:	• Other lengths by quotation			
•	Hinge cutout available			
	Latch cutout available			
	• UL rated edging available			
Order:	 Provide actual rather than t 	typical door thickness		
order.	 Provide item #, size and fin 			
Notes:	 Cutout will hand edging; sp 			
NULES.	 Standard edge guards are r 		thick doors	
	• Stanuaru euge guarus are r	11aue 101 1-3/4 +0, -1/32		
.0588	.0588	.0588	.0588	.0589
.0588	.0588	.0588	.05 .88	.0589
.0588	.0588	.05	.05	
.05 .88	.0588	.05 .88	.05 .88	.05 89 R2.50 [63.5]
	93°	90*		R2.50 [63.5]
		90°		
	93°	90*		R2.50 [63.5]
	93°	90*		R2.50 [63.5]
	93°	90*		R2.50 [63.5]

181H | 181K | 181M | 181P | 181Q

jing · · ·	•		
Meets ANSI A156.6 Door Edgin	g Type J201 through J212		
36" - 42" (914 mm - 1067 mm	1)		
Aluminum, stainless steel			
0.045" - 0.050" (1.1 mm - 1.3	mm)		
US28, US32D	-		
#6 x 3/4" FPH tapping screws			
• Other lengths by quotation			
Latch cutout available			
• UL rated edging available			
	pical door thickness		
• Provide item #, size and finis	h (i.e., 181H - 40"-32D)		
• Cutout will hand edging; spec	cify handing information		
		thick doors	
			1.07
.0538	.0538	.0538	.0538 -
.06	.06		
			R2 50 [63.5]
93'	90°	93"	[63.5]
1.77 1.77	1.85	1.85	1.
· · · ·			
	36" – 42" (914 mm – 1067 mm Aluminum, stainless steel 0.045" - 0.050" (1.1 mm - 1.3 US28, US32D #6 x 3/4" FPH tapping screws • Other lengths by quotation • Hinge cutout available • Latch cutout available • UL rated edging available • Provide actual rather than typ • Provide item #, size and finis • Cutout will hand edging; spec • Standard edge guards are ma	Meets ANSI A156.6 Door Edging Type J201 through J212 36'' - 42'' (914 mm - 1067 mm) Aluminum, stainless steel 0.045'' - 0.050'' (1.1 mm - 1.3 mm) US28, US32D #6 x 3/4'' FPH tapping screws • Other lengths by quotation • Hinge cutout available • Latch cutout available • UL rated edging available • Provide actual rather than typical door thickness • Provide item #, size and finish (i.e., 181H - 40''-32D) • Cutout will hand edging; specify handing information • Standard edge guards are made for 1-3/4'' +0, -1/32'' the second sec	Meets ANSI A156.6 Door Edging Type J201 through J212 36'' - 42'' (914 mm - 1067 mm) Aluminum, stainless steel 0.045'' - 0.050'' (1.1 mm - 1.3 mm) US28, US32D #6 x 3/4'' FPH tapping screws • Other lengths by quotation • Hinge cutout available • Latch cutout available • UL rated edging available • Provide actual rather than typical door thickness • Provide item #, size and finish (i.e., 181H - 40''-32D) • Cutout will hand edging; specify handing information • Standard edge guards are made for 1-3/4'' +0, -1/32'' thick doors



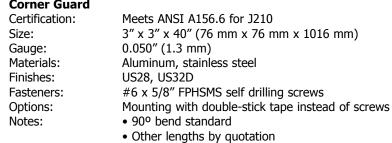
73



DOOR EDGINGS & CORNER GUARDS

182H | 182K | 182M | 182P | 182Q

Non-Mortise Door				
Certification:	Meets ANSI A156.6 Door Edg		12	
Standard Length:	36" – 42" (914 mm – 1067 n	nm)		
Materials:	Aluminum, stainless steel	2		
Gauge:	0.045" - 0.050" (1.1 mm - 1.	.3 mm)		
Finishes:	US28, US32D			
Fasteners:	#6 x 3/4" FPH tapping screw			
Options:	Other lengths by quotation			
	Hinge cutout available			
	Latch cutout available			
	• UL rated edging available			
Order:	Provide actual rather than t			
Notes:	 Provide item #, size and fir Cutout will hand edging; sp 			
Notes.	 Standard edge guards are i 			
		11ade 101 1-3/4 +0, -1/32		
	.0588	05 88	or 00	.05
.0588		.00	.05	
90°	93°	90°	93°	R2.50 [63.5]
	1.77	1.85	1.85	
	1.77	(1.65	
	•			
182H	182K	182M	182P	182Q
	1950			
	185G			
	Corner Guard Certification: Meets A	ANSI A156.6 for 1210		
	Certification: Meets P			





1.85



DOOR PROTECTION PLATES



Door Protection Plates

The metal door protection plates below meet ANSI A156.6 for J101 Metal Armor Plate, J102 Metal Kickplate, and J103 Metal Mop Plate. The plastic door protection plates below meet ANSI A156.6 for J105 Plastic Armor Plate, J106 Plastic Kickplate, and J107 Plastic Mop Plate. Options for all plates include countersunk holes, UL armor plate stamped, self-adhesive tape, spanner head screws, torx head screws, round corners, wrap around side and bottom return, and 0.125" (3.2 mm) material. All plates below are supplied standard with #6 x 5/8" truss head screws (unless specified otherwise). They are available in mop plate, kick plate, stretcher plate, and armor plate sizes.

Mop Plate: Protects the bottom of the pull side of doors subject to cleaning and mopping procedures. Kick Plate: Protects the bottom of the push side of doors subject to scuffing from foot traffic. Stretcher Plate: Protects doors in specific areas where constant contact is made by stretchers, service carts, or other equipment. Armor Plate: Protects lower half of doors from abuse by carts, trucks, and rough usage.

NFPA 80 STANDARD 6.4.5.1/6.4.5.2 /6.4.5.3 Protection Plates

- Factory installed protection plates shall be installed in accordance with the listing of the door.
- Field installed protection plate shall be labeled and installed in accordance with their listing.
- Labeling is not required where the top of the protection plate is not more than 16" (406 mm) above the bottom of the door.

190S

Thickness:	0.050″ (1.3 mm)
U.S. Gauge:	18
Materials:	Aluminum, brass, bronze, stainless steel
Finishes:	US3, US4, US10, US10B, US28, US32, US32D
Bevel:	4 edges
Options:	UL Listed for US32 and US32D*

198S

0.038" (0.8 mm) Thickness: U.S. Gauge: 20 Materials: Stainless steel US32D Finishes: UL Listed* Options:

199B Thickn

Thickness:	0.038" (0.8 mm)
U.S. Gauge:	20
Materials:	Aluminum
Finishes:	Bright gold anodized
Fasteners:	#6 x 5/8" TPH Tapping Screws

204S

Thickness:	
Materials:	
Bevel:	

0.125" (3.2 mm) Clear plastic 4 edges

214S

Thickness:	0.125″ (3.2 mm)
Materials:	Plastic laminate
Bevel:	4 edges
Colors:	Black, Brown, Grey
Notes:	Other colors are available and will be subject to
	minimum order quantities; priced on application

220S

Thickness:	0.062" (1.6 mm)
U.S. Gauge:	16
Materials:	Aluminum, brass, bronze, stainless steel
Finishes:	US3, US4, US10, US10B, US28, US32, US32D,
	(Diamond tread available in .063" polished
	aluminum only)
Bevel:	4 edges

225S

ckness: 0	.060″ (1.9 mm)
erials: K	ydex®
	BO - Calcutta Black, KGO - Beige,
K	HO - Chocolate
	ther colors are available and will be subject to ninimum order quantities; priced on application
	L Listed*
es: C n	HO - Chocolate ther colors are available and will be subject to ninimum order quantities; priced on applicatio

*Must specify UL stamp. UL labeling not required when top of plate is less than 16" above the bottom of the door. Screw fasteners only.





WALL STOPS & HOLDERS



230W **Convex Wall Stop**

Certification: Diameter: Projection: Materials: Finishes: Fasteners: Notes:

i Stop	
	Meets ANSI A156.16 for L02101
	2-15/32" (63 mm)
	1-3/32" (28 mm)
	Cast brass, bronze with grey rubber bumper
	US3, US4, US10, US10B, US15, US15A, US19, US26, US26D
	One (1) $\#10 \times 1-1/2''$ PPHWS with plastic and toggle anchor.
	Concealed tamper proof mounting
	• Easy installation by inserting screwdriver through small hole in

bumper • Specify 230T for machine screw and toggle nut screwpack (10 pk)



232W | BL232W Convex Wall Stop

COULC	x wan Stop	
Certifica	ation:	Meets ANSI A156.16 for L02101
Diamet	er:	2-7/16″ (62 mm)
Projecti	on:	1″ (25 mm)
Materia	ls:	Wrought brass, bronze, stainless steel with grey rubber bumper
Finishe	5:	US3, US4, US5, US9, US10, US10B, US15, US15A, US19, US26, US26D, US32, US32D
Fastene	ers:	One (1) #10 x 1-1/2" PPHWS with plastic and toggle anchor
Notes:		 Concealed tamper proof mounting
		 Easy installation by inserting screwdriver through small hole in bumper
		 Specify 230T for machine screw and toggle nut screwpack (10 pk)

• BL232W is 232W case quantity 50



234W Concave

Concave Wall Stop		
Certification:	Meets ANSI A156.16 for L02251	
Diameter:	2-15/32" (63 mm)	
Projection:	1-3/32" (28 mm)	
Materials:	Cast brass, bronze with grey rubber bumper	
Finishes:	US3, US4, US10, US10B, US15, US15A, US19, US26, US26D	
Fasteners:	One (1) #10 x 1-1/2" PPHWS w/ plastic and toggle anchor	
Notes:	• Easy installation by inserting screwdriver through small hole in rubber bumper	
	 Concealed tamper proof mounting 	
	• Concave rubber bumper prevents damage to locksets with projecting buttons	

• Specify 230T for machine screw and toggle nut screwpack (10 pk)



236W | BL236W

Concave Wall St	тор
Certification:	Meets ANSI A156.16 for L02251
Diameter:	2-7/16" (75 mm)
Projection:	1″ (25 mm)
Materials:	Wrought brass, bronze, stainless steel with grey rubber bumper
Finishes:	US3, US4, US5, US9, US10, US10B, US15, US15A, US19, US26, US26D, US32, US32D
Fasteners:	One (1) #10 x 1-1/2" PPHWS w/ plastic and toggle anchor
Notes:	 Easy installation by inserting screwdriver through small hole in rubber bumper
	Concealed tamper proof mounting
	 Concave rubber bumper prevents damage to locksets with projecting buttons

- Specify 230T for machine screw and toggle nut screwpack (10 Pk)
- BL236W is 236W case quantity 50

WALL STOPS & HOLDERS



250W Convex Wal

Diameter: Projection: Materials: Finishes: Fasteners: Notes:

all Stop	
-	1″ (25 mm)
	9/16″ (14 mm)
	Cast brass
	US3, US4, US10, US10B, US15, US15A, US19, US26, US26D
	One (1) #6 x 3/4" screw with plastic anchor and one (1) 0.052 diameter nail
	 Concealed mounting screw prevents vandalism
	• For use on drywall

Compact design



251W

Diameter:

Projection: Materials:

Finish:

Notes:

Concave Wall Stop 1-7/8" (48 mm) 25/32" (20 mm) Adhesive backed rubber bumper Grey only • Concave bumper prevents damage to locksets with projecting buttons • For areas where concealed mounting is not required

Adhesive backing for use on clean smooth flat surfaces only



254S

Keeper:

Materials: Finishes:

Fasteners:

Notes:

Wall Stop & Holder Certification: Meets ANSI A156.16 for L01341 Base Diameter: 2-11/32" (60 mm) Base Projection: 3-1/2" (89 mm) Engaged Projection: 5-19/32" (142 mm) 1" x 2" (25 mm x 51 mm) Cast brass with black rubber bumper US3, US4, US10, US10B, US15, US26, US26D Five (5) #10 x 1" FPHWS, and three (3) plastic anchors • For use on drywall • Manual holder ideal for interior and exterior applications

- Unit functions as a stop, but can serve as a "Hold Open" when hook is manually engaged
- Ideal for use with locksets with a projection of 3-5/16" (84 mm) or less



254W Wall Stop & Holdor

wall Stop & Holder	
Certification:	Meets ANSI A156.16 for L01351
Base Diameter:	2-11/32″ (60 mm)
Base Projection:	3-1/2″ (89 mm)
Engaged Projection:	5-19/32″ (142 mm)
Keeper:	1″ x 2″ (25 mm x 51 mm)
Materials:	Cast brass with black rubber bumper
Finishes:	US3, US4, US10, US10B, US15, US26, US26D
Fasteners:	Three (3) #10 x 1" FPH tapping screw, one (1) plastic anchor,
	one (1) 5/16-18 x 2-1/2" threaded stud, and one (1) 5/16-18 lead anchor
Notes:	For use on concrete walls
	 Manual holder ideal for interior and exterior applications
	• Unit functions as a stop, but can serve as a "Hold Open" when hook is manually engaged
	· Ideal for use with locksets with a projection of 2 E/16" (94 mm) or loss

 Ideal for use with locksets with a projection of 3-5/16" (84 mm) or less 2016





WALL STOPS & HOLDERS



255S Wall Stop

Certification: Base Diameter: Projection: Materials: Finishes: Fasteners: Notes:

Meets ANSI A156.16 for L02011 2-11/32" (60 mm) 3-11/16" (94 mm) Cast brass with black rubber bumper US3, US4, US10, US10B, US15, US26, US26D Three (3) #10 x 1" OPHWS and three (3) plastic anchors • For use on drywall • Ideal for interior and exterior applications

- Heavy duty for use in high traffic areas
- Ideal for use with locksets with a projection of 3" (76 mm) or less



255W

Wall Stop	
Certification:	Meets ANSI A156.16 for L02021
Base Diameter:	2-11/32" (60 mm)
Projection:	3-11/16" (94 mm)
Materials:	Cast brass with black rubber bumper
Finishes:	US3, US4, US10, US10B, US15, US26, US26D
Fasteners:	One (1) #10 x 1" OPHWS, one (1) plastic anchor, one (1) 5/16-18 lead anchor,
	one (1) 5/16-18 x 2-1/2" threaded stud, one (1) 5/16-18 x 2-1/2" combo threaded stud
Notes:	 For use on concrete walls
	 Ideal for interior and exterior applications
	 Heavy duty - for use in high traffic areas

• Ideal for use with locksets with a projection of 3" (76 mm) or less



256S

Manual Wall Stop & Holder

Certification:	Meets ANSI A156.16 for L01341
Base Diameter:	2-1/4″ (57 mm)
Base Projection:	3-3/4″ (95 mm)
Engaged Projection:	5-11/16″ (145 mm)
Keeper:	25/32" x 1-1/2" (20 mm x 38 mm)
Materials:	Cast brass with black rubber bumper
Finishes:	US3, US10, US10B, US15, US26, US26D
Fasteners:	Three (3) #10 x 1" OPHWS and three (3) plastic anchors
Notes:	• For use on drywall
	 Ideal for interior and exterior applications

- Heavy duty for use in high traffic areas
- Unit functions as a stop, but can serve as a "Hold Open" when hook is manually engaged
- Ideal for use with locksets with a projection of 3" (76 mm) or less



WALL STOPS & HOLDERS



256W

23011		
Manual Wall Stop 8	Manual Wall Stop & Holder	
Certification:	Meets ANSI A156.16 for L01351	
Base Diameter:	2-1/4" (57 mm)	
Base Projection:	3-3/4" (95 mm)	
Engaged Projection:	5-11/16″ (145 mm)	
Keeper:	25/32" x 1-1/2" (20 mm x 38 mm)	
Materials:	Cast brass with black rubber bumper	
Finishes:	US3, US10, US10B, US15, US26, US26D	
Fasteners:	One (1) #10 x 1" OPHWS, one (1) plastic anchor, one (1) 5/16-18 lead anchor,	
	one (1) 5/16-18 x 2-1/2" threaded stud, and one (1) 5/16-18 x 2-1/2" combo threaded	
	stud	
Notes:	• For use on concrete walls	
	 Ideal for interior and exterior applications 	
	 Heavy duty - for use in high traffic areas 	
	 Unit functions as a stop, but can serve as a "Hold Open" when hook is manually engaged 	

• Ideal for use with locksets with a projection of 3" (76 mm) or less



260W Angled Wall Stop Certification:

Base: Projection: Materials: Finishes: Fasteners:

Notes:

ι эτορ	
-	Meets ANSI A156.16 for L02201
	2-3/16"x 2-15/16" (56 mm x 75 mm)
	3-21/32" (93 mm)
	Cast brass with black rubber bumper
	US26D
	Three (3) #14 x 1-1/2" FPHWS, three (3) 1/4-20 x 3/4" FPHMS, three (3) plastic
	anchors, and three (3) 1/4-20 lead anchors
	 For use with drywall or concrete walls

- Sloping design resists vandalism
- Ideal for use with locksets with a projection of 3" (76 mm) or less



324W

Light Duty Wall Bumper

Certification: Base Diameter: Projection: Tip Diameter: Materials: Finishes: Fastener: Notes: Meets ANSI A156.16 for L02031 1-1/4" (32 mm) 3-1/4" (83 mm) 5/8" (16 mm) Cast brass, bronze with white rubber tip US3, US4, US5, US10, US10B, US15, US15A, US19, US26, US26D #10 x 7/8" wood thread • Replaceable rubber tip available • Hex shape near the tip allows usage of a wrench for easier installation





WALL STOPS & HOLDERS



326W

Automatic Wall Stop & Holder

Automatic wan St	op & noidei
Certification:	Meets ANSI A156.16 for L01293
Holder Base:	2-13/32" x 2-25/32" (61 mm x 71 mm)
Holder Projection:	2-5/16" (59 mm)
Engaged Projection:	3-5/8″ (92 mm)
Strike Base:	1" x 2-1/16" (25 mm x 52 mm)
Strike Projection:	2" (51 mm)
Keeper:	1" x 2" (25 mm x 51 mm)
Materials:	Cast brass
Finishes:	US3, US10, US10B, US26, US26D
Fasteners:	Five (5) #10 x 1" OPHWS, three (3) 10-24 x 1-1/4" FPHMS, and three (3)
	plastic anchors
Notes:	For use with wood or metal doors
	Holder is mounted on the door

- Roller is spring loaded to seat on strike heavy duty rubber pad dampens sound and shock
- Ideal for use with locksets with a projection of 3" (76 mm) or less



327W

Automatic Wall Stop & Holder

Automatic wan St	op & noidei
Certification:	Meets ANSI A156.16 for L11291
Holder Base:	3-1/16" x 3-1/2" (78 mm x 89 mm)
Holder Projection:	1-15/16″ (49 mm)
Engaged Projection:	3-1/2" (89 mm)
Strike Diameter:	2-3/8" (60 mm)
Strike Projection:	3-1/16" (78 mm)
Materials:	Cast brass
Finishes:	US3, US4, US10, US10B, US26, US26D
Fasteners:	Three (3) #14 x 1-1/2" FPHWS, three (3) 1/4-20 x 3/4" FPHMS, four (4) 12-24 x
	1" TPHMS, four (4) #12 x 1" TPHWS, and three (3) 1/4-20 lead anchors
Notes:	For use with wood or metal doors
	 For use with drywall or concrete walls
	• Roller is spring loaded to seat on strike - heavy duty rubber pad dampens sound

- and shock
- Strike is adjustable 45° left or right
- Holder has vertical adjustment once mounted on the door
- Ideal for use with locksets with a projection of 3" (76 mm) or less
- For doors up to 500 lbs



ROLLER STOPS

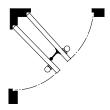


271W

Roller Bumper Certification: Base Diameter: Projection: Materials: Finishes: Fasteners: Notes:

Meets ANSI A156.16 for L02193 2" (51 mm) 4-1/2" (114 mm) Cast brass with grey rubber roller US3, US10, US10B, US26, US26D Three (3) #10 x 1" FPHWS and three (3) plastic anchors

- For use when two doors swing into each other at right angles (back to back)
- Prevents damage to the door and door hardware



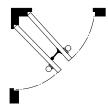


272W Roller Bumper

Certification: Base Diameter: Projection: Materials: Finishes: Fasteners: Notes:

Meets ANSI A156.16 for L02193 2" (51 mm)r 6-1/4" (159 mm) Cast brass with grey rubber roller US3, US10, US10B, US26, US26D Three (3) #10 x 1" FPHWS, and three (3) plastic anchors • For use when two doors swing into each other at right angles (back to back)

• Prevents damage to the door and door hardware

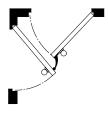




273W

Curved Roller BumperCertification:MeProjection:2-2Materials:CasFinishes:USFasteners:ThNotes:• L

Meets ANSI A156.16 for L12213 2-21/32" (67 mm) Cast brass with grey rubber roller US3, US4, US10, US10B, US26, US26D Three (3) #10 x 1" FPHWS and three (3) plastic anchors • Used when two doors swing into each other at odd angles • Prevents damage to the door and door hardware







FLOOR STOPS & HOLDERS



241F | BL241F Dor

Dome Stop - Low	
Certification:	Meets ANSI A156.16 for L02142
Base Diameter:	1-11/16" (43 mm)
Base Thickness:	1/8″ (3.2 mm)
Overall Height:	1″ (25 mm)
Materials:	Cast brass with grey rubber bumper
Finishes:	US3, US4, US5, US9, US10, US10B, US15, US15A, US19, US26, US26D
Fasteners:	One (1) #14 x 1-1/2" FPHWS, one (1) 1/4-20 x 3/4" FPHMS, one (1) 1/4-20 lead
	anchor, and one (1) plastic anchor
Notes:	 To be used independently or in conjunction with 246B
	 For use when no threshold is used (door not undercut)

- For use with wood or concrete floors
- BL241F is 241F case quantity 50



242F Dome Stop - Universal

Bonne Beep Bin	
Certification:	Meets ANSI A156.16 for L02162
Base Diameter:	1-11/16" (43 mm)
Base Thickness:	7/32″ (5.5 mm)
Overall Height:	1-5/8 (41 mm)
Materials:	Brass with grey rubber bumper
Finishes:	US3, US4, US10B, US15, US26, US26D
Fasteners:	One (1) #14 x 1-1/2" FPHWS, one (1) 1/4-20 x 3/4" FPHMS, one (1) 1/4-20 lead
	anchor, and one (1) plastic anchor
Notes:	For use with wood or concrete floors





243F | BL243F Dome Stop - High

Dome Stop - High	
Certification:	Meets ANSI A156.16 for L02162
Base Diameter:	1-11/16″ (43 mm)
Base Thickness:	7/16″ (11 mm)
Overall Height:	1-9/32" (33 mm)
Materials:	Cast brass with grey rubber bumper
Finishes:	US3, US4, US5, US9, US10, US10B, US15, US15A, US19, US26, US26D
Fasteners:	One (1) #14 x 1-1/2" FPHWS, one (1) 1/4-20 x 1-1/4" FPHMS, one (1) 1/4-20 lead anchor, and one (1) plastic anchor
Notes:	 For use with thresholds or undercut doors
	For use with wood or concrete floors

• BL243F is 243F case quantity 50



244F **Cast Floor Stop**

Certification:	Meets ANSI A156.16 for L02141
Base:	1-3/4" x 4" (45 mm x 102 mm)
Base Thickness:	5/32" (4 mm)
Overall Height:	1″ (25 mm)
Materials:	Cast brass with grey rubber bumper
Finishes:	US3, US4, US10, US10B, US26, US26D
Fasteners:	Two (2) #14 x 1-1/2" FPHWS, two (2) 1/4-20 x 3/4" FPHMS, two (2) 1/4-20 lead
	anchor, and two (2) plastic anchor
Notes:	 Heavy duty - for use in high traffic areas
	 For use when no thresholds are used (door not undercut)
	 For use with wood or concrete floors



FLOOR STOPS & HOLDERS



245F

Materials:

Finishes: Fasteners:

Notes:

Base:

Cast Floor Stop Certification: Meets ANSI A156.16 for L02161 1-3/4" x 4" (45 mm x 102 mm) 1/2" (13 mm) Base Thickness: 1-5/16" (33 mm) Overall Height: Cast brass with grey rubber bumper US3, US4, US10, US10B, US26, US26D Two (2) #14 x 1-1/2" FPHWS, two (2) 1/4-20 x 1-1/4" FPHMS, two (2) 1/4-20 lead anchor, and two (2) plastic anchor • Heavy duty - for use in high traffic areas • For use with thresholds and undercut doors For use on wood or concrete floors



246B

Diameter:

Thickness:

Fasteners: Materials:

Finishes:

Notes:

Dome Stop Riser Plate 1-3/4" (45 mm) 3/8" (10 mm) One (1) 1/4-20 x 1" FPHMS Cast brass US3, US4, US10, US10B, US15, US15A, US19, US26, US26D For use with 241F on undercut doors, doors with thresholds, and carpeted flooring



248F

Height:

Materials: Finishes:

Fasteners:

Modern Style Universal Stop

Base Diameter: 1-7/16" (37 mm) 1-1/2" (38 mm) Brass with black rubber bumper US26D One (1) #12 x 1-1/4" FPHWS, one (1) plastic anchor, one (1) 1/4-20 x 1" FPHMS, and one (1) 1/4-20 lead anchor



248G Modern Style Universal Stop

Base Diameter: Height: Materials: Finishes: Fasteners:

1-7/16" (37 mm) 1-1/2" (38 mm) Brass with grey rubber bumper US26D One (1) #12 x 1-1/4" FPHWS with plastic anchor and one (1) 1/4-20 x 1" FPHMS with lead anchor



249F L-Shaped Floor Stop Base:

Base Thickness:

Overall Height:

Stop face:

Materials:

Fasteners:

Notes:

1" x 2-1/2" x 7/32" thick (25 mm x 64 mm x 6 mm) 1/4" (6 mm) 2-5/8" (67 mm) Resilient black rubber Steel Two (2) #14 x 1-1/2" FPHWS and two (2) plastic anchors 1-1/2" (38 mm) max door to floor clearance





FLOOR STOPS & HOLDERS



252F Floor Stop Certification: Meets ANSI A156.16 for L02131 1-9/16" x 2-1/2" (40 mm x 64 mm) Base: Overall Height: 2-11/16" (68 mm) Materials: Cast brass with black rubber bumper Finishes: US3, US10, US10B, US15, US15A, US19, US26, US26D One (1) #14 x 1-1/2" FPHWS, one (1) 1/4-20 x 3/4" FPHMS, one (1) 5/16-18 lead Fasteners: anchor, one (1) 1/4-20 lead anchor, one (1) plastic anchor, one (1) 5/16-18 x 2-1/2" threaded stud, and one (1) 5/16-18 x 2-1/2" combo threaded stud • Heavy duty - for use in high traffic areas Notes: • For use on wood or concrete floors • 2" (51 mm) max door to floor clearance



257F Floor Stor

Floor Stop	
Certification:	Meets ANSI A156.16 for L02131
Base:	1-9/16" x 2-15/32" (40 mm x 63 mm)
Overall Height:	2″ (51 mm)
Materials:	Cast brass with black rubber bumper
Finishes:	US3, US10, US10B, US15, US15A, US19, US26, US26D
Fasteners:	One (1) #14 x 1-1/2" FPHWS, one (1) 1/4-20 x 3/4" FPHMS, one (1) 5/16-18 lead
	anchor, one (1) $1/4-20$ lead anchors, one (1) plastic anchor, one (1) $5/16-18 \times 2-1/2''$ threaded stud, and one (1) $5/16-18 \times 2-1/2''$ combo threaded stud
Notes:	• 1-3/8" (35 mm) max door to floor clearance
	 Heavy duty - for use in high traffic areas
	 For use on wood or concrete floors



258F

Floor Stop and Holder	
Certification:	Meets ANSI A156.16 for L01371
Base:	1-9/16" x 2-15/32" (40 mm x 63 mm)
Height:	3″ (76 mm)
Keeper:	1″ x 2″ (25 mm x 51 mm)
Materials:	Cast brass with black rubber bumper
Finishes:	US3, US10, US10B, US15, US26, US26D
Fasteners:	Two (2) #10 x 1" FPHWS, one (1) 1/4-20 x 3/4" FPHMS, one (1) 5/16-18 lead anchor,
	one (1) 1/4-20 lead anchors, and one (1) 5/16-18 x 2-1/2" threaded stud
Notes:	 1-3/8" (35 mm) max door to floor clearance
	 Heavy duty - for use in high traffic areas
	• For use on concrete floors

- For use on concrete floors
- Manual holder ideal for interior and exterior applications
- Unit functions as a stop, but can serve as a "Hold Open" when hook is manually engaged



FLOOR STOPS & HOLDERS



259F

Tri Base Floor Stop Certification: Meets ANSI A156.16 for L02121 2-1/2" wide x 1-9/16" deep (64 mm x 40 mm) Base: Overall Height: 1-11/16" (43 mm) Material: Cast brass with grey rubber bumper Finishes: US3, US4, US10, US10B, US26, US26D Three (3) #10 x 1-1/4" FPHWS, three (3) plastic anchors, three (3) 10-32 x 3/4" Fasteners: FPHMS, and three (3) 10-32 lead anchor Notes: • 1/2" (13 mm) max door to floor clearance • Heavy duty - for use in high traffic areas · For use on wood or concrete floors



259H

Tri Base Floor Stop - Tall		
Certification:	Meets ANSI A156.16 for L02121	
Base:	2-1/2" wide x 1-9/16" deep (64 mm x 40 mm)	
Overall Height:	2-1/4" (57 mm)	
Materials:	Cast brass with grey rubber bumper	
Finishes:	US3, US4, US10, US10B, US26, US26D	
Fasteners:	Three (3) #10 x 1-1/4" FPHWS, three (3) plastic anchor, three (3) 10-32 x 3/4"	
	FPHMS, and three (3) 10-32 lead anchors	
Notes:	 1" (25 mm) max door to floor clearance 	
	 Heavy duty - for use in high traffic areas 	
	 For use on wood or concrete floors 	



267F

Cast Floor Stop	
Certification:	Meets ANSI A156.16 for L02131
Base Diameter:	2-1/4" (57 mm)
Overall Height:	3-1/8" (80 mm)
Materials:	Cast brass with black rubber bumper
Finishes:	US3, US10, US10B, US15, US15A, US19, US26, US26D
Fasteners:	One (1) #10 x 1" OPHWS, one (1) plastic anchor, one (1) 5/16-18 lead anchor,
	one (1) 5/16-18 x 2-1/2" threaded stud, and one (1) 5/16-18 x 2-1/2"
	combo threaded stud
Notes:	 2-3/8" (60 mm) max door to floor clearance
	• Heavy duty - for use in high traffic areas

- Heavy duty for use in high traffic areas
- For use on concrete floors



267S

Cast Floor Stop Certification: Base Diameter: Overall Height: Materials: Finishes: Fasteners: Notes:

Meets ANSI A156.16 for L02121 2-1/4" (57 mm) 3-1/8" (80 mm) Cast brass with black rubber bumper US3, US10, US10B, US15, US15A, US19, US26, US26D Three (3) #10 x 1" OPHWS and three (3) plastic anchors • 2-3/8" (60 mm) max door to floor clearance • Heavy duty - for use in high traffic areas

• For use on wood floors





FLOOR STOPS & HOLDERS

268F



Cast Floor Stop and Holder

Certification:	Meets ANSI A156.16 for L01371
Base Diameter:	2-1/4" (57 mm)
Height:	3-19/32" (91 mm)
Keeper:	25/32" x 1-1/2" (20 mm x 38 mm)
Materials:	Cast brass with black rubber bumper
Finishes:	US3, US10, US10B, US15, US15A, US19, US26, US26D
Fasteners:	Three (3) #10 x 1" OPHWS, one (1) plastic anchor, one (1) 5/16-18 lead anchor,
	and one (1) 5/16-18 x 2-1/2" threaded stud
Notes:	• 2-1/2" (64 mm) max door to floor clearance
	Heavy duty - for use in high traffic areas

- For use on concrete floors
- Manual holder ideal for interior and exterior applications
- Unit functions as a stop, but can serve as a "Hold Open" when hook is manually engaged



268S

Cast Floor Stop and Holder

Certification:	Meets ANSI A156.16 for L01361	
Base Diameter:	2-1/4″ (57 mm)	
Height:	3-19/32" (91 mm)	
Keeper:	25/32" x 1-1/2" (20 mm x 38 mm)	
Materials:	Cast brass with black rubber bumper	
Finishes:	US3, US10, US10B, US15, US15A, US19, US26, US26D	
Fasteners:	Five (5) $\#10 \times 1''$ OPHWS and three (3) plastic anchors	
Notes:	 2-1/2" (64 mm) max door to floor clearance 	
	 Heavy duty - for use in high traffic areas 	
	 For use on wood floors 	

- Manual holder ideal for interior and exterior applications
- Unit functions as a stop, but can serve as a "Hold Open" when hook is manually engaged



269F

Heavy Duty Floor Stop

Certification: Bumper Diameter: Bumper Height: Steel Bolt: Materials: Notes:

Exceeds the criteria set forth for a 300-pound impact test (Report #91-04-01646) 2" (51 mm) 1-1/2" (38 mm) 5/8 – 11 x 2-1/2" thread

Black rubber (fire-resistant)

- Designed for high vandalism areas
- Ideal for prisons where floor stops are required
- Grouted in concrete to eliminate exposed screws



FLOOR STOPS & HOLDERS



269T Heavy Duty Floor Stop Certification:

Bumper Diameter: Bumper Height: Steel Bolt: Materials: Notes: Exceeds the criteria set forth for a 300-pound impact test (Report #91-04-01646) 2" (51 mm) 3-1/2" (89 mm) 5/8 - 11 x 2-1/2" thread Black rubber (fire-resistant) • Designed for high vandalism areas • Ideal for prisons where floor stops are required

· Grouted in concrete to eliminate exposed screws



326F

Automatic Floor Stop and Holder Certification: Meets ANSI A156.16 for L01301 Holder Projection: 1-15/16" (49 mm) Holder Base: 3-1/16" x 3-1/2" (78 mm x 89 mm) Floor Strike: 2" x 4-3/32" (51 mm x 104 mm) Strike Height:1-1/4" (32 mm)Max Door to Floor Clearance:1/2" (13 mm) or less Materials: Cast brass US3, US10, US10B, US26, US26D Finishes: Fasteners: Three (3) #14 x 1-1/2" FPHWS, three (3) 1/4-20 x 3/4" FPHMS, three (3) 1/4-20 lead anchors, four (4) 12-24 x 1" TPHMS, and four (4) #12 x 1" TPHWS • For use on wood or metal doors and wood or concrete floors Notes: • Ideal for heavy traffic situations that require frequent hold open • Firm pull releases holding mechanism

• Holder has vertical adjustment once mounted on the door



327F

Automatic Floor Stop and Holder		
Certification:	Meets ANSI A156.16 for L01301	
Holder Projection:	1-15/16″ (49 mm)	
Holder Base:	3-1/16" x 3-1/2" (78 mm x 89 mm)	
Floor Strike:	2-3/16" x 4-1/8" (56 mm x 105 mm)	
Strike Height:	1-3/4″ (44 mm)	
Max Door to Floor Clearance:	9/16" to 1-1/16" (14 mm to 27 mm)	
Materials:	Cast brass	
Finishes:	US3, US10, US10B, US26, US26D	
Fasteners:	Three (3) #14 x 1-1/2" FPHWS, three (3) 1/4-20 x 3/4" FPHMS,	
	three (3) 1/4-20 lead anchors, four (4) 12-24 x 1" TPHMS, and	
	four (4) #12 x 1" TPHWS	
Notes:	• For use on wood or metal doors and wood or concrete floors	
	• Ideal for heavy traffic situations that require frequent hold open	
	 Firm pull releases holding mechanism 	
	I allow have the stand a diversion of a second structure of a stand stand	

Holder has vertical adjustment once mounted on the door



FLOOR STOPS & HOLDERS



328F

Automatic Floor Stop and Holder

Certification:	Meets ANSI A156.16 for L01301
Holder Projection:	1-15/16″ (49 mm)
Holder Base:	3-1/16" x 3-1/2" (78 mm x 89 mm)
Floor Strike:	2-3/16" x 4-1/8" (56 mm x 105 mm)
Strike Height:	2-1/4" (57 mm)
Max Door to Floor Clearance:	1-1/8" to 1-9/16" (29 mm to 40 mm)
Materials:	Cast brass
Finishes:	US3, US10, US10B, US26, US26D
Fasteners:	Three (3) #14 x 1-1/2" FPHWS, three (3) 1/4-20 x 3/4" FPHMS,
	three (3) 1/4-20 lead anchors, four (4) 12-24 x 1" TPHMS,
	and four (4) #12 x 1" TPHWS
Notes:	For use on wood or metal doors and wood or concrete floors
	• Ideal for heavy traffic situations that require frequent hold open
	• Firm pull releases holding mechanism

• Holder has vertical adjustment once mounted on the door



329F

Automatic Floor Stop and Holder

Certification:	Meets ANSI A156.16 for L01301	
Holder Projection:	1-15/16" (49 mm)	
Holder Base:	3-1/16" x 3-1/2" (78 mm x 89 mm)	
Floor Strike:	2-3/16" x 4-1/8" (56 mm x 105 mm)	
Strike Height:	2-3/4″ (70 mm)	
Max Door to Floor Clearance:	1-5/8" to 2-1/16" (41 mm to 52 mm)	
Materials:	Cast brass	
Finishes:	US3, US10, US10B, US26, US26D	
Fasteners:	Three (3) #14 x 1-1/2" FPHWS, three (3) 1/4-20 x 3/4" FPHMS,	
	three (3) 1/4-20 lead anchors, four (4) 12-24 x 1" TPHMS,	
	and four (4) #12 x 1" TPHWS	
Notes:	 For use on wood or metal doors and wood or concrete floors 	
	• Ideal for heavy traffic situations that require frequent hold open	
	 Firm pull releases holding mechanism 	

Holder has vertical adjustment once mounted on the door



KICK DOWN DOOR STOPS



270C

_,		
Kick Down Door Holder		
Certification:	Meets ANSI A156.16 for L71382	
Base:	1-7/16" x 2-1/8" (37 mm x 54 mm)	
Arm:	3-13/16" (97 mm)	
Materials:	Cast iron with rubber tip	
Finishes:	S1 - Sprayed Aluminum, S2 - Sprayed Brass, S3 - Sprayed Bronze	
Fasteners:	Four (4) #6 x 3/4" OPH tapping screws	
Notes:	 Provides simple hold and release with a touch of the foot 	
	 2-1/4" (57 mm) max door to floor clearance 	



270D Kick D

Kick Down Door Holder		
Certification:	Meets ANSI A156.16 for L01381	
Base:	1-19/32" x 1-25/32" (41 mm x 45 mm)	
Arm:	3-1/2″ (89 mm)	
Materials:	Cast brass with rubber tip	
Finishes:	US3, US10, US10B, US15, US15A, US19, US26, US26D	
Fasteners:	Three (3) #6 x 3/4" OPHWS	
Notes:	• Provides simple hold and release with a touch of the foot	
	 2-1/4" (57 mm) max door to floor clearance 	



270R

Replacement Rubber Tip Materials: Notes:

- Rubber • For use with 270D and 271D
- Sold in packs of 10



270CR

Replacement Rubber Tip Rubber Materials: Notes: • For use with 270C • Sold in packs of 6



271D

Base:

Arm: Materials:

Finishes:

Notes:

Fasteners:

Kick Down Door Holder Certification: Meets ANSI A156.16 for L01381 1-19/32" x 1-25/32" (41 mm x 45 mm) 4-7/16" (87 mm) Cast brass with rubber tip US3, US10, US10B, US26, US26D Three (3) #6 x 3/4" OPHWS • Provides simple hold and release with a touch of the foot • 3-1/4" (83 mm) max door to floor clearance





SURFACE BOLTS



275D | 276D

Surface Bolt Certification: Overall Projection: Overall Width: Bar: Length:

I hrow:
Materials:
Finishes:
Fasteners:

Notes:

Meets ANSI A156.16 for L04161 1-3/8" (35 mm) 2-1/32" (52 mm) 3/4" x 1/4" (19 mm x 6 mm) thick 275D - 8" (203 mm) 276D - 12" (305 mm) 1" (25 mm) Steel US3, US10, US10B, US26D Eight (8) #10 x 1-1/4" FPHWS and eight (8) 10-24 x 1" undercut FPHMS • Mortise bottom strike and universal top strike included • Strong tension springs prevent creep

• UL listed for use on inactive leaf of a pair of 3-HR labeled fire doors



278D Surface Bolt

Bolt Length: Bolt Width: Bolt Throw: Base Width: Knob Diameter: Projection: Materials: Finishes: Fasteners: Notes:

279D

6" (152 mm) 7/16" (11 mm) 31/32" (25 mm) 19/32" (15 mm) 1/2" (13 mm) 3/4" (19 mm) Brass US3, US10B, US26D Four (4) #5 x 5/8" FPHWS • Mortise and universal strikes included

- Concealed screw design enhances appearance and security
- Permanent stop prevents bolt disengagement from track



Surface Bolt	
Length:	4″ (102 mm)
Width:	1-11/16" (43 mm)
Throw:	3/8″ (10 mm)
Half Round Bolt Size:	5/8″ (16 mm)
Projection:	1-1/4" (32 mm)
Knob Diameter:	29/32" (23 mm)
Materials:	Brass
Finishes:	US3, US10, US10B, US26D
Fasteners:	Twelve (12) #6 x 3/4" FPHWS
Notes:	Mortise and universal strikes included



FLUSH BOLTS & COORDINATING DEVICES



280X **Dust Proof Strike** Certification: Face Plate:

Barrel Diameter: Barrel Depth: Plunger Diameter: Materials: Finishes: Fasteners: Notes:

Meets ANSI A156.16 for L04021 1-7/16" x 2-29/32" x 1/8" depth (37 mm x 74 mm x 3 mm) 1" (25 mm) 2-3/16" (56 mm) 3/4" (19 mm) Brass US3, US4, US9, US10, US10B, US15, US15A, US19, US26, US26D Two (2) #8 x 1" FPHWS, two (2) plastic anchors, and spanner wrench • Packed unassembled with plate, strike, fasteners, and spanner wrench • May be used with carpet or threshold application by omitting face plate

- Designed for use with the bottom bolt of a flushbolt set
- Spring loaded plunger returns to floor or threshold level anytime flushbolt is retracted, eliminating the need to clean out the bottom strike



281D Slide Flush Bolt

Certification: Faceplate: Bolt Diameter: Bolt Throw: Bolt Backset: Strike: Materials: Finishes: Fasteners: Notes:

Meets ANSI A156.16 for L04201 3/4" x 6" (19 mm x 153 mm) 1/2" (13 mm) 1" (25 mm) 7/16" (11 mm) 7/8" x 1-3/4" (22 mm x 45 mm) Brass, bronze faceplate with steel components US3, US4, US5, US10, US10B, US15, US15A, US19, US26, US26D Four (4) #6 x 3/4" FPHWS Double action spring design provides automatic holding of bolt in projected or retracted position



282D **Manual Flush Bolt** Certification:

Face Plate:

Bolt Head:

Bolt Throw:

Bolt Backset:

Materials:

Finishes: Fasteners:

Notes:

• Fits ANSI A115 door and frame prep • Meets ANSI A156.16 for L14251 1" x 6-3/4" (25 mm x 172 mm) 1/2" (13 mm) square 3/4" (19 mm) Standard Rod Length: 12" (305 mm) (center of face to corner of door) 3/4" (19 mm) Mortise Strike: 15/16" x 2-1/4" (24 mm x 57 mm) Brass faceplate with steel components US3, US4, US5, US9, US10, US10B, US15, US15A, US19, US26, US26D Eight (8) #8 x 3/4" combo screws; eight (8) #8 x 1-1/2" combo screws • For use on hollow metal/fire-rated doors Non-handed • Bolt head rods are adjustable • Sold in increments of two • 3 hour fire rating for metal doors up to 4 feet wide by 10 feet tall

- 282S strike plate bag and 282P bolt head available
- Specify 282R for optional rod length of 18" (457 mm), 25" (635 mm), or 30" (762 mm) (bolt head not included)





FLUSH BOLTS & COORDINATING DEVICES

283D



(VL

Certificat Face Plat Bolt Head Bolt Thro Bolt Back Mortise S Materials Finishes: Fasteners Notes:

Manual Flush Bolt

ation:	Meets ANSI A156.16 for L14261
ate:	1" x 6-25/32" (25 mm x 172 mm)
ad:	1/2" (13 mm) square
ow:	3/4″ (19 mm)
ckset:	3/4" (19 mm)
Strike:	15/16" x 2-1/4" (24 mm x 57 mm)
s:	Brass faceplate with steel components
:	US3, US4, US5, US9, US10, US10B, US15, US15A, US19, US26, US26D
rs:	Eight (8) #8 x 3/4" combo screws
	 For use on wood composite/ fire-rated doors
	Non-handed
	 Bolt head rods are adjustable

• 1-1/2 hour fire rating for wood doors up to 4 feet wide by 10 feet tall



291D Automatic Flush Bolt Set for Wood Covered Composite Doors

Automatic Flusi	i Bolt Set for wood Covered Composite Doors
Certification:	B, C, D, and E Label
	ANSI A156.3 Type #25
Face Plate:	1" x 8-1/2" (25 mm x 216 mm)
Bolt Head:	1/2" (13 mm) square
Bolt Throw:	3/4" (19 mm)
Bolt Backset:	3/4" (19 mm)
Mortise Strike:	15/16" x 2-1/4" (24 mm x 57 mm)
Materials:	Stainless steel and brass with steel components
Finishes:	US3, US4, US10, US10B, US15, US32, US32D
Fasteners:	Six (6) #8 x 1" combo screws, three (3) #10 x 1" SMS, and two (2) plastic
	anchors
Notes:	 Thermal lock automatically locks inactive door under high fire/heat conditions
	 280X dust proof strikes are recommended for use with these sets
	a Used in pairs at top and better of inactive deer

- Used in pairs at top and bottom of inactive door
- Fully automatic bolts retract when active door is opened; bolts extend when active door is closed
- Non-handed
- Bolt head rods are adjustable
- 1-1/2 hour fire rating for wood doors up to 4 feet wide by 9 feet tall



FLUSH BOLTS & COORDINATING DEVICES



292D

Automatic Flush Bolt Set for Metal Doors Certification: A, B, C, D, and E Label

Face Plate: Bolt Head: Bolt Throw: Bolt Backset: Mortise Strike: Materials: Finishes: Fasteners: Notes: olt Set for Metal Doors A, B, C, D, and E Label ANSI A156.3 Type #25 1" x 6-3/4" (27 mm x 172 mm) 1/2" (13 mm) square 3/4" (19 mm) 3/4" (19 mm) 15/16" x 2-1/4" (24 mm x 57 mm) Stainless steel and brass with steel components US3, US4, US10, US10B, US15, US32, US32D Ten (10) #8 x 1" combo screws • Thermal lock automatically locks inactive door under high fire/heat conditions

- 280X dust proof strikes are recommended for use with these sets
- Used in pairs at top and bottom of inactive door
- Fully automatic bolts retract when active door is opened; bolts extend when active door is closed
- Non-handed
- Bolt head rods are adjustable
- 3-hour fire rating for metal doors up to 4 feet wide by 9 feet tall



293D Constant-Latching Flush Bolt Set for Inactive Metal Doors

Certification:

Face Plate: Bolt Head: Bolt Throw: Bolt Backset: T- Strike: Materials: Finishes: Fasteners: Notes:

- A, B, C, D, and E Label ANSI A156.3 Type #27 1" x 6-3/4" (25 mm x 172 mm) 1/2" (13 mm) square 3/4" (19 mm) 3/4" (19 mm) 1-1/8" x 2-3/4" (28 mm x 70 mm) Stainless steel and brass with steel components US3, US4, US10, US10B, US15, US32, US32D Eight (8) #8 x 1" combo screws • Thermal lock automatically locks inactive door under high fire/heat conditions
- 280X dust proof strikes are recommended for use with these sets
- Consists of one 292S and one 293S for two point latching
- Inactive door remains latched until the active door is opened, releasing the automatic bottom bolt Top bolt can be manually released by pressing plunger Inactive door will relatch automatically when closed
- Non-handed
- Bolt head rods are adjustable
- 3-hour fire rating for metal doors up to 4 feet wide by 9 feet tall





FLUSH BOLTS & COORDINATING DEVICES



294D

Constant-Latching Flush Bolt Set for Inactive Wood Covered Composite Doors

Certification:	B, C, D, and E Label
	ANSI A156.3 Type #27
Face Plate:	1" x 8-1/2" (25 mm x 216 mm)
Bolt Head:	1/2" (13 mm) square
Bolt Throw:	3/4" (19 mm)
Bolt Backset:	3/4" (19 mm)
T- Strike:	1-1/8" x 2-3/4" (28 mm x 70 mm)
Materials:	Stainless steel and brass with steel components
Finishes:	US3, US4, US10, US10B, US15, US32, US32D
Fasteners:	Four (4) #8 x 1" combo screws, three (3) #10 x 1" SMS, and two (2) plastic anchors
Notes:	 Thermal lock automatically locks inactive door under high fire/heat conditions
	 280X dust proof strikes are recommended for use with these sets
	 May be used on doors 4 ft. wide and 9 ft. high
	 Consists of one 291S and one 294S for two point latching
	• Inactive door remains latched until the active door is opened, releasing the automatic
	bottom bolt - Top bolt can be manually released - Inactive door will relatch

- automatically when closed Non-handed
- Bolt head rods are adjustable
- 1-1/2 hour fire rating for wood doors up to 4 feet wide by 9 feet tall

295M

Certification: Face Plate: Bolt Head: Bolt Throw: Bolt Backset: Mortise Strike: Materials: Finishes: Fasteners:

Automatic Flush Bolt Set with Fire Bolt for Metal Doors

ANSI/BI	HMA 156.3 Type #25
1″ x 6-3	8/4" (25 mm x 172 mm)
1/2″ (13	3 mm) square
3/4" (19) mm)
3/4" (19) mm)
15/16" :	x 2-1/4" (24 mm x 57 mm)
Stainles	s steel and brass with steel components
US3, US	54, US10, US10B, US15, US32, US32D
Ten (10) #8 x 1" combo screws
• Fire b	olt is activated at 230° Fahrenheit projecting into active door
locking	g leaves together - This combination eliminates the bottom flushbolt

- Notes:
- Fully automatic Bolt retracts when active door is opened Bolt extends when active door is closed
- Non-handed
- Bolt head rods are adjustable

and eliminates floor preparation

• 3-hour fire rating for metal doors up to 4 feet wide by 9 feet tall



FLUSH BOLTS & COORDINATING DEVICES



295W

Automatic Flush Bolt Set with Fire Bolt for Wood Doors

- Certification: Face Plate: Bolt Head: Bolt Throw: Bolt Backset: Mortise Strike: Materials: Finishes: Fasteners: Notes:
- It Set with Fire Bolt for Wood Doors ANSI/BHMA 156.3 Type #25 1" x 8-1/2" (25 mm x 216 mm) 1/2" (13 mm) square 3/4" (19 mm) 3/4" (19 mm) 15/16" x 2-1/4" (24 mm x 57 mm) Stainless steel and brass with steel components US3, US4, US10, US10B, US15, US32, US32D Six (6) #8 x 1" combo screws, three (3) #10 x 1" SMS, and two (2) plastic anchors • Fire bolt is activated at 230° Fahrenheit projecting into active door locking leaves together - This combination eliminates the bottom flushbolt and eliminates floor preparation
- Fully automatic Bolt retracts when active door is opened Bolt extends when active door is closed
- Non-handed
- Bolt head rods are adjustable
- 20-min fire rating for wood doors up to 4 feet wide by 9 feet tall



296W

Certification:

Face Plate:

Bolt Head:

Materials:

Finishes:

Strike:

Notes:

Fasteners:

Bolt Throw: Bolt Backset:

Automatic Flush Bolt Set for Wood Doors

- ANSI/BHMA 156.3 Type #25 1-1/8" x 2-1/4" (29 mm x 57 mm) 1/2" (13 mm) diameter 3/4" (19 mm) 1-1/2" (39 mm) Stainless steel and brass with steel components US3, US4, US10, US10B, US15, US32, US32D Four (4) #8 x 1" SMS, two (2)#8 x 3/4" combo screws, two (2) plastic anchors 1-1/8" x 2-1/4" (29 mm x 57 mm) • Non-handed
 - ADA compliant
 - Ideal for wood veneer doors
 - Only two (2) 1-1/8" diameter holes needed for easier door preparation
 - Opening active door retracts top and bottom bolts
 - Smaller profile adds stability to the door
 - 1-1/2 hour fire rating for doors up to 4 feet wide by 9 feet tall



FLUSH BOLTS & COORDINATING DEVICES



297C Carry Bar Certification: Projection: Base: Materials: Finishes: Fasteners: Notes:

ANSI/BHMA A156.3 Type #27 25/32" (20 mm) 1-3/4" x 2-1/4" (45 mm x 57 mm) Brass and stainless steel USP, US3, US10, US10B, US15, US32, US32D Two (2) 12-24 x 3/4" PPHMS w/ sex nuts

- Used when it is possible for the inactive door to be opened before the active door
- For use on pairs of doors with astragals
- For use in conjunction with a 297D or 298D coordinator
- Prevents damage to the doors and other hardware
- Carry bar is not required when the inactive door is equipped with automatic or self-latching flushbolts
- Non-handed



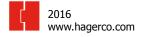
297D Coordinating Device

Certification: Base: Maximum Astragal Overlap: Stop Height: Materials: Finishes: Fasteners:

Notes:

ACTIVE DOOR INACTIVE DOOR COORDINATOR FILLER BAR OVERALL FRAME WIDTH ANSI/BHMA A156.3 Type #21A 1-5/8" x 5/8" (41 mm x 16 mm) 1" (25 mm) 5/8" (16 mm) Steel Black Prime Coat Seven (7) 12-24 x 1-1/4" TPHMS and four (4) #8 x 1" FPH combo screws

- For use with overall frame widths 60" (1524 mm), 72" (1829 mm), or 96" (2438 mm), consult Hager Customer Service if overall frame width is different than our stock sizes
- Coordinating device is 52" (1321 mm) long for all stock sizes 60" (1524 mm), 72" (1829 mm), or 96" (2438 mm)
- Filler bar is cut to length by factory to match customers overall frame width
- Non-handed
- Designed for use on pairs of doors when one door needs to close before the other
- Active door lever, located nearest to the active stop, holds the active door open until the trigger mechanism is released by the closing of the inactive leaf
- Coordinator may not span the entire length of stop, 297F filler bar may be needed to fill up the extra space
- Compatible with flushbolts
- Optional mounting brackets 297M and 297N may be used when mounting other soffit applied hardware
- For use with active door widths 30" (762 mm) 48" (1219 mm)
- If active and inactive doors are unequal in length, consult Hager Customer Service for proper sizing
- Do not use spring hinges with coordinating device



FLUSH BOLTS & COORDINATING DEVICES



297F Filler Bar

гшег ваг	
Stop Height:	5/8″ (16 mm)
Material:	Steel
Finishes:	Black prime coat
Length:	18-5/8" (473 mm) (for jamb opening widths 52" – 72");
	42-5/8" (1082 mm) (for jamb opening widths 73" – 96")
Notes:	For use with 297D coordinator

No



297M Mount

ΗM
ord
" (:
,

4S and four (4) 1/4-20 x 1/2" FPHMS dinator 35 mm) - 2-3/8" (60 mm)

• Allows soffit mounted hardware to be properly installed without damaging the coordinator, such as a parallel arm closer or a nonfire-rated surface vertical rod strike

damaging the coordinator, such as a parallel arm closer or a non-



297N

Mounting Bracket Stop Height: 5/8" (16 mm) Material: Aluminum Finishes: Black prime coat Four (4) 12-24 x 2" FPHMS and four (4) 1/4-20 x 1/2" FPHMS Fasteners: • For use with 297D coordinator Notes: • For soffit width 3" (76 mm) or greater • Allows soffit mounted hardware to be properly installed without

fire-rated surface vertical rod strike



298D

Gravity Coordinator

Certification:	ertification: ANSI A156.3 Type #21B	
Base:	5-1/2" x 1-1/8" (140 mm x 29 mm)	
Projection:	7″ (178 mm)	
Rail Height:	2-1/2" (64 mm) min	
Materials:	Cast brass with rubber roller and nylon cam roller	
Finishes:	US3, US10, US10B, US26D	
Fasteners:	Two (2) #12 x 1" OPHWS, two (2) #6 x 3/4" FPHWS, two (2) #8 x	
	3/4" TPHWS, and one (1) #6 x 3/4" FPHWS	
Notes:	Non-handed	
	 Recommended for use with flush top metal doors only 	
	 Use automatic flush bolts only 	
	 Use 297D if using self latching flush bolts 	
	 Gravity arm and door bracket are adjustable on the job for ease of installation 	
	 For use on pairs of doors with astragal on active door up to 4' 	
	(1219 mm) wide or with astragal on inactive door up to 3'-4"	
	(1016 mm) wide or with astragal on both doors up to 2'-10" (864 mm) wide	
	Maximum astragal overlan - 7/8" (22 mm)	

- Maximum astragal overlap 7/8" (22 mm)
- Do not use spring hinges with coordinating device





LATCHES & PROTECTION PLATES



311H | 311L Push/Pull Latch

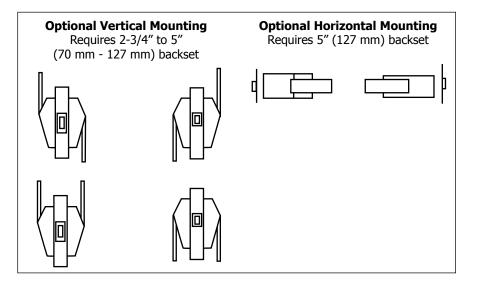
Push & Pull Levers: Escutcheons: Projection: Bolt Throw: Bolt Diameter: Backset:

Certification:

Door thickness: Materials: Finishes: Notes:

ANSI A156.2 Closest Equivalent (Bored Latch - Series 4000 - Grade 2) 1-15/16" x 4-1/2" (49 mm x 114 mm) 3-1/16" x 5" (78 mm x 127 mm) 2-5/8" (67 mm) 1/2" (13 mm) 3/4" (19 mm) • 2-3/4" (70 mm) - Standard • 5" (127 mm) - Optional Strike (TEE) - standard: 1-1/8" x 2-3/4" (29 mm x 70 mm) Strike (ASA) - standard: 1-1/4" x 4-7/8" (32 mm x 124 mm) 1-3/4" (45 mm) Zinc and stainless steel US26, US26D, US32, US32D Non-handed

- Engraving is optional
- 311L is same as 311H but for use on lead lined doors





Roller Latch with Tee Strike

318D

Strike:

Certification:

Strike Gauge:

Materials:

Fasteners:

Finishes:

Notes:

Roller Faceplate:

Meets ANSI A156.16 for E09091 1" x 3-3/8" (25 mm x 86 mm) 1-1/8" x 2-3/4" (29 mm x 70 mm) 0.171" (4.3 mm) Brass US3, US4, US10, US10B, US15, US15A, US19, US26, US26D Two (2) #10 x 1-1/2" FPHWS, two (2) #8 x 1" FPHWS, and two (2) 8-32 x 3/4" FPHMS • Adjustable spring tension with nylon roller • Projection of roller is easily adjusted using screws on faceplate

• Max projection of the roller is 3/8" (9.5 mm) allowing for variance in door and frame clearance



LATCHES & PROTECTION PLATES



318S Roller Latch with Stop

Certification: Roller Faceplate: Strike: Strike Gauge: Materials: Finishes: Fasteners: Notes:

Meets ANSI A156.16 for E0911 1-7/16" wide x 4-7/16" high x 11/16" angle (37 mm x 111 mm x 18 mm) 1-1/8" x 2-1/4" (29 mm x 57 mm) 0.171" (4.3 mm) Brass US3, US4, US10, US10B, US15, US26, US26D Two (2) #10 x 1-1/2" FPHWS and two (2) 8-32 x 3/4" FPHMS • Adjustable spring tension with nylon roller • Projection of roller is easily adjusted using screws on faceplate

• Max projection of the roller is 3/8" (9.5 mm) allowing for variance in door and frame clearance



320R

Strike:

Notes:

Materials:

Finishes:

Fasteners:

Certification: Roller Faceplate:

Roller Catch with Tee Strike Meets ANSI A156.16 for E0910 1-1/8" x 2-1/4" (29 mm x 57 mm) 1-1/4" x 2-3/4" x 1/16" thick (32 mm x 70 mm x 1.5 mm) Brass US3, US4, US10, US10B, US15, US26, US26D Four (4) #8 x 1" FPHWS • Adjustable spring tension with nylon roller • Projection of roller is adjusted by turning knurled knob on back of the latch

- Max projection of the roller is 7/16" (11 mm) allowing for variance in door and frame clearance
- For use with wood door and frame



321R

Strike:

Materials:

Finishes: Fasteners:

Notes:

Adjustable Ball Catch with Strike

Roller Faceplate: 1" x 2-1/8" (25 mm x 54 mm) 1-1/2" x 2-1/8" (38 mm x 54 mm) 0.050" (1.3 mm) Strike Gauge: Brass with steel ball US3, US4, US10, US10B, US15, US15A, US19, US26D Four (4) #6 FPHWS Adjustable threaded barrel compensates for various door clearances Adjustable spring tension

• For use with wood door and frame



323S **Three-Way Ball Catch**

Certification:

Body:

Strike:

Notes:

Materials: Finish:

Meets ANSI/BHMA 156.9.B13302 1/2 W x 2-3/16" H x 1/2" D • 3/8" W x 1-3/8" H x 5/8" D • Plate type strike Brass with steel balls US26D Adjustable spring tension is easily adjusted to suit field conditions Body can be surface applied or mortised

> 2016 www.hagerco.com



LATCHES & PROTECTION PLATES



340D

Latch Protection Plate

Size: Materials: Finishes: Fasteners: Notes:

3" x 11" (76 mm x 279 mm) 12 gauge steel, stainless steel US2C, US32D Two (2) 5/16-20 x 1-1/2" carriage bolts with sex nuts • For use with 1-3/4" (45 mm) doors

- Non-handed
- Frame pin prevents prying of door
- For use with most mortise locks
- For use with cylindrical locksets with a 3-3/4" (95 mm) backset or greater



341D

Latch Protection Plate with Lock Cut Out

Size: Materials: Finishes: Fasteners: Notes:

3" x 11" (76 mm x 279 mm) 12 gauge steel, stainless steel US2C, US32D Two (2) 5/16-20 x 1-1/2" carriage bolts with sex nuts • For use with 1-3/4" (45 mm) doors • Non-handed • Frame pin prevents prying of door

• For use with cylindrical locksets with a 2-3/4" (70 mm) backset



342D

Latch Protection Plate with Escutcheon Cut Out

Size: Materials: Finishes: Fasteners: Notes:

- 3" x 11" (76 mm x 279 mm) 12 gauge steel, stainless steel US2C, US32D Two (2) 5/16-20 x 1-1/2" carriage bolts with sex nuts • For use with 1-3/4" (45 mm) doors Non-handed
 - For use with cylindrical and mortise locks with a 2-3/4" (70 mm) backset

		Ì
	ľ	ľ
	Į.	ļ
•		

345D **Latch Protection Plate**

Size: Materials: Finishes: Fasteners: Notes:

1-5/8" x 10" (41 mm x 254 mm)
12 gauge steel, stainless steel
US2C, US32D
Two (2) 5/16-20 x 1-1/2" carriage bolts with sex nuts
• For use with 1-3/4" (45 mm) doors
Non-handed
- For use with ordindrical and mortical lacks

For use with cylindrical and mortise locks



LATCHES & PROTECTION PLATES



1442

Roller Latch with Full Lip Strike

_ <u>e</u>	Certification:	Meets ANSI A156.16 for E09091	
ō	Roller Faceplate:	1" x 3-3/8" (25 mm x 86 mm)	
0	Strike:	1-11/16" x 2-1/4" (43 mm x 57 mm)	
	Strike Gauge:	5/32″ (4 mm)	
	Materials:	Brass	
	Finishes:	US3, US4, US10, US10B, US15, US15A, US19, US26, US26D	
	Fasteners:	Two (2) #10 x 1-1/2" FPHWS, two (2) #8 x 1" FPHWS, and two (2) 8-32 x 3/4" FPHMS	
	Options:	Non-ferrous available with extended lead time	
	Notes:	 Adjustable spring tension with nylon roller 	
		 Projection of roller is easily adjusted using screws on faceplate 	
		• Max projection of the roller is 3/8" (9.5 mm) allowing for variance in	
		door and frame clearance	
10.00	1443		
	Roller Latch with ASA Strike		
F	Certification:	Meets ANSI A156.16 for E09101	
	Roller Faceplate:	1" x 3-3/8" (25 mm x 86 mm)	
	Strike:	1-1/4" x 4-7/8" (32 mm x 124 mm)	
100	Strike Gauge:	0.090" (2.3 mm)	

Certification: Roller Facepla Strike: Strike Gauge: Materials: Finishes: Fasteners: Notes:

Meets ANSI A156.16 for E09101 1" x 3-3/8" (25 mm x 86 mm) 1-1/4" x 4-7/8" (32 mm x 124 mm) 0.090" (2.3 mm) Brass US3, US4, US10, US10B, US15, US15A, US19, US26, US26D Two (2) #10 x 1-1/2" FPHWS, two (2) #12 x 3/4" FPHWS, and two (2) 12-24 x 1/2" FPHMS • Adjustable spring tension with nylon roller • Projection of roller is easily adjusted using screws on faceplate • Max projection of the roller is 3/8" (9.5 mm) allowing for variance in

door and frame clearance



COAT HOOKS



901P **Coat Hook - Short Single** Diameter:

1" (25 mm) 1-1/4" (32 mm) Projection: Materials: Brass Finishes: US3, US26D Fasteners: #14 x 1-1/4" wood thread Concealed mounting



937P Coat Hook Projections:

Materials: Finishes:

- 3-3/4" (95 mm) top hook
- 2-1/2" (63 mm) bottom hook Brass US3, US26D



902P **Coat Hook - Long Single** Diameter: 1" (25 mm) Projection: 2-1/2" (63 mm) Materials: Brass Finishes: US3, US26D Fasteners: #14 x 1-1/4" wood thread

Notes:

Notes:



903P **Coat Hook - Long Double**

Diameter: Projection: Materials: Finishes: Fasteners:

1" (25 mm) 2-1/2" (63 mm) Brass US3, US26D #14 x 1-1/4" wood thread

Concealed mounting

Notes:



936P

Coat Hook Single Angled

Base Diameter: Hook Diameter: Projection: Materials: Finishes: Notes:

1-15/16" (49 mm) 11/16" (17 mm) 3-5/16" (84 mm) Brass US3, US26D Concealed mounting

Concealed mounting



940P **Coat Hook - Double**

Overall Height: Top Projection: Bottom Projection: Material Thickness: Materials: Finishes: Fasteners:

4-11/16" (119 mm) 3-15/16" (100 mm) 2-1/8" (54 mm) 1/4" (6 mm) Brass US3, US26D Two (2) #10 x 1" FPHWS

941P

Coat Hook - Single Overall Height:

Projection: Material Thickness: Materials: Finishes: Fasteners:

2-5/16" (59 mm) 2-1/8" (54 mm) 1/4" (6 mm) Brass US3, US26D Two (2) #10 x 1" **FPHWS**

COAT HOOKS



945P

Overall Height: Projection: Materials: Finishes: Fasteners:

Double Coat Hook - Surface Mounting 5-1/2" (140 mm) 3-5/16" (84 mm) Brass US3, US26D Four (4) #10 x 1" FPHWS w/ anchors



952P Coat Hook - Single O/A Height: Projection: Materials: Finishes: Notes:

Double Coat Hook - Angled

956P

Overall Height:

Projection: Materials:

Finishes:

Notes:

2-13/16" (71 mm) 2-7/32" (56 mm) Brass US3, US26D Concealed mounting

5-11/16" (144 mm) 3-23/32" (95 mm)

Concealed mounting

Brass

US3, US26D



946P **Double Coat Hook -Concealed Mounting** Overall Height: 5-1/2" (140 mm) Projection: 3-11/16" (94 mm) Materials: Brass

Finishes: Fasteners:

Notes:



951P **Coat Hook - Double**

O/A Height: Projection: Materials: Finishes: Notes:

5-3/4" (146 mm) 2-3/4" (70 mm) Brass US3, US26D Concealed mounting

US3, US26D Two (2) #10 x 1"

FPHWS w/ anchors

Concealed mounting



957P

Coat Hook Projection: Base Diameter: Materials: Finishes: Fasteners:

1-3/4" (45 mm) 3/4" (19 mm) Brass US3, US26D One (1) #10 x 1" wood thread Concealed mounting

Notes:





PULLS - CLOSET/ POCKET/ SLIDING DOOR



22N Concealed Edge Pull Certification:

Size: Lever Extension: Materials: Finishes: Fasteners: Meets ANSI A156.14 for D2801 31/32" x 4-1/4" x 3/8" thick (25 mm x 108 mm x 9.5 mm) 2-19/32" (66 mm) Brass US3, US26D Two (2) #6 x 3/4" FPHWS



330D Pocket Door Latch

Certification:	Meets ANSI A156.14 for D0821
Size:	2-3/4" x 2-1/2" (70 mm x 64 mm)
Extension of Finger Piece:	1-3/8″ (35 mm)
Materials:	Brass
Finishes:	US3, US5, US10B, US15A, US19, US26, US26D
Fasteners:	Two (2) #6 x 5/8" OPHWS
Notes:	For use with 1-3/8" - 1-3/4" (35 mm - 45 mm) door



330L

Pocket Door Privacy Latch

Certification:	Meets ANSI A156.14 for D0831
Size:	2-3/4" x 2-1/2" (70 mm x 64 mm)
Extension of Finger Piece:	1-3/8" (35 mm)
Strike Size:	1" x 2-1/4" (25 mm x 57 mm)
Materials:	Brass
Finishes:	US3, US5, US10B, US15, US15A, US19, US26, US26D
Fasteners:	Two (2) #6 x 5/8" OPHWS and two (2) #6 x 3/4" FPHWS
Notes:	For use with 1-3/8" (35 mm) door



330M

Pocket Door Privacy Latch

Certification:	Meets ANSI A156.14 for D0831
Size:	2-3/4" x 2-1/2" (70 mm x 64 mm)
Extension of Finger Piece:	1-3/8″ (35 mm)
Strike Size:	1" x 2-1/4" (25 mm x 57 mm)
Materials:	Brass
Finishes:	US3, US5, US10B, US15, US15A, US19, US26, US26D
Fasteners:	Two (2) #6 x 5/8" OPHWS and two (2) #6 x 3/4" FPHWS
Notes:	For use with 1-3/4" (45 mm) door



2610 Flush Cup Finger Pull

Overall Diameter: Finger Pull Diameter: Pull Clearance: Projection: Materials: Finishes: Notes: 31/32" (24.5 mm) 3/4" (19 mm) 5/16" (8 mm) 1/32" (.8 mm) Solid brass US3, US4, US5, US10A, US15, US15A, US26, US26D, ABA • For use on bi-fold, by-pass or pocket applications

• Built-in prong design eliminates the need for screws or brads



PULLS - CLOSET/POCKET/SLIDING DOOR



2620 **Flush Cup Pull**

Flush Cup Pull	
Overall Diameter:	2-1/16″ (52 mm)
Finger Pull Diameter:	1-11/16" (43 mm)
Pull Clearance:	11/32" (8.7 mm)
Projection:	5/64" (2 mm)
Materials:	Solid brass
Finishes:	US3, US4, US5, US10A, US15, US15A, US26, US26D, ABA
Notes:	 For use on bi-fold, by-pass or pocket applications
	• Built-in prong design eliminates the need for screws or brads



2630 Flush Cup Pull

riusii Cup Puli	
Overall Diameter:	2-7/16″ (62 mm)
Finger Pull Diameter:	2-1/16″ (52 mm)
Pull Clearance:	11/32" (8.7 mm)
Projection:	3/32″ (2.4 mm)
Materials:	Solid brass
Finishes:	US3, US4, US5, US10A, US15, US15A, US26, US26D, ABA
Notes:	 For use on bi-fold, by-pass or pocket applications
	• Built-in prong design eliminates the need for screws or brads



2640 **Oblong Flush Pull**

Materials:

Finishes: Fasteners:

Notes:

Size:

1-5/16" x 2-3/4" (33 mm x 70 mm) Cup Clearance: 5/16" (8 mm) Solid brass US3, US4, US5, US10A, US15, US15A, US26, US26D, ABA Two (2) #6 x 5/8" OPHWS For use on bi-fold, by-pass or pocket applications



9558

Wood Knob Diameter: Materials: Notes:

1-1/2" (38 mm) Solid wood • For use on bi-fold applications • Will accept paint or stain



9566

Knob Diameter: Projection: Materials: Finishes: Fasteners: Notes:

1-1/4" (32 mm) 1″ (25 mm) Die Cast Zinc US3, US4, US5, US10A, US10B, US15, US15A, US26, US26D One (1) 8-32 x 1-3/4" PPHMS and one (1) 8-32 x 2" PPHMS For use on bi-fold applications on doors 3/4" (19 mm) to 1-3/8" (35 mm) thick





PULLS - CLOSET/POCKET/SLIDING DOOR



9567 Rose

RUSE	
Base Diameter:	1-3/4" (45 mm)
Projection:	15/32″ (12 mm)
Materials:	Die cast zinc
Finishes:	US3, US4, US5, US10A, US10B, US15, US15A, US26, US26D
Fasteners:	One (1) 8-32 x 1-3/4" PPHMS and one (1) 8-32 x 2" PPHMS
Notes:	• For use on bi-fold applications on doors 3/4" (19 mm) to 1-3/8" (35 mm) thick
	For use with 9566 knob



9865

Flush Cup Pull Projection:1-31/32" (50 mm)Projection:1-19/32" (40 mm)Projection:5/64" (2 mm) Materials: Tan color ABS plastic For use on bi-fold, by-pass or pocket applications Built-in prong design eliminates the need for screws or brads Notes:



9882

Pocket Door Edge Pull

Face Plate Size:	3/4" x 3 - 7/8" (19 mm x 98 mm)
Finger Pull Extends:	3/4" (19 mm)
Materials:	Solid brass
Finishes:	US3, US4, US10, US10B, US26, US26D
Fasteners:	Two (2) #6 x 5/8" FPHWS
Notes:	• Ideal for narrow and standard door thicknesses
	 Automatic spring return



9884

Pocket Door Edge Pull

21/32" x 3-1/2" (16.5 mm x 89 mm)
1-1/16" (27 mm)
Die cast zinc
US3
Two (2) #6 x 5/8" FPHWS
Ideal for narrow and standard door thicknesses





FILLER PLATES



336A

Size: Thickness: Materials:

336B

Thickness:

Materials:

Size:

Door Edge Filler Plate - 161 Prep 1-1/8" x 2-1/4" (29 mm x 57 mm) 0.134" (3.4 mm) Primed steel

1-1/4" x 8"

Primed steel

(32 mm x 203 mm)

0.180" (4.5 mm)

Door Edge Filler Plate - 86 Prep



336G Door Edge Filler Plate - Square 1-3/4" x 5" Size: (38 mm x 127 mm) Thickness: 0.134" (3.4 mm) Materials: Primed steel



336H **Door Edge Filler Plate - Beveled**

Size: Thickness: Materials: Notes:

336J

Size:

1-1/2" x 5" (38 mm x 127 mm) 0.134" (3.4 mm) Primed steel For handed doors



336C

Size: Thickness: Materials:

Door Face Filler Plate 1-3/4" (45 mm) diameter 0.055" (1.4 mm) Primed steel



Flush Bolt Strike Filler Plate - Frame 15/16" x 2-1/4" (24 mm x 57 mm) 0.083" (2.1 mm)

1" x 6-3/4"

Primed steel

(25 mm x 172 mm)

0.134" (3.4 mm)

Thickness: Materials:

Primed steel



336D

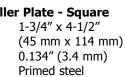
Size: Thickness: Materials:

Door Face Filler Plate 2-5/8" (67 mm) diameter 0.055" (1.4 mm) Primed steel



336E Door Edge Filler Plate - Square Size:

Thickness: Materials:



For handed doors



336L Hinge Filler Plate - Frame Size:

1-5/8" x 4-1/2" (41 mm x 114 mm) 0.134" (3.4 mm) Primed steel



336F

Size:

Notes:

Door Edge Filler Plate - Bevel 1-1/2" x 4-1/2" (38 mm x 114 mm) 0.134" (3.4 mm) Thickness: Primed steel Materials:



Flush Bolt Filler Plate - Door Size:

Thickness: Materials:

Thickness:

Materials:

2016 www.hagerco.com

FILLER PLATES



336M

Size: Thickness: Materials:

Hinge Filler Plate - Frame 1-5/8" x 5" (41 mm x 127 mm) 0.134" (3.4 mm) Primed steel



337A **Template Hinge Shim**

Size: Thickness: Materials:

1-7/16" x 4-1/2" (37 mm x 114 mm) 0.028" (0.7 mm) Primed steel



336N Latch Adapter Filler Plate - 86 to 161 Edge Prep Size: 1-1/4" x 8" (32 mm x 203 mm) 0.238" (6 mm) Thickness:



337B **Template Hinge Shim**

1-7/16" x 4-1/2" (37 mm x 114 mm) Thickness: 0.065" (1.7 mm) Materials: Primed steel



336P

Materials:

Size: Thickness: Materials:

Deadlock Strike Filler Plate - Frame 1-1/8" x 2-3/4" (29 mm x 70 mm) 0.083" (2.1 mm) Primed steel

Primed steel



337C **Template Hinge Shim** Size: Thickness: Materials:

1-7/16" x 5" (37 mm x 127 mm) 0.028" (0.7 mm) Primed steel



3360

Size: Thickness: Materials:

ASA Strike Filler Plate - Frame 1-1/4" x 4-7/8" (32 mm x 124 mm) 0.093" (2.4 mm) Primed steel



337D **Template Hinge Shim**

Size: Thickness: Materials:

1-7/16" x 5" (37 mm x 127 mm) 0.065" (1.7 mm) Primed steel



336R

Cylindrical Lock Strike Filler Plate -Frame

Size: Thickness: Materials:

1-1/8" x 2-3/4" (29 mm x 70 mm) 0.083" (2.1 mm) Primed steel



SIGNAGE

PUSH	350H 350L Engraved Plastic S Certification:	Sign - Push (350H) and Pull (350L) Meets ANSI A156.16 L03201
PULL	Materials: Lettering: Size:	0.125" (3.2 mm) thick plastic 3/4" (19 mm) Helvetica 2" x 4" (51 mm x 102 mm)
	Fasteners: Colors: Notes:	 Double-sided pressure sensitive tape or screws (specify) Brown (W1) with white lettering Black (W2) with white lettering Blue (W3) with white lettering Silver (B1) with black lettering Gold (B2) with black lettering Signs are individually packed in a poly bag

MEN

WOMEN

350M 350W Engraved Plastic Sign - Men (350M) and Women (350W)		
Certification:	Meets ANSI A156.16 L03201	
Materials:	0.125" (3.2 mm) thick plastic	
Lettering:	3/4" (19 mm) Helvetica	
Size:	2" x 5" (51 mm x 127 mm)	
Fasteners:	Double-sided pressure sensitive tape or screws (specify)	
Colors:	 Brown (W1) with white lettering 	
	 Black (W2) with white lettering 	
	 Blue (W3) with white lettering 	
	 Silver (B1) with black lettering 	
	 Gold (B2) with black lettering 	
Notes:	Signs are individually packed in a poly bag	

635

350R

Engraved Plastic Sign - Number

Certification:	Meets ANSI A156.16 L03201
Materials:	0.125" (3.2 mm) thick plastic
Lettering:	3/4" (19 mm) Helvetica
Size:	2" x 4" (51 mm x 102 mm)
Fasteners:	Double-sided pressure sensitive tape or screws (specify)
Colors:	Brown (W1) with white lettering
	Black (W2) with white lettering
	Blue (W3) with white lettering
	Silver (B1) with black lettering
Notes:	 Signs are individually packed in a poly bag
	Please note numbers to be engraved when ordering
	5



351H | 351L

Engraved Plastic Sign - Push (351H) and Pull (351L)		
Certification:	Meets ANSI A156.16 L03201	
Materials:	0.125" (3.2 mm) thick plastic	
Lettering:	3/4" (19 mm) Helvetica	
Size:	1" x 4-1/2" (25 mm x 114 mm)	
Fasteners:	Double-sided pressure sensitive tape or screws (specify)	
Colors:	 Brown (W1) with white lettering 	
	 Black (W2) with white lettering 	
	 Blue (W3) with white lettering 	
	 Silver (B1) with black lettering 	
	 Gold (B2) with black lettering 	
Notes:	Signs are individually packed in a poly bag	





SIGNAGE



352M 352W Engraved Plastic Sign - Men (352M) and Women (352W)		
Certification:	Meets ANSI A156.16 L03201	
Materials:	0.125" (3.2 mm) thick plastic	
Lettering:	3/4" (19 mm) Helvetica	
Size:	352M - 2-1/2" x 6" (64 mm x 152 mm)	
	352W - 2-1/2" x 7" (64 mm x 178 mm)	
Fasteners:	Double-sided pressure sensitive tape or screws (specify)	
Colors:	 Brown (W1) with white lettering 	
	 Black (W2) with white lettering 	
	 Blue (W3) with white lettering 	
	 Silver (B1) with black lettering 	
	 Gold (B2) with black lettering 	
Notes:	Signs are individually packed in a poly bag	

Notes:

Restroom

354A | 354B

Restrooms

	-	
Engraved Plastic Sign - Restroom(s)		
Certification:	Meets ANSI A156.16 L03201	
Materials:	0.125" (3.2 mm) thick plastic	
Lettering:	3/4" (19 mm) Helvetica	
Size:	2" x 6" (51 mm x 127 mm)	
Fasteners:	Double-sided pressure sensitive tape or screws (specify)	
Colors:	 Black (W2) with white lettering 	
	 Blue (W3) with white lettering 	
Notes:	Signs are individually packed in a poly bag	

MEN

360M | 360W

WOMEN

Engraved Metal Sign - Men (360M) and Women (360W) Certifie

Certification:	Meets ANSI A156.16 L03201
Materials:	0.050" (1.3 mm) thick metal
Lettering:	3/4" (19 mm) Helvetica black filled
Size:	2" x 6" (51 mm x 152 mm)
Fasteners:	Double-sided pressure sensitive tape or screws (specify)
Finishes:	US3, US28, US32D
Notes:	Signs are individually packed in a poly bag

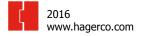


361H | 361L

Engraved Metal Sign - Push (361H) and Pull (361L) Certif



Certification:	Meets ANSI A156.16 L03201
Materials:	0.050" (1.3 mm) thick metal
Lettering:	3/4" (19 mm) Helvetica black filled
Size:	2" x 4" (51 mm x 102 mm)
Fasteners:	Double-sided pressure sensitive tape or screws (specify)
Finishes:	US3, US10B, US28, US32D
Notes:	Signs are individually packed in a poly bag



SIGNAGE



362H | 362L

Engraved Metal Sign - Push (362H) and Pull (362L)

Certification:	Meets ANSI A156.16 L03201
Materials:	0.050" (1.3 mm) thick metal
Lettering:	3/4" (19 mm) Helvetica black filled
Size:	1" x 4-1/2" (25 mm x 114 mm)
Fasteners:	Double-sided pressure sensitive tape or screws (specify)
Finishes:	US3, US10B, US28, US32D
Notes:	Signs are individually packed in a poly bag



364M | 364S

Plastic International Handicap Symbol Certification: Meets ANSI A156.16 LC

Certification:	Meets ANSI A156.16 L03201
Materials:	0.0625" (1.6 mm) thick plastic raised HANDICAP symbol
Size:	364M - 4" x 4" (102 mm x 102 mm)
	364S - 3" x 3" (76 mm x 76 mm)
Fasteners:	Double-sided pressure sensitive tape standard or screws (specify)
Colors:	Blue (W3) with raised white symbol
Notes:	Signs are individually packed in a poly bag



364N

Engraved International No Smoking Symbol

Certification:	Meets ANSI A156.16 L03201
Materials:	0.125" (3.2 mm) thick plastic
Size:	6″ x 6″ (152 mm x 152 mm)
Fasteners:	Pressure sensitive tape standard or screws (specify)
Colors:	Red (W4) with raised white symbol
Notes:	Signs are individually packed in a poly bag



364L

Plastic Internation	al Handicap Symbol
Certification:	Meets ANSI A156.16 L03201
Materials:	0.125" (3.2 mm) thick plastic 1/32" (0.8 mm) raised HANDICAP symbol
Size:	6" x 6" (152 mm x 152 mm)
Fasteners:	Double-sided pressure sensitive tape standard or screws (specify)
Colors:	 Brown (W4) with raised white symbol
	 Black (W2) with raised white symbol
	 Blue (W3) with raised white symbol
Notes:	Signs are individually packed in a poly bag



WOMEN

365M | 365W

ADA Tactile Signage - Men (365M) and Women (365W)		
Certification:	Meets ANSI A156.16 L03201	
Materials:	0.125" (3.2 mm) thick plastic	
Size:	6" x 8" (152 mm x 203 mm)	
Fasteners:	Double-sided pressure sensitive tape	
Colors:	 Brown (W1) with raised white symbol 	
	 Black (W2) with raised white symbol 	
	 Blue (W3) with raised white symbol 	
Notes:	 Signs are individually packed in a poly bag 	

• Grade 2 Braille Translation conforming to section 4.30 requirements





SIGNAGE



366R

Meets ANSI A156.16 L03201
0.125'' (3.2 mm) thick plastic
2-1/2" x 5" (64 mm x 127 mm)
Double-sided pressure sensitive tape
Brown (W1) with raised white lettering
Black (W2) with raised white lettering
Blue (W3) with raised white lettering
 Signs are individually packed in a poly bag
• Grade 2 Braille Translation conforming to section 4.30 requirements
 Please note numbers to be engraved when ordering



366S

ADA Tactile Signage - Stairs		
Certification:	Meets ANSI A156.16 L03201	
Materials:	0.125" (3.2 mm) thick plastic	
Size:	6" x 8" (152 mm x 203 mm)	
Fasteners:	Double-sided pressure sensitive tape	
Colors:	 Brown (W1) with white symbol and lettering 	
	 Black (W2) with white symbol and lettering 	
	 Blue (W3) with white symbol and lettering 	
Notes:	 Signs are individually packed in a poly bag 	
	• Grade 2 Braille Translation conforming to section 4.30 requirements	



368E

ADA Tactile Signage - Exit		
Certification:	Meets ANSI A156.16 L03201	
Materials:	0.125" (3.2 mm) thick plastic	
Size:	6″ x 8″ (152 mm x 203 mm)	
Fasteners:	Double-sided pressure sensitive tape	
Colors:	 Brown (W1) with white symbol and lettering 	
	 Black (W2) with white symbol and lettering 	
	 Blue (W3) with white symbol and lettering 	
Notes:	 Signs are individually packed in a poly bag 	
	• Grade 2 Braille Translation conforming to section 4.30 requirements	



WOMEN

368M 368	
ADA Tactile Sign	age - Men (365M) and Women (365W) with Handicap
Certification:	Meets ANSI A156.16 L03201
Materials:	0.125" (3.2 mm) thick plastic
Size:	6" x 8" (152 mm x 203 mm)
Fasteners:	Double-sided pressure sensitive tape
Colors:	 Brown (W1) with white symbol and lettering
	 Black (W2) with white symbol and lettering
	 Blue (W3) with white symbol and lettering
Notes:	 Signs are individually packed in a poly bag
	Grade 2 Braille Translation conforming to section 4.30 requirements



SIGNAGE



368U

ADA Tactile Signage - Unisex	
Certification:	Meets ANSI A156.16 L03201
Materials:	0.125" (3.2 mm) thick plastic
Size:	8" x 8" (203 mm x 203 mm)
Fasteners:	Double-sided pressure sensitive tape
Colors:	 Brown (W1) with white symbol and lettering
	 Black (W2) with white symbol and lettering
	 Blue (W3) with white symbol and lettering
Notes:	 Signs are individually packed in a poly bag
	• Grade 2 Braille Translation conforming to section 4.30 requirements



369L | 369R

ADA Tactile Signage - Access Left (369L) and Access Right (369R)		
Certification:	Meets ANSI A156.16 L03201	
Materials:	0.125" (3.2 mm) thick plastic	
Size:	6" x 8" (152 mm x 203 mm)	
Fasteners:	Double-sided pressure sensitive tape	
Colors:	 Brown (W1) with white symbol and lettering 	
	 Black (W2) with white symbol and lettering 	
	 Blue (W3) with white symbol and lettering 	
Notes:	 Signs are individually packed in a poly bag 	
	• Grade 2 Braille Translation conforming to section 4.30 requirements	



370U | 370W | 370M ADA Tactile Signage - Restroor

3/00 3/01	5701	
ADA Tactile Signage - Restroom, Men, and Women		
Certification:	Meets ANSI A156.16 L03201	
Materials:	9/16" (14.3 mm) plastic	
Size:	• 370U - 12" (305 mm) diameter	
	• 370W - 12" (305 mm) diameter	
	• 370M - 10-1/2" (267 mm) side	
Fasteners:	Double-sided pressure sensitive tape	
Color:	Blue (W3) with white raised symbol and lettering	
Notes:	Signs are individually packed in a poly bag	
	• Grade 2 Braille Translation conforming to section 4.30 requirements	









MISCELLANEOUS



274B

Door Guard Protection Plate

Size: Materials: Finishes: Notes:

Brass

1-1/8" x 1" x 1/2" (28.5 mm x 25 mm x 12.5 mm)

- US3, US4, US10, US10B, US15, US26, US26D
- Used when additional protective plate is required for frame application
- Mounted with double-sided tape
- To be used with the 274D



274C Shim for Door Guard

• 1-1/16" X 1-5/8" (27 mm X 41 mm) • 1-1/8" x 1-1/16" (29 mm x 27 mm) 3/32" (2.3 mm) Black rubber To be used with the 274D



274D **Door Guard**

Notes:

Thickness: Materials:

Size:

Door Guaru	
Certification:	Meets ANSI A156.16 for L13041
Arm Length:	4-1/2" (114 mm)
Materials:	Brass
Finishes:	US3, US4, US10, US10B, US15, US26, US26D
Fasteners:	Three (3) #6 x 1-1/2" OPHWS, four (4) #6 x 3/4" OPHWS, and seven (7)
	6-32 x 12" OPHMS
Notes:	 Permits door to be slightly opened to allow viewing
	Hinged bar allows the door guard to be positioned 180 degrees away from the door

- when not in use
- Includes door guard protective plate 274B



277D **Door Guard**

300D

Door Guard	
Certification:	 Meets NFPA 80 5.2.13.3
	 Meets NFPA 80 5.2.4.2(9)
	ADA Compliant Arm
Size	• Base: 2-5/8" H x 1-9/16" W
	Projection: 2-3/16"
Materials:	Cast zinc
Finishes:	US3, US4, US10B, US15, US26, US26D
Fasteners:	• Three (3) #12 x 1- 3/4" FPHSMS
	Three (3) 12-24 machine screws



Chain Door Check Meets ANSI A156.16 for L02231 Certification: Lengths: • 25-1/2" (648 mm) recommended for use with 36" (914 mm) wide door • 30-1/2" (775 mm) recommended for use with 42" (1067 mm) wide door Base Plate: 1-1/2" x 1-1/2" (38 mm x 38 mm) Materials: Cast zinc base Galvanized steel chain • EDPM rubber cover Finish: US26D Fasteners: Ten (10) #8 x 1" FPHSMS Notes: Tear resistant grey vinyl cover Can be ordered through door mounting with grommet nut sets at extra charge • 440 pound load strength • Designed for full size exterior doors



MISCELLANEOUS



301D **Residential Stop**

Certification: Materials: Finishes: Notes:

Meets ANSI A156.16 for L02223 Wrought steel with rubber bumpers 2C, US3

- Works with 1/4" (6 mm) and 5/16" (8 mm) hinge pins
- For use where standard door stops are not desirable
- Positive slip proof design
- Adjustable from 70 degrees to 100 degrees
- Must purchase an NRP hinge for use with this pinstop



303W Handrail Bracket

Certification:

Materials:

Finishes:

Fasteners:

Base Diameter:

Meets ANSI A156.16 for L03061 3-5/32" (80 mm) Base to Center of Rail: 2-3/4" (70 mm) Brass US3, US4, US10, US10B, US15A, US19, US26, US26D Three (3) #10 x 1-1/4" FPHWS, three (3) plastic anchors, three (3) 10-24 x 13/16" FPHMS, and three (3) 10-24 lead anchors



305D

Wire Pull Certification: Diameter of Rod: Projection: CTC Lengths: Materials: Finishes: Fasteners:

Meets ANSI A156.9 for B02011 5/16" (7.9 mm) 1-9/32" (32.5 mm) 3" (76 mm), 3-1/2" (89 mm), 4" (102 mm) Brass US3, US4, US10, US10B, US26, US26D Two (2) 8-32 x 1" TPHMS



307D

Door Silencer Certification: Diameter: Projection: Materials: Notes:

Meets ANSI A156.16 for L03011 1/2" (13 mm) 1/8" (3 mm) Rubber • For use with metal frames

• Proper installation eliminates door rattle and provides constant tension for door latches or locks



308D

Door Silencer Certification: Projection: Base: Length: Materials: Notes:

Meets ANSI A156.16 for L0302 9/64" (3.5 mm) 3/8" x 3/4" (9.5 mm x 19 mm) 3/4" (19 mm) Rubber For use with wood frames • Eliminates door rattle when door is latched

• Proper installation eliminates door rattle and provides constant tension for door latches or locks





MISCELLANEOUS



310C

Strike:

Materials:

Finishes:

Notes:

Conversion Kit Filler Plate:

1-1-8" x 3-3/8" (29 mm x 86 mm) 1-11/16" x 2-1/4" (43 mm x 57 mm) Brass US10B, US26D • Packed with filler plate, strike and fasteners • Change door from Roller Latch to Push/Pull Latch

322V Wro

Wrought Door Knocker with Viewer (115°)		
ation: M	ts ANSI A156.16 for L03163	
2-	16" x 3-1/4" (56 mm x 83 mm)	
als: Br	S	
s: US	, US4, US10, US26D	
ers: Tł	e (3) #6 x 3/4" TPHSMS	
ing: Av	lable up to four characters	
Re	uires $1/2''$ (13 mm) hole for viewer	
ation: M 2- als: Br s: U! ers: Th ing: Av	ts ANSI A156.16 for L03163 16" x 3-1/4" (56 mm x 83 mm) is , US4, US10, US26D ee (3) #6 x 3/4" TPHSMS lable up to four characters	



334V

Door Knocker with Viewer (115°)

Certification:	Meets ANSI A156.16 for L03163	
Size:	3-9/16" x 6-3/4" (90.5 mm x 171.5 mm)	
Materials:	Solid Cast Brass	
Finishes:	US3, US4, US10, US10B, US26, US26D	
Fasteners:	Two (2) #8 finish washers	
	• Two (2) 7-32 x 1-7/8" OHMS for 1-5/8" doors	
	• Two (2) 7-32 x 2" OHMS for 1-3/4" doors	
Engraving:	Available up to four characters	
	•	



1755 115° Door Viewer

Certification: Materials: Finishes: Door Thickness: Notes:

Meets ANSI A156.16 for L03223 Brass US3, US4, US5, US10A, US15, US15A, US26, US26D 1-3/8" - 2-1/8" thick, adjustable • For doors up to 2-1/8" (54 mm) thick, adjustable • Requires 1/2" (13 mm) hole for viewer

- Tamper resistant
- 90 minute fire-rated
- One-way viewer



MISCELLANEOUS



1756 185° Door Viewer

Certification: Materials: Finishes: Notes:

Meets ANSI A156.16 for L03223 Brass US3, US4, US5, US10A, US15, US15A, US26, US26D

- For doors up to 2-1/8" (54 mm) thick, adjustable
- Requires 9/16" (14 mm) hole for viewer
- Tamper resistant
- 90 minute fire-rated
- One-way viewer



1758 115° Door Viewer with Privacy Flap Certification: Meets ANSI A156. Materials: Brass

Finishes:

Notes:

Meets ANSI A156.16 for L03223 Brass US3, US10A, US26, US26D • Requires 1/2" (13 mm) hole for viewer • For doors 1-3/8" (35 mm) to 2-1/8" (54 mm) thick, adjustable

- Tamper resistant
- 90 minute fire-rated
- One-way viewer
- Flap diameter 3/4"

185° Door Viewer with Pricvacy FlapCertification:Meets ANSI A156.10Materials:BrassFinishes:US3, US10A, US26,

1759

Notes:

Meets ANSI A156.16 for L03223 Brass US3, US10A, US26, US26D • Requires 9/16" (14 mm) hole for viewer

- For doors 1-3/8" (35 mm) to 2-1/8" (54 mm) thick, adjustable
- Tamper resistant
- 90 minute fire-rated
- One-way viewer
- Flap diameter 3/4"



1765

Privacy Flap for Use with Hager 115° Door Viewer (1755)

Materials: Finishes: Notes:

Brass US3, US10A, US26, US26D Flap diameter - 3/4″



1766

Privacy Flap for Use with Hager 185° Door Viewer (1756)

Materials: Finishes: Notes: Brass US3, US10A, US26, US26D Flap diameter - 3/4"







208

Arm: Materials:

Finishes:

Notes:

Fasteners:

Kick Down Door Stop Base: 1-5

1-5/8" x 1-7/8" (41 mm x 48 mm)
3-7/8" (98 mm)
Aluminum alloy
US3, US4, US5, US10A, US15A, US15, US26, US26D, ABA
Three (3) #6 x 3/4" FPHWS
Poly bag (1 each) with screws
Provides simple hold and release with a touch of the foot

• 3" (76 mm) max door to floor clearance



209

Floor Door Stop Height: Base Diameter: Tip Diameter: Materials: Finishes: Fasteners: Notes:

1-1/4" (32 mm) 1-3/32" (28 mm) 19/32" (15 mm) Zinc alloy US3, US4, US5, US10A, US15A, US15, US26, US26D, ABA One (1) #8 x 2" FPHWS • Non-marking white tip • 3/8" (9.5 mm) max door to floor clearance



210 Rigid Door Stop

3" (76 mm)

1" (25 mm)

US3, US26, AN #8 x 5/8" thread

Bumper made of rubber

Zinc alloy

11/16" (17.5 mm)

Projection: Tip Diameter: Base Diameter: Materials: Finishes: Fasteners: Notes:

Concession of the local division of the loca

211 Flexible Door Stop

Projection: Tip Diameter: Base Diameter: Materials: Finishes: Fasteners: Notes: 3-1/8" (79 mm) 9/16" (14 mm) 1" (25 mm) Steel US3, US4, US5, US10A, US10R, US15A, US15, US26, US26D, ABA One (1) #8 x 3/4" PPHWS • Bumper made of rubber • Flexible spring



RESIDENTIAL



212 Hinge Pin Door Bumper

Materials: Finishes: Notes:

Zinc alloy base US3, US4, US5, US10A, US10R, US15A, US15, US26, US26D, ABA • Non-marking white plastic tip

• For use where standard door stops are not desirable

U3, US4, US5, US10A, US15A, US15, US26, US26D, ABA

• For use with narrow trim

Seven (7) #6 x 3/4" FPHWS

•Poly bag (1 each) with screws

4 (102 mm)

Zinc alloy base

- Adjustable from 80 degrees to 120 degrees
- For use with residential hinges
- Works with 1/4" (6 mm) hinge pins

Provides extra security from inside doorLimits door opening when latch is thrown

-	0	
2		
0	0	J

1412

Door Guard Arm Length: Materials: Finishes: Fasteners: Notes:

4

1413 Flush Bolt Faceplate:

Bolt Diameter:

Bolt Throw:

Bolt Backset:

Materials:

Finishes:

Notes:

Fasteners:

Strike:

3/4" x 6" (19 mm x 181 mm) 7/8" x 1-3/4" (22 mm x 45 mm) 1/2" (13 mm) 15/16" (24 mm) 7/16" (11 mm) Brass faceplate with steel components US3, US4, US5, 10A, 10R, US15A, US15, US26D, ABA, AN Four (4) #6 x 3/4" FPHWS • Poly bag (1 each) with strikeplate and screws • Square corners



1414 Flush Bolt

Faceplate: Strike: Bolt Diameter: Bolt Throw: Bolt Backset: Materials: Finishes: Fasteners: Notes: 3/4" x 6" (19 mm x 181 mm) 7/8" x 1-3/4" (22 mm x 45 mm) 1/2" (12.7 mm) 15/16" (24 mm) 7/16" (11 mm) Brass faceplate with steel components US3, US4, US5, 10A, 10R, US15A, US15, US26, US26D, ABA, AN Four (4) #6 x 3/4" FPHWS • Poly bag (1 each) with strikeplate and screws • Bounded corners

> 2016 www.hagerco.com







1415 **Strike Plate**

Size: Finishes: Fasteners: Notes:

7/8" x 1-3/4" (22 mm x 45 mm) US3, US10A, US15A, US15, US26D Two (2) #6 x 3/4" FPHWS • For use with 1413 and 1414 Flush Bolts

• Packed (1 each) with Poly bag and screws



1416

Faceplate:

Bolt Throw:

Bolt Backset:

Materials:

Fasteners: Notes:

Finishes:

Strike:

Single Route Flush Bolt 3/4" x 7-1/8" (19 mm x 181 mm) 21/32" x 1-1/2" (17 mm x 38 mm) Bolt Diameter: 5/16" (8 mm) 7/8" (22 mm) 3/8" (9.5 mm) Brass faceplate with steel components US3, US4, US5, US10A, US10R, US15A, US15, US26, US26D, ABA Two (2) #8 x 1-1/2" FPHWS and two (2) #6 x 3/4" FPHWS • Poly bag (1 each) with strikeplate and screws • Rounded corners • Single route for quick and simple door prep

1418

Flush Bolt with Extension Rod

Faceplate:	23/32" x 7-3/8" (18 mm x 187 mm)
Strike:	5/8" x 1-1/2" (16 mm x 38 mm)
Bolt Diameter:	5/16″ (8 mm)
Bolt Throw:	3/4" (19 mm)
Bolt Backset:	3/8" (9.5 mm)
Extension Rod Length:	16" (406 mm)
Materials:	Brass faceplate with steel components
Finishes:	US3, US4, US5, US10A, US10R, US15A, US15, US26, US26D, ABA
Fasteners:	Two (2) #8 x 1-1/2" FPHWS and two (2) #6 x 3/4" FPHWS
Notes:	 Poly bag (1 each) with strikeplate and screws
	Rounded corners
	Circular we the few socials and simple descenses

• Single route for quick and simple door prep



1419

Flush Bolt with Extension Rod

Faceplate:	3/4" x 7-1/8" (19 mm x 181 mm)
Strike:	5/8" x 1-1/2" (16 mm x 38 mm)
Bolt Diameter:	5/16″ (8 mm)
Bolt throw:	3/4″ (19 mm)
Bolt Backset:	5/16" (8 mm)
Materials:	Brass faceplate with steel components
Fasteners:	Two (2) #8 x 1-1/2" FPHWS and two (2) #6 x 3/4" FPHWS
Finishes:	US3, US4, US10A, US10R, US15, US26, US26D, ABA, AN
Notes:	Single route for quick and simple door prep



RESIDENTIAL



1439 | BL6439

Magnetic Catch - Light Weight Catch: 1-1/16" x 2"

1-1/16" x 2" (27 mm x 51 mm) 7/8" x 1" (22 mm x 25 mm) Tan plastic case Two (2) #6 x 1/2" TPHWS and one (1) #4 x 1/2" FPHWS • Poly bag (1 each) with screws

- Double-sided magnet, self-aligning, 6 lb. pull
- Self aligning magnet insures maximum pull
- BL6439 is Builder's Pack Poly bag (1 each) with screws



1445

Strike:

Materials:

Fasteners: Notes:

Roller Latch Hole Diameter: Hole Depth: Materials: Finishes: Fasteners: Notes:

13/16" (21 mm) 1-1/8" (29 mm) Zinc alloy base US3, US4, US5, US10A, US10R, US15A, US15, US26, US26D, ABA Two (2) #4 x 3/4" FPHWS • Poly bag (1 each) with screws

- Designed for use on cabinets and lightweight doors
- Not intended for heavy weight applications



1446

Light Weight Ball Catch Faceplate: 1" x 2-1/4

Strike: Hole Diameter: Hole Depth: Materials: Finishes: Fasteners: Notes: 1" x 2-1/4" (25 mm x 57 mm) 1-3/8" x 2-1/4" (35 mm x 57 mm) 1" (25 mm) 1-1/4" (32 mm) Steel housing, brass strike, plated steel ball US3,US4, US5, US10A, US10R, US15A, US15, US26, US26D Four (4) #6 FPHWS • Designed for use on cabinets and light weight doors • Not intended for heavy weight applications

- Ball adjusts in and out for various door and frame clearances
- Poly bag (1 each) with steel screws



1447

Light Weight Ball Catch

Strike: Faceplate: Hole Diameter: Hole Depth: Materials: Finishes: Fasteners: Notes: 1-3/8" x 2-1/4" (35 mm x 57 mm) 1" (25 mm) diameter 15/16" (24 mm) 1-1/4" (32 mm) Zinc housing, brass strike, plated steel ball US3, US4, US5, US10A, US10R, US15A US15, US26, US26D Two (2) #6 FPHWS

- Designed for use on cabinets and light weight doors
- Not intended for heavy weight applications
- Ball adjusts in and out for various door and frame clearances
- Poly bag (1 each) with steel screws







1448 Strike Plate

Size: Material:

Finishes:

Notes:

Fasteners:

1-3/8" x 2-1/4" (35 mm x 57 mm) Brass US3, US4, US5, US10A, US10R, US15A, US15, US26, US26D, ABA Two (2) #6 FPHWS For use with 1446 and 1447 ball catches



1449 Drive In Ball C

Drive In Ball Catch		
Faceplate:	1" (25 mm) diameter	
Hole Diameter:	15/16″ (24 mm)	
Hole Depth:	1-1/4″ (32 mm)	
Materials:	Zinc housing, plated steel ball	
Finishes:	US4	
Packaging:	100 per box	
Notes:	• Ball catch designed for use on cabinets and light weight doors	
	 Not intended for heavyweight applications 	
	- Pall adjusts in and out for various door and frame clearances	

• Ball adjusts in and out for various door and frame clearances



BL6793 Pole Sockets

Outside Diameter: Materials: Notes:

2-7/16" (62 mm)

- Steel
 - For poles up to 1-3/8" (35 mm) diameter
 - Flange design prevents accidental knock out of pole
 - Poly bag (2 each) with screws



BL6794

Pole Sockets Outside Diameter: Materials: Notes:

2-3/16" (56 mm)
Plastic
For poles up to 1-3/8" (35 mm) diameter
Poly bag (2 each) with screws



1795 Closet Rod Pole Diameter:

Available Lengths:

Materials: Finishes: Fasteners: Notes: 1" (25 mm) 18" - 30" 30" - 48" 48" - 72" 72" - 96" 96" - 150" Steel with bright zinc finish White enamel Six (6) #8 x 1" TPH tapping screws • Quick mount end • High strength lock seam tubing

• Poly bag (1 each) with screws



RESIDENTIAL



1797 Shelf Bracket with 2-1/2" Drop

	ii Cii	Dia
Μ	ateri	als:
Fi	nishe	es:
Fa	aster	ners:

Steel ANSI B04051 White Enamel Two (2) #8 x 5/8" PPH tapping screws and two (2) #10 x 1-1/2" PPH tapping screws

- Notes:
- For shelf and rod support
- Heavy gauge steel construction embossed for added strength
- Holds 1-3/8" (35 mm) diameter rod
 Supports 12" (305 mm) shelf
- Bulk with screws
- 150 lbs. load rating



1798 ç

Shelf Bracket with 3" Drop			
Materials:	Steel ANSI B04051		
Finishes:	White Enamel		
Fasteners:	Two (2) $\#8 \times 5/8''$ PPH tapping screws and two (2) $\#10 \times 1-1/2''$		
	PPH tapping screws		
Notes:	 For shelf and rod support 		
	• Heavy gauge steel construction embossed for added strength		
	 Holds 1-3/8" (35 mm) diameter rod 		

- Supports 12" (305 mm) shelf
- Bulk with screws
- 150 lbs. load rating



1799

Shelf Bracket - Adjustable

	Materials:	Steel ANSI B04051
l	Finishes:	White Enamel
	Fasteners:	Two (2) #8 x 3/4" PPH tapping screws and two (2) #10 x 1-1/2"
		PPH tapping screws
	Notes:	 Adjustable shelf and rod support
		 Heavy gauge steel construction embossed for added strength
		 Holds 1-3/8" (35 mm) diameter rod
		- Supports 12" (205 mm) shalf

- Supports 12" (305 mm) shelf
- 3/4" (19 mm) adjustability
- Bulk with screws



1801

Shelf Bracket Materials: Finishes: Fasteners:

Notes:

Steel ANSI B04051 White enamel Two (2) #8 x 5/8" PPH tapping screws and two (2) #10 x 1-1/2" PPH tapping screws • Less rod support

- Heavy gauge steel construction embossed for added strength
- Supports 12" (305 mm) shelf
- Bulk with screws







6601

Handrail Bracket Projection: Base to Center of Rail: Materials: Finishes: Fasteners: Notes:

3-1/4" (82.5 mm) 2-3/4" (70 mm) Cast aluminum US3, US4, US5, US10A, US10R, US15, US15A, US26, US26D, ABA Three (3) #8 x 1-1/2" OPHWS and two (2) #8 x 3/4" OPHWS Poly bag (1 each) with wood screws and rail bracket



BL6610 Coat and Hat Hook

Upper Projection: Lower Projection: Material: Finishes: Fasteners: Notes:

2-13/16" (71 mm) 1-5/16" (33 mm) Cast steel US3, US4, US5, US10A, US15A, US15, US26, US26D, ABA Two (2) #6 x 3/4" FPHWS • Poly bag (1 each) with screws • Builder's pack

