

# **Classic Model Parts**

#### **Eyewash Bowls**



154-058 Impact-resistant plastic eyewash bowl, 10" diameter



□ 187-053 Corrosion-resistant stainless steel bowl, 10¾" diameter

#### **Dust Caps**



Eyewash dust caps only (sold individually; two required per eyewash). Yellow plastic tether. Approximately 1" x 1".



□ \$53-063

Dual Eye/Face wash dust caps only (sold individually; two required per eyewash). Beaded chain tether, 2<sup>1</sup>/<sub>4</sub>" x 1".



□ S53-310

Eyewash dust cap (sold individually; two required per eyewash). Beaded chain tether, 1" x 1".

# Sprayhead and Spray Ring Assemblies



□ **\$39-394** Eyewash sprayhead assembly with supply stem



S39-396 Eye/face wash sprayhead assembly with supply stem



S39-397 Eyewash and spray ring assembly with supply stem



Spray ring only; requires cross-connection yoke for attachment to eyewash



□ S39-681

Eye/face wash sprayhead assembly; stem not included

#### □ \$39-682 (not shown)

Eye/face wash sprayhead assembly for use with PVC unit only. Stem not included



□ \$45-2453

Eye/face wash (sprayheads only) Includes 2.4 GPM flow control inside each head. Total flow from dual heads is 4.8 gpm

Page 1 of 8 3/5/2018 This information is subject to change without notice. Bradley\_SafetyReplacementParts



# **Classic Model Parts**

#### Eyewash Ball Valves, Handles and Hardware



#### □ S45-122

Plastic eyewash handle with 1/2" brass NPT stay-open ball valve and hardware

- □ S45-123 Plastic eyewash handle with hardware
- □ 128-135 Plastic eyewash handle only
- □ S27-282

Brass 1/2" NPT stayopen ball valve only



#### □ S30-070

Stainless steel eyewash handle with 1/2" brass NPT stay-open ball valve and hardware

- □ S30-071 Stainless steel eyewash handle with hardware
- □ S08-336

Stainless steel eyewash handle only

□ S27-282

Brass 1/2" NPT stayopen ball valve only



#### □ S30-072

For stainless steel hinged dust covers only. Stainless steel eyewash handle with 1/2" brass NPT stay-open ball valve and hardware

□ \$30-087

For stainless steel hinged dust covers only. Stainless steel eyewash handle with hardware

### □ S27-282

Brass 1/2" NPT stay-open ball valve only



#### □ S30-074

For S19-270BL (left-hand) eyewash only. Stainless steel eyewash handle with 1/2" brass NPT stay-open ball valve and hardware

#### □ S30-075

For S19-270BL (left-hand) eyewash only. Stainless steel □ S30-111 eyewash handle with hardware

#### □ S27-282

Brass 1/2" NPT stay-open ball valve only

#### handle without dust cover with 1/2" stainless steel NPT stayopen ball valve

□ S30-109

□ S30-110

stay-open valve

□ S30-116

316 stainless steel eyewash handle with hardware

Stainless steel eyewash handle

Stainless steel eyewash handle

with 1/2" vented stainless steel

NPT stay-open ball valve

316 stainless steel eyewash

with 1/2" stainless steel NPT



#### □ S30-112

Stainless steel eyewash handle with dust cover with 1/2" stainless steel NPT stay-open ball valve



#### □ S08-338

For all-stainless steel units only. Stainless steel eyewash handle (can only be used with S27-287 ball valve)

#### □ S08-338SS

For all 316 stainless steel units only. 316 stainless steel evewash handle (can only be used with S27-287 ball valve)

□ S27-287 Stainless steel 1/2" NPT stay-open ball valve Discontinued 4/1/2013

> © 2018 Bradley P.O. Box 309. Menomonee Falls. WI 53052-0309 +1 262 251 6000 800 BRADLEY (800 272 3539) bradleycorp.com

Page 2 of 8 3/5/2018 This information is subject to change without notice. Bradley\_SafetyReplacementParts



- S30-109 or S08-338 are available for replacement parts.



# **Classic Model Parts**

#### Stem Assemblies, Spacers and Flow Restrictors

Sprayhead Assembly	Galvanized Fixture with	Galvanized Fixture with	Standard Stainless	316 Stainless Steel
	Plastic Bowl	Stainless Steel Bowl	Steel Fixture	Fixture
Eyewash Only	S21-071 (stem)	S21-071 (stem)	S21-072 (stem)	S21-075 (stem)
	113-1185 (stem spacer)	113-1159 (stem spacer)	113-1159 (stem spacer)	113-1159 (stem spacer)
Eye/Face Wash with Spray Ring	S21-073 (stem) 113-1185 (stem spacer)	S21-073 (stem) 113-1159 (stem spacer)	S21-074 (stem) 113-1159 (stem spacer)	None
Eye/Face Wash with Dual Black Heads	113-1150 (stem)	113-1150 (stem)	113-1151 (stem)	None

Spacers 113-1159 and 113-1185 are required for units that shipped on or before 11/2/2005.

#### **Stem Assemblies**



#### □ \$21-071

Brass stem assembly with flow restrictor; for units with eyewash only

#### □ 113-1150

Brass stem only; for units with dual black eye/face wash heads



#### 🗆 S21-072

stainless steel stem assembly with flow restrictor; for stainless steel units with eyewash only

#### 🗆 S21-075

316 stainless steel stem assembly with flow restrictor; for 316 stainless steel units (with eyewash) only

#### 🗆 113-1151

stainless steel stem only; for stainless steel units with dual black eye/face wash heads



□ **S21-073** Brass stem assembly

with flow restrictor; for units with eyewash and spray ring only



□ S21-074 stainless steel stem assembly with flow restrictor; for stainless steel units with eyewash and spray ring only

## Stem Spacers



□ **113-1159** Stainless steel stem spacer; for use in units with stainless steel bowl

Bradley\_SafetyReplacementParts

This information is subject to change without notice.

Page 3 of 8



3/5/2018

□ **113-1185** Black plastic stem spacer; for use in units with yellow plastic bowl





□ 125-167

3.7 GPM pink flow restrictor; for eyewash with face spray ring only (stem not included)



□ 125-032

3.5 GPM black flow restrictor; for swing-activated and swing-down units



# **Halo Model Parts**

#### **Covers and Bowl Kits**



□ **187-320** Plastic bowl



S90-390 Plastic bowl cover kit



□ **S90-391** Stainless steel bowl kit

316 stainless steel bowl kit

□ \$90-392



Stainless steel bowl cover kit

**Sprayhead Assemblies** 



□ **S05-190** Sprayhead assembly



□ **S05-192** Sprayhead assembly



 S05-204
 304 Stainless steel sprayhead assembly

 S05-205
 316 Stainless steel sprayhead assembly

**O-ring and Flow Control** 

# Dust Cover Kits



S45-2675
Eyewash cover kit



S45-2676
Eye/Face wash cover kit

#### **Ball Valves**



□ S27-327 Chrome-plated brass ½" ball valve

#### $\square$ S27-328 (not shown)

Stainless steel 1/2" ball valve

□ **S65-339** O-ring and Screen

# □ \$88-068

# O-ring and flow control

# 0 - 10 XX

#### □ **\$08-390** Handle Kit

Handle Kit

Page 4 of 8 3/5/2018 This information is subject to change without notice. Bradley\_SafetyReplacementParts



# Spintec<sup>™</sup> Showerhead and Drench Shower Parts

- · Includes integral 22gpm flow restrictor
- Fully distributes water throughout spray pattern
- · Compact design minimizes footprint in your facility



□ S24-192 Plastic shroud and ring (showerhead not included)



□ S24-195

Plastic shroud with ring, plastic showerhead and 1" diameter 90° elbow



#### □ 128-156A

Drench shower handle for standard (non-barrier-free) units (251/2" x 9")

#### □ 128-156B

Drench shower handle for flush-mount (non-barrier-free) units (36" x 9")

#### □ 128-156G

Page 5 of 8

Drench shower handle for heat trace units (27" x 9")

This information is subject to change without notice.

Bradley\_SafetyReplacementParts



□ S24-193 IStainless steel shroud and ring (showerhead not included)



□ S24-196

Stainless steel shroud with ring, plastic showerhead and 1" diameter 90° elbow



#### □ 128-156C

Drench shower handle (48" x 9")

#### □ 128-156D

Drench shower handle (standard; shipped with barrier-free showers) (451/2" x 9")

#### □ 128-156E

Drench shower handle (57" x 9")

#### □ 128-156F

3/5/2018

Drench shower handle (69" x 9")



□ S24-194 Plastic showerhead and 1" diameter 90° elbow







#### □ S24-202

Plastic showerhead, white steel in-ceiling recessed shroud assembly, ring, coupling and 1" diameter 90° elbow



#### □ S30-059

Chrome-plated brass 1" NPT ball valve with lever - recommended for optimal performance

- □ S27-278
- Chrome-plated brass 1" NPT ball valve only
- □ \$30-061 (not shown) Stainless steel 1" NPT ball valve with lever

# □ S27-276 (not shown)

ball valve only

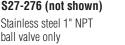


#### □ S19-0011

Self-closing ball valve NOTE: Self-closing ball valves are not ANSI Z358.1 compliant Appendix B3. However an exception may be made in a 'school laboratory' situation. Contact local authorities regarding specific application

© 2018 Bradley P.O. Box 309. Menomonee Falls. WI 53052-0309 +1 262 251 6000 bradleycorp.com

# 800 BRADLEY (800 272 3539)





# **Drench Hose Parts**

#### Hoses



□ S89-002 8' thermoplastic hose; yellow

□ S89-003 6' stainless steel hose



□ 269-053 12' thermoplastic hose; yellow



□ 269-054 25' thermoplastic hose; yellow



□ S27-265 Replacement valve only

#### **Hose Guide Bracket**



□ 140-226 Drench hose guide bracket

# **Backflow Prevention**



□ S27-303 Dual-check

backflow preventer compliant with ASSE 1024 & CSA B64.6 Watts Series 7



Dual-check vacuum breaker compliant with CSA B64.6 Watts Series 9



□ S45-2310

Dual-check backflow preventer compliant with ASSE 1012 Watts Series 9D; includes fittings for easy installation

#### **Drench Hose Replacement Part Valves**



```
□ S39-817
```

Replacement valve with drench hose sprayhead

Page 6 of 8 3/5/2018 This information is subject to change without notice. Bradley\_SafetyReplacementParts



# Other

# **Safety Signs and Tags**





□ 114-050 Drench shower sign



Eyewash sign



□ 114-052 Combination drench shower and eyewash sign



□ 114-050E International safety drench shower sign



□ 114-051E International safety eyewash sign



□ 114-052E International safety combination drench shower and eyewash sign

### **Foot Treadle Kits**



#### □ S45-572

Foot treadle and hardware kit (with 3-foot chain) for standard pedestal-mounted eyewashes and combination shower/eyewash units with hand operation; provides supplemental foot operation

#### □ \$45-1314\$\$

Type 316 stainless steel foot treadle and standard stainless steel hardware kit for stainless steel pedestal-mounted eyewashes and combination shower/eyewash units

#### □ S45-1314SS16

Type 316 stainless steel foot treadle and 316 stainless steel hardware kit for Type 316 stainless steel pedestal-mounted eyewashes and combination shower/eyewash units





- □ S19-949 On-Site Eyewash Kit Includes replacement cap, nine foam liners, inspection tag
- □ 269-1379 On-Site Water Foam Liner

Perforated foam liner (sold individually)

Page 7 of 8 3/5/2018 This information is subject to change without notice. Bradley\_SafetyReplacementParts



□ 133-140 Gravity fed tank

## **Miscellaneous Supplies**

0 Bradlev @

Data Sayad Datan Ditara Data Byrat

□ 204-421

Inspection Tag

(sold individually)



#### □ 269-964 Safety yellow touch-up

paint. 12-oz. aerosol



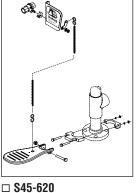
© 2018 Bradley P.O. Box 309. Menomonee Falls. WI 53052-0309 +1 262 251 6000 800 BRADLEY (800 272 3539)

bradleycorp.com



□ S39-395 Foot treadle and hardware kit for wallmounted eyewashes with hand operation; provides supplemental

foot operation



Foot treadle and hardware kit for model S19-310PVC combination drench shower and eyewash unit with hand operation; provides supplemental foot operation



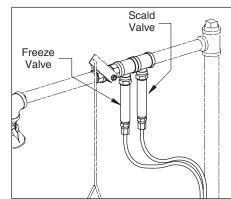
# Other

#### **Freeze and Scald Protection Kits**

- Freeze protection valves completely open at 35°F (1.6°C) and closes at 45°F (7.2°C)
- Scald protection valves completely open at 105°F (40.5°C) and closes at 85°F (29.4°C)

Classic combination units require both drench shower and eyewash protection valves.





#### □ \$45-1703

Freeze protection replacement valve for drench showers and eyewashes

#### □ \$45-1702

Scald protection replacement valve for drench showers and eyewashes

#### **Optional Adapters**

#### □ 153-395

Female, <sup>13</sup>/16" x 24 — Chrome

#### □ 153-396

Male, ¾" NPSM — Chrome

#### □ 153-401

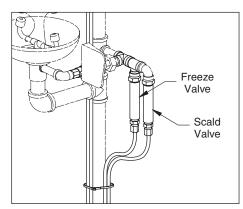
Female, ¾" (Garden Hose) — Chrome

#### □ S45-1987

Freeze protection kit for drench showers; includes freeze protection valve, tee, nipples, compression fitting, ball valve, tubing and cable tie

#### □ \$45-1990

Scald protection kit for drench showers; includes scald protection valve, tee, nipples, compression fitting, ball valve, tubing and cable tie



#### □ S45-1986

Freeze protection kit for eyewashes; includes freeze protection valve, tee, nipples, compression fitting, ball valve, tubing and cable tie

#### 🗆 S45-1989

Scald protection kit for eyewashes includes scald protection valve, tee, nipples, compression fitting, ball valve, tubing and cable tie