

# **Product Materials**

**CABINET:** 0.030-inch/22-ga. (0.76 mm) stainless steel with exposed surfaces in architectural satin finish. Welded construction with seamless corners and burr-free edges.

**FLANGE:** 0.030-inch/22-ga. (0.76 mm) stainless steel with exposed surfaces in architectural satin finish. One piece seamless construction, 1" wide with  $\frac{1}{4}$ " return.

**DOORS:** 0.036-inch/20-ga. (0.92 mm) stainless steel with full length piano hinge and tumbler lock keyed like other Bradley units. Front of door has matching curvature to other Bradley Diplomat washroom accessories.

**TOWEL DISPENSER:** 0.030-inch/22-ga. (0.76 mm) stainless steel with exposed surfaces in architectural satin finish. Rolled edge on towel dispenser opening.

**WASTE CONTAINER:** 0.036-inch/20-ga. (0.92 mm) stainless steel with exposed surfaces in architectural satin finish. All welded construction. Secured to cabinet with tumbler lock keyed like other Bradley units. Front of cabinet has matching curvature to other Bradley Diplomat washroom accessories.

## Capacity

Towel Dispenser — 800 multi fold or 600 C-fold paper towels. Waste Container — 12 gal. (1.6 cu. ft.)

# **Operation**

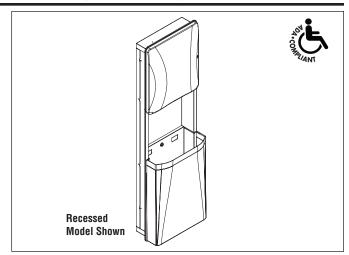
Towel dispenser holds multi-fold or C-fold towels without use of special adapter. Receptacle removable for servicing by unlocking waste container. Operates with less than 5 lbs. of force.

#### Installation

Verify all rough-in dimensions prior to installation. Recessed unit requires rough wall opening 15¾"W x 54½"H x 4"D (Semi-recessed unit only 2" deep). Secure to framing with mounting screws (not included) at holes provided. Shim at screw points as required. Surface mounted units must have holes drilled by installer.

Orders composed of products indicated as **Bradex** will be available to ship in three days after receipt of order at the factory. There is no pricing penalty for this service from Bradley.

Page 1 of 2 12/19/2012
This information is subject to change without notice.
Bradley\_CombiDispenser\_2A05



## **Guide Specification**

Folded paper towel dispenser and [12 gal. /1.6 cu. ft.] [18 gal. /2.5 cu. ft.] capacity waste receptacle in [recessed] [semi-recessed] [surface-mounted] wall cabinet. Towel dispenser door and waste receptacle faces formed with contemporary contours, radii, and finish matching related accessories in manufacturer's designer series. Towel dispenser capacity 800 multi-fold or 600 C-fold paper towels, accessed with hinged service door with keyed tumbler lock. Dispenses using less than 5 lbs. of force. Waste receptacle removable from cabinet with keyed tumbler lock. Universal keying. Formed from stainless steel sheet with satin finish on exposed surfaces, fully welded, with seamless corners and burr-free edges: cabinet and flange 0.030-inch/22-ga. thick; door and waste receptacle 0.036-inch/20-ga. thick.

Overall dimensions: 17%"W x 56"H x 81%6"D.

MasterFormat Title: Commercial Toilet Accessories

MasterFormat Number: 10 28 13.13
OmniClass Title: Toilet and Bath Specialties

OmniClass Code: 23.31.25.00

#### **Optional:**

	Suffix	
	Large Capacity Waste Container: 18 gal.	-36
	12 Gallon Vinyl Liner Part #P11-044	
	18 Gallon Vinyl Liner Part #P11-041	

# **ADA** Compliant

Consult local and national accessibility codes for proper installation guidelines.

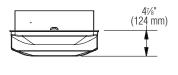
Conformity and compliance to local and national codes is the responsibility of the installer.

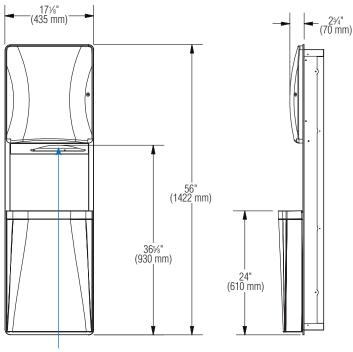
For information on Warranties, Maintenance and BAA/ARRA Compliance, visit our web site at: bradleycorp.com/products/accessories/.

© 2015 Bradley
P.O. Box 309, Menomonee Falls, WI 53052-0309
800 BRADLEY (800 272 3539) +1 262 251 6000
bradleycorp.com



### **Dimensions**





Recessed Model Shown (12 gal. Waste)



Dim. "A" Key Surface:	For Dim. "A"	Locate Top of Rough Wall Opening	Locate Bottom of Rough Wall Opening
Paper towel top	48" (1219mm)	66 <sup>1</sup> / <sub>2</sub> " (1689mm)	12" (305mm)
of opening to finished floor	45" (1143mm)	63 <sup>1</sup> / <sub>2</sub> " (1613mm)	9" (229mm)
	42" (1067mm)	60 <sup>1</sup> / <sub>2</sub> " (1537mm)	6" (152mm)
	40" (1016mm)	58 <sup>1</sup> / <sub>2</sub> " (1486mm)	4" (102mm)

Orders composed of products indicated as **Bradex**\* will be available to ship in three days after receipt of order at the factory. There is no pricing penalty for this service from Bradley.

Page 2 of 2 12/19/2012 This information is subject to change without notice. Bradley\_CombiDispenser\_2A05