
Folger Adam 310-6-X **Electric Strike**

Works with concealed vertical rod exit devices



The 310-6-X vertical mounted series is designed for heavy duty applications on single or double doors.

The all stainless steel construction of this device makes it ideal for high abuse applications. This line of electric strikes will accommodate rim exit devices with a swinging Pullman style latchbolt.

Features

Standard Features

- Tamper resistant, heavy duty construction
- Constructed entirely of stainless steel for strength and corrosion resistance
- Static strength 1,500 lbs
- Dynamic strength 70 ft-lbs
- Endurance 1 million cycles
- Adjustable keeper allows for door and frame misalignment
- Non-handed
- Fail secure (standard)
- Plug-in connector
- SecuriCare five-year, no-fault, no questions asked warranty (Addition of SMART Pac® III extends the warranty to 10 years)

Optional Features

- Fail Safe
- LCBMA Latchbolt & Locking Cam Monitor with Auxiliary Switch

Accessories

- 2001-1 Wire-in bridge rectifier
- 2001M Plug-in bridge rectifier
- 2004M ElectroLynx® adapter
- 2005M3 SMART Pac® III
- 2006M Plug-in buzzer

Specifications

Certifications

- UL 1034, burglary-resistant listed
- UL 294 listed
- ANSI/BHMA A156.31, Grade 1
- RoHS compliant

Electrical (Continuous Duty)

510 mA at 12 VDC/250 mA at 24 VDC

310-6-1

For both leaves of a pair of doors when spacing of the vertical rods is between 4" [101.6mm] and 4-3/4" [120.65mm] PK keeper standard

310-6-2

For both leaves of a pair of doors when spacing of the vertical rods is between 4-5/8" [117.475mm] and 5-3/8" [136.525mm]

PK keeper standard

310-6-3

For both leaves of a pair of doors when spacing of the vertical rods is between 5-1/4" [133.35mm] and 6" [152.4mm]

PK keeper standard

310-6-8

For only the active leaf of a pair PK keeper standard

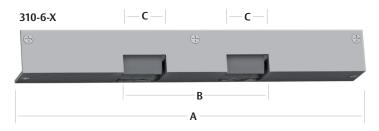
310-6-30

For both leaves of a pair of doors when spacing of the vertical rods is between 2-5/8" [66.7mm] and 3-3/8" [85.7mm] PK keeper standard





Dimensions




NOTE: Double-door models are available with four different center-to-center dimensions between latchbolt keepers. Keepers are wide enough to compensate for vertical-rod exit bolts, which may be as much as 3/8" (10mm) off center-to-center dimension, either way.

NOTE: When using an electric strike in conjunction with a vertical-rod exit device:

- 1. The bottom rod of the exit device must be removed or made inoperative.
- 2. The latchbolt of the exit device must be the Pullman or beveled type.
- 3. The latchbolt must be free-latching and remain projected while the door is open. Mechanisms that hold the latchbolt retracted while the door is open, and automatically release it when the door is closed, must be removed or made inoperative.

NOTE: The electric strike will not operate with a deadbolt style vertical rod.



	Α	В	C	D	E
310-6-1	14-1/2"	4-3/8"	1-13/16"	1-3/4"	1-3/4"
	[368.3mm]	[111.125mm]	[46mm]	[44.45mm]	[44.45mm]
310-6-2	15-1/8"	5"	1-13/16"	1-3/4"	1-3/4"
	[384.2mm]	[127mm]	[46mm]	[44.45mm]	[44.45mm]
310-6-3	15-3/4"	5-5/8"	1-13/16"	1-3/4"	1-3/4"
	[400.05mm]	[142.8mm]	[46mm]	[44.45mm]	[44.45mm]
310-6-30	13-1/8"	3"	1-13/16"	1-3/4"	1-3/4"
	[333.4mm]	[76.2mm]	[46mm]	[44.45mm]	[44.45mm]
310-6-8	10-7/8" [276.3mm]		1-13/16" [46.mm]	1-3/4" [44.45mm]	1-3/4" [44.45mm]

How to Order

SERIES	FAIL SECURE / SAFE	VOLTAGE	FINISH	OPTION (S)	
310-6-X	F	-24D	– 612	-LCBMA	
COMPLETE PACS	(blank) Fail Secure	12D 12 Volt	612 Satin Bronze	(blank) No Monitor	
1 For use with vertical rod spacing between 4" and 4-3/4"	(standard) F Fail Safe	24D 24 Volt	629 Bright Stainless Steel	LCBMA Latchbolt & locking cam monitor with	
2 For use with vertical rod spacing between 4-5/8" and 5-3/8"				auxiliary switch	
3 For use with vertical rod spacing between 5-1/4" and 6"					
30 For use with vertical rod spacing between 2-5/8"and 3-3/8					

PREFIX	SERIES	FINISH
F	310-6-X	– 612
FACEPLATE ONLY		612 Satin Bronze
FP Faceplate	1 For use with vertical rod spacing between 4" and 4-3/4"	629 Bright Stainless Steel
	2 For use with vertical rod spacing between 4-5/8" and 5-3/8"	
	3 For use with vertical rod spacing between 5-1/4" and 6"	
	30 For use with vertical rod spacing between 2-5/8" and 3-3/8	

NOTE: Electric strike compatibility is determined at time of electric strike product release. ASSA ABLOY is not responsible for incompatibility of products that have changed in design or craftsmanship by their respective manufacturers. When compatibility is a concern, contact Customer Support for application assistance.